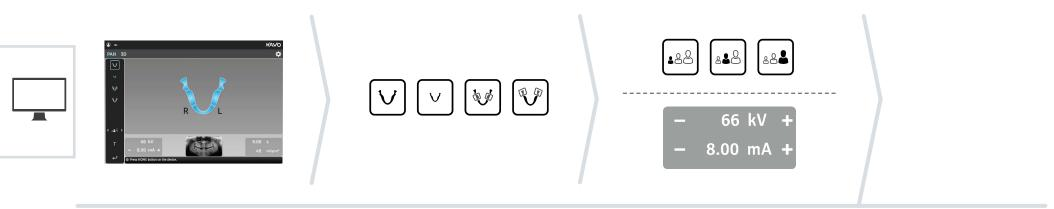
orthopantomograph™ OP 3D

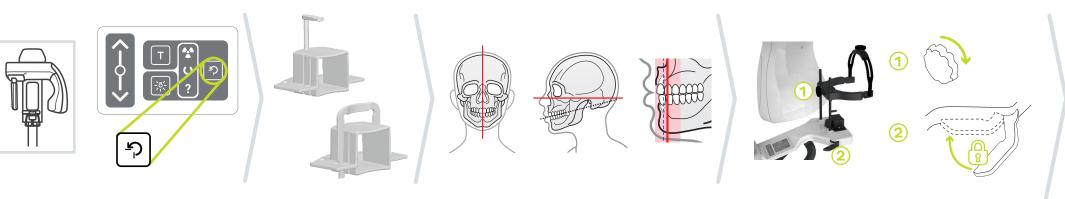
QUICK GUIDE Panoramic and 3D Imaging

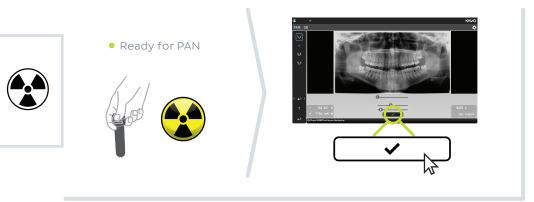




PAN Imaging Overview







3D Imaging Overview





ORTHOPANTOMOGRAPH™ OP 3D

KaVo is committed providing the foundation for our customers do more of what is important to them. Through product innovation, world-class service and exceptional support, KaVo bringing the best dental technology from Gendex, Instrumentarium Dental, NOMAD, and SOREDEX, together as one. The known KaVo quality is now available in an impressive product portfolio. We are proud to offer handpieces, treatment units and world-class imaging systems and more.

Everyday, we are empowering clinicians to do more of what matters.

NOTICE!: This Quick Guide shall only be used in combination to the ORTHOPANTOMOGRAPH[™] OP 3D User and Installation manual. Always familiarize yourself with the manual to ensure the safe use of the device.

KaVo Kerr Group Finland reserves the right to make changes to specifications and features shown herein, or to discontinue the product described at any time without notice or obligation. Contact your local authorized representative for the most current information. CE marked according to Medical Device Directive (NB 0537). Electrical safety according to IEC 60601-1. Operations comply with ISO 13485:2003, ISO 9001:2008, and ISO 14001:2004.

ORTHOPANTOMOGRAPH™ / OP™ / SMARTVIEW™ / CLINIVIEW™/ Low Dose Technology™ / ORTHOfocus™ are either registered trademarks or trademarks of KaVo Kerr Group Finland in the United States and/or other countries. KaVo™ is either registered trademark or trademark of Kaltenbach & Voigt GmbH in the United States and/or other coutries. All other trademarks are property of their respective owners.



0.805.4956



216017-4 English

Palodex Group OY | Nahkelantie 160 | FI-04300 Tuusula | Finland | www.kavokerrgroup.com KaVo | 11729 Fruehauf Dr | Charlotte NC 28273 | USA | www.kavo.com KaVo Dental GmbH | Bismarckring 39 | 88400 Biberach | Deutschland | www.kavo.com