#whsterilization (f) (a) (in) ▶ video.wh.com Now at your dealer or **wh.com** 





# Incredible inside & outside





# Incredible **inside**

The Lisa sterilizers from inside: isn't it wonderful? So many elements, so much incredible technology and so many parts, completely integrated, in the right place and ready to serve and fulfil the daily requirements of a high end B type sterilizer! Clearly this X-ray shows that everything works fine. However, we are very sure you will find something special in it. Call it new safety. New ergonomics. Revolutionary evolution.

Or let us make a suggestion: Call it Lisa, which equals full peace of mind in terms of infection prevention.

#### EliSense Incredible usability

Cycle status information, temperature information and all information to optimize both workflow and output at a glance.

# Eco Dry + Incredible performance

Eco Dry + technology adapts the drying time to the mass of the load. This reduces the cycle time, increases the life span of your instruments and optimizes the energy consumption.



#### EliTrace Incredible traceability

With EliTrace you will not only know exactly which cycles have been carried out at what time and date, but also which instruments were sterilized within this cycle.

# Incredible **outside**

The Lisa sterilizers from outside: smooth surfaces, a fresh, ergonomic design – and an incredibly crystal clear colour display. Just a display – you might think. Well, in fact, you don't have to think anymore. Because the menu structure and the artificial intelligence behind it turns high end B type sterilizing into one of the most simple, comfortable and safest systems in the world. For full infection control within your daily work.



#### X-ray image by Nick Veasey for W&H. Find out more about

Find out more about the incredible X-ray-work by artist Nick Veasey at nickveasey.com

# Incredible useability thanks to EliSense

Status Sense, Temperature Sense, Smart Sense: three incredible features, combined into EliSense for optimum workflow and output.

#### EliSense Smart Sense tells you

- When to replace Multidem.
- How to optimize drying.
- When it is possible to perform the vacuum test based on the temperature of the chamber.
- > When the next tests depending on local legal requirements are needed.





#### **EliSense Status Sense**

All the information you need at a glance:

#### Cycle in progress

The green lights flash.

#### Cycle finished

The green lights are static.

#### Cycle Stop

Occurs every time you manually stop during the cycle. The red lights flash.

#### Cycle Stop finished

The cycle error or manual stop has finished. The lights are static.

#### Chamber temperature cold

The load can be handled. The blue lights are static.



#### **EliSense Temperature Sense**

Safer work. EliSense doesn't only care for the well-being of the sterilizing process but also of yours: by warning you if you have already opened the door, but the load is still too hot to be touched without gloves or a tray holder.



lisa

# Incredible usability thanks to interface

The Lisa crystal clear colour touchscreen not only offers EliSense. It offers the entry to an intelligent menu structure with a wide range of options to make your daily work easier, faster, and more efficient.

#### Simple cycle selection

As soon as the Lisa is switched on, the home screen immediately displays the cycle selection.

#### **Risk-free cycle selection**

The custom cycle selection feature allows you to select which cycles are displayed on the home screen.

#### User guidance

Instruction is available with the help button in order to assist you during navigation.

#### **Guided maintenance**

A set of 3-D animations shows you the main maintenance operations step by step. Makes operation easy and straightforward.



The Lisa touch screen with intuitive menus offers a wide range of options to meet all your needs.

#### **Intuitive navigation**

Four logical groups of activities are displayed for swift and efficient navigation.



# Incredible usability thanks to ergonomics

The revised design is setting optimized hygiene and ergonomic standards in modern dentistry.



#### **Easy filling**

A high capacity integrated funnel prevents water splashes during the water filling process.

#### Simple cleaning

Thanks to a smooth surface design with minimized gaps.

#### **High convenience**

An automatic water filling valve allows you to connect a demineralization system. Manual filling and draining are no longer required.

#### Fits everywhere

With the modular front feet, Lisa can be installed on the narrowest benches.

#### **Practical design**


Lisa can be built into a cabinet thanks to the optimized internal air circulation.

#### **Effortless tank access**

The tank cover can be easily removed without tools to clean the tanks.







## Incredible traceability

### thanks to EliTrace


Lisa sterilizers have always offered comprehensive traceability systems.
With the Lisa sterilizers we also offer a high level of traceability: EliTrace. So in the future, you will not only know exactly which cycles have been carried out at what time and date, but also which instruments were sterilized within this cycle.



So as well as meeting possible upcoming legal requirements, this also gives you the opportunity to demonstrate to your patients the high hygiene standards of your practice. Besides this, there are some things which are too good to be changed: like the automatic documented sterilization protocol or the W&H Steri App, for Real Time Remote Monitoring.



The high capacity USB drive automatically records the cycle reports for the entire life of Lisa.





Full traceability

or computers:

with EliTrace.

without extra software

#### Step 1\_Collecting data

The first step for full traceability is creating a database of all instruments and kits. This can be done directly by touching the screen – via the W&H Steri App or PC.

All types of instruments and kits are pre-installed. But there is also the possibility to create individual ones.



#### Step 2\_Load identification

There are three ways for load identification.

The first way: you print one label per instrument or kit, storing them in a folder so as to have them ready at any time. During loading, you scan and then print the final label to be added to the pouch.

The second way: you preprint a certain amount of related barcode labels and put them into an organizer. When it comes to sterilizing, you simply attach the related barcode label to the pouch and scan it. Now the EliTrace system knows which instruments or kits are in the pouch.

The third way: directs you to the display, where you choose the related product or kit. Then the related barcode label is printed automatically.



#### Step 3\_Retrieval

After storing the sterilized instruments in their pouches, a simple scan of the barcode labels when at the dentist's chair shows you and your patient when the instruments or kits have been successfully sterilized.





## Incredible traceability

# thanks to extended documentation

Lisa offers the possibility to trace back to the single instrument without any paper handling, dedicated computer or software. Find out why:





#### **Customized to your needs**

Lisa's traceability menu offers a wide range of options to customize your own traceability system to your exact needs.

#### **User identification**

Allows you to digitally record the user who loaded and unloaded the sterilizer. Users are identified by a 6-digit PIN.

#### High capacity data logger

The high capacity USB drive automatically records the cycle reports for the entire life of Lisa.

#### Load release confirmation

This option digitally records the end user name and their confirmation of the successful sterilization and/or test cycle.

#### **Easy and practical**

Lisa enables you to select the number of labels to be printed by EliSafe either automatically or manually.

#### **Convenient and economical**

The Ethernet connection allows 4 Lisa sterilizers to share one EliSafe label printer.

The W&H Steri App offers full optimization of traceability in your practice. This means greater security of the link between the sterilization cycle and the patient file.

## via Mobile App

Create the database for EliTrace via the W&H Steri App.

#### **Real Time Remote Monitoring**

Monitor up to 4 sterilizers with your smartphone or tablet in real time from any place within your practice.

#### **Additional backup**

The cycle report is also saved in your smartphone or tablet. This guarantees you an extra backup and enables you to check any cycle report at any time.

#### Barcode scanner onboard

W&H Steri App is able to retrieve cycle reports from a barcode label printed by EliSafe. The barcode can be read with the smartphone camera.

#### **User management**

You are able to create and delete users and link pictures to them. The user list will be automatically updated on the sterilizer.

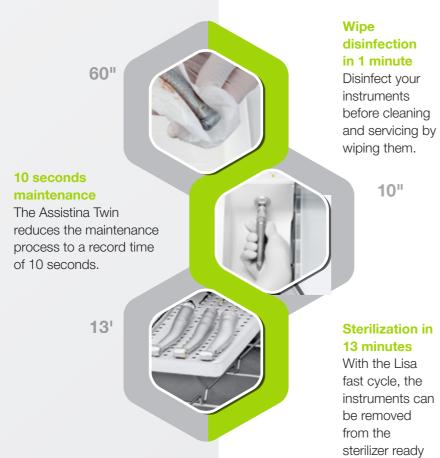
**W&H Steri App** Lisa sterilizers on your mobile phone

# Incredible performance

## thanks to Eco Dry +

The advanced patented Eco Dry + technology adapts the drying time to the mass of the load. This reduces the cycle time, increases the life span of your instruments and optimizes the energy consumption.

# Reprocessing in less than 15 minutes!





#### Time saving

Type B cycles process and perfectly dry 2 KG OF LOAD IN LESS THAN 30 MINUTES.

#### **Extends service life**

Automatic adjustment of the drying time depending on the load reduces the heat exposure time. This extends the service life of your instruments.

#### **Energy saving**

The optimization of the drying time means reduced energy consumption. Making Lisa the "green solution".



for use after

# **Technical** data





Sterilization cycle:		B-Universal 134		B-Prion 134		B-Universal 121	Fast cycle
Temperature:		134°C		134°C		121°C	134°C
Holding time (minutes):		4'		18' 30"		20' 30"	3' 30"
Total cycle duration (minutes) including complete drying:		<b>⊘</b> eco dry+	Typical load	<b>⊘</b> eco dry+	Typical load	<b>∅</b> eco dry+	
	Lisa 17	Automatic from 21' to 41'	28'	Automatic from 36' to 57'	43'	40' to 67'	13' to 20'
	Lisa 22	Automatic from 21' to 45'	28'	Automatic from 36' to 61'	43'	40' to 72'	13' to 21'
Lisa 17 loads: Lisa 22 loads:		max. 4.5 kg/typical 2 kg/max. porous 1.5 kg max. 6 kg/typical 2 kg/max. porous 2 kg				max. unwrapped 2 kg max. unwrapped 2 kg	
Lisa 17/22 containers load:			max. 9 kg				
Test cycles:		Helix/Bowie and Dick/Vacuum					
Items supplied with reversible rack, 5 aluminium trays, drain tube, tray holder, 8 GB USB drive, door opening tool, factory test							

#### C€.... C€...

Trade name: Type:	Lisa VA131-17	Lisa VA131-22			
Chamber size:	17 I	22			
Power supply:	200-240 V AC; 50/60 Hz; 10 A				
Power consumption:	2.0–2.4 kW				
Overall dimension (w $\times$ h $\times$ d):	465 × 452 × 634 mm				
Weight (empty):	46 kg	47.5 kg			
Main/used water tanks:	4.8/4.8				
Working range:	7 to 15 cycles				
Usable space in chamber (w $\times$ h $\times$ d) <sup>(1)</sup> :	195 × 195 × 312 mm	195 × 195 × 400 mm			
Connection types:	5 USB ports, 1 Ethernet port, integrated automatic water filling connection				

(1) Usable space is referred to standard rack configuration.

Lisa sterilizers were designed, certified and validated with the most stringent directives and standards:							
N°2017/745 Medical Device Regulation	IEC 61326-1 Electromagnetic compatibility	IEC 61770 Electric appliances connected to the water mains					
2012/19/EU Waste Electrical and Electronic Equipment	IEC 61010-1 Safety requirements	EN 13060 Small steam sterilizers					
2014/68/EU Pressure Equipment Directive	IEC 61010-2-040 Specific requirements for steam sterilizer	The sterilizer can be validated according to EN ISO 17665-1					

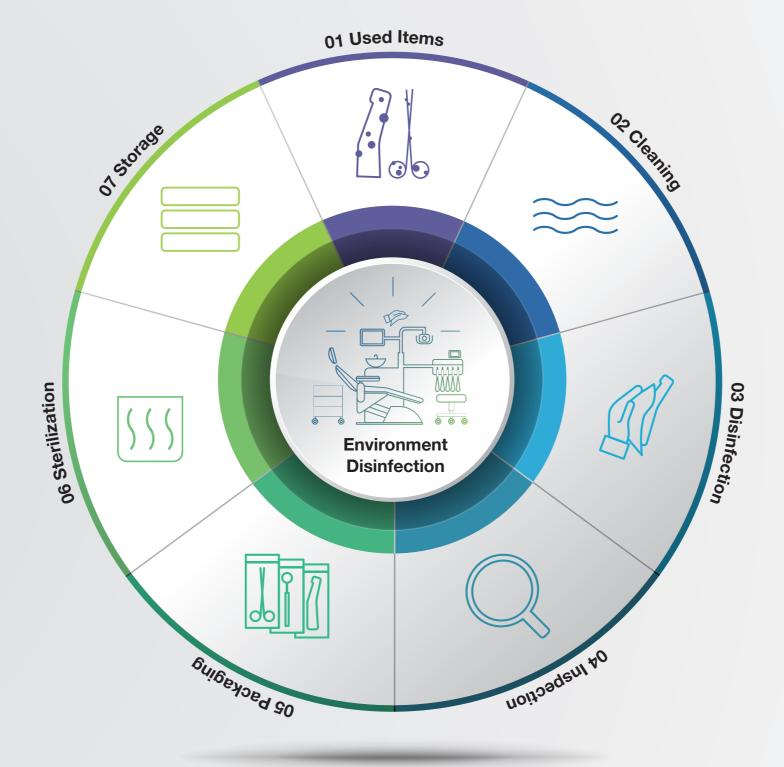
## W&H AIMS

## **Safety first!**

Advanced Infection Prevention Management Solutions

Hygiene is extremely important in the dental practice. W&H AIMS is here to help: with a wide product portfolio, fundamental knowledge and all relevant information at a glance.

For your safety and the safety of your patients. **aims.wh.com** 



















Decontamination

Cleaning

Disinfection

Inspection & Maintenance

Packaging

Sterilization

Traceability & Storage

## It is all about

## your demands

For years W&H has been known as pioneer in terms of sterilization. Our biggest aim is to develop innovative, reliable and fast sterilizers, that fit perfectly into the individual practice environment and workflow. With our range of sterilizers we are able to offer the perfect sterilizer for each demand.

Find out more about our sterilizer family: now at your local dental dealer or at **wh.com** 



#### Manufacturer:

wh.com

#### W&H Sterilization Srl.

Via Bolgara, 2 24060 Brusaporto (BG), **Italy** t +39 035-66 63 000 f +39 035-50 96 988 office.sterilization@wh.com