3D ADDITIVE
MANUFACTURING
MACHINE



ENA VISION ermaksan.com.tr



# SHIFT TO FUTURE PRODUCTION



METAL ADDITIVE
MANUFACTURING MACHINE



# Achieve Your Big Ideas On Small Platform Size...

Thanks to its compact and robust structure, we highly recommend ENAVISION 120 model for stepping in additive manufacturing world. ENAVISON 120 offers fast, reliable, investor-friendly and high quality solutions with profitable investment. This model combines effective functionality excellent ergonomics and ease of commissioning. The system is particularly well suited for applications in dental and medical sectors, research institutes and some others.

ENAVISION 120 allows you fast and precise production with servo motor technology, helps you to increase the productivty and the efficiency of your manufacturing processes.

It provides to customers the freedom to optimize machine parameters according to parts geometry and production requirements. Users may control all process parameters for each material types.

High-Precision

Rapid Prototyping

Cost-Efficiency

Customized Design

Functional Production

· Lighter Parts





### **EASE OF INSTALLATION**

ENAVISION 120 is very user friendly, training and commisioning operations are easy to accomplish and requires only very short durations.

### **REMOTE SUPPORT**

ENAVISION 120 is compliant with INDUSTRY 4.0. You can reach your machines from anywhere and can monitor you operations.





### **COMPACT DESIGN**

The machine has a compact design with a size of 1200x900x1980 (mm: LxWxH) This makes it perfect for areas where space is limited.

### **SMALL BATCH**

Lower cost per parts for small batches with low gas and energy consumptions.

### **SHORT PAY BACK PERIOD**

It will make you more competitive with low investment and operating cost. Due to the low initial investment, it is affordably many companies.

### **EASE OF USE**

ENAVISION 120 has an intuitive man-machine interface that enables you to operate it nearly from the fist start.

METAL ADDITIVE
MANUFACTURING MACHINE



# **ENAVISION 250 For Impossible Products to Manufacture...**

Ermaksan is offering ENAVISON 250 to meet complex challenges in industrial Additive Manufacturing. With its open architecture, it enables to use different powder types in various industries.

Ermaksan offers powder bed fusion selective laser melting technology for metal additive manufacturing. In this technology, ENAVISION begins by setting an even layer of the desired metal powder on the build platform and a high-powered laser fully melts the metal in the exact areas dictated by the model. The next layer is set and ENAVISION continues to melt and fuse each layer until the print is completed.

The parts being manufactured by laser melting can be manufactured as to have the density over 99% and good mechanical specifications in the standard parts. The manufactured parts can be compared with the conventional production technologies. There are standard metals that continuously expand. The parts can be processed as any welding part. This process meets the customer requirement in various applications.

Freedom in design


Quick and precise production

Optimization in product

Low production cost

User-friendly interface

Environmentally friendly





### FREEDOM IN DESIGN

The unique and unlimited designs that go beyond the dreams, are manufacturable with this machine.

### QUICK AND PRECISE PRODUCTION

By manufacturing more than one part at the same time with the required precision, save both time and labour. The systems formed by more than one component now can be manufactured as a single part.





### **OPTIMIZATION IN PRODUCT**

Geometry and weight optimization can be obtained without modifying the mechanical specifications of the products.

### **USER-FRIENDLY INTERFACE**


Thanks to the easy-to-use interface, the user can operate the machine correctly and keep the process under control.

### **LOW PRODUCTION COST**

Lower unit costs can be obtained by manufacturing several parts within the same procution cycle.

### **ENVIRONMENTALLY FRIENDLY**

A real environmentally friendly product with low energy consumption and minimum waste of powder.



# STANDARD / OPTIONAL SYSTEMS SPECIFICATIONS

### **CHILLER UNIT**

2 separate outputs for laser power unit and optical system

N.S.A. Total cooling capacity
Pump speed
Pump power
Tank capacity
Connection
Maximum noise level
5.5 kW
5-50 1/min
750 W
30 It
69 dBA

• Dimensions : 760 x 760 x 1335 mm

(29.9 x 29.9 x 52.5 inch)

• Total power consumption : 4450 W / 11.7 A



■Chiller unit (S)

### **FILTRATION UNIT**

Designed for ENAVISION to achieve required build chamber conditions due to the desired O2 and humidity level.

- Embedded System
- Automatic filter congestion detection system
- Stainless steel piping
- Jet-pulse filter cleaning system
- Anti-static filter unit
- PTFE membrane, 0.5 micron filter unit

### **RECOATING SYSTEM**

It is the system carrying the metal powders within the dust feeding chamber to the production chamber at any layer thickness. Since it can be adjusted sensitively, our production will be moderately sensitive, too. You can also optimize your production speed with its adjustable speed.



■Powder laying system with liquid chamber (0)



### PREPARATION MODE

If a work file is started in the machine and the inside of the machine is conditioned, then the preparation mode becomes active.



### MANUFACTURING MODE

If a work file is loaded in the machine and a scanning work is performed, then the production mode becomes active.



### STANDBY MODE

If the machine is ready for operation and no work has been initiated, then standby mode becomes active.



### WARNING MODE

When the emergency stop button of the machine is pressed or when the operator should be warned, the warning mode becomes active.





### **POWDER RECOVERY SYSTEM**

Powder recovery system ensures to reuse of metal powders after production. Powders transported from powder collector and build platform from with hand-controlled hose towards to powder collector unit of the recovery system. Embedded sieve station screens the over size powders and collect in non-used powder collector. Screened powders collected on the re-used collector and waits to transfer to the machine. With an additional function button sieved powders transferred into the machine in a safe manner.

### **INDUSTRIAL VACUUM CLEANER SYSTEM**

It is a vacuum system that vacuums the metal powder filled air to collect it in the liquid filled collection tank and it is obligatory system when working with reactive metal powders.

Body : Stainless steelMotor Power (kW) : 1.1 / 1.3 / 1.5Voltage (Volt) : 230

• Air flow rate (m<sup>3</sup>/h) : 135 / 145 (2288,4 / 2457,9 inch<sup>3</sup>/s)

: 60

Height : 755 (29,7 inch)
Width : 480 (18,9 inch)
Lenght : 705 (27,7 inch)

Contanier capacity (lt) : 7Protection class : 65

Noise level (db(A))



■Manufacturing by Ruwac (0)

### **ANTI-STATIC EQUIPMENTS**

In Additive Manufacturing technology, the particle size of the powder varies according to the method for the production of parts ranging from 15 to 200 um. Powder Particle sizes at micron levels may enable the mixing of powder into the air. The use of protective equipment is mandatory to avoid exposure to airborne powder and allows the operator to produce longer times.



■Anti-Static carpet (O)



■Operator headed protection system (O)



■ Anti-Static gloves (O)



■ Anti-Static uniform (O)

<sup>\*</sup> ALL PRODUCTS IN THE CATALOGUE HAVE GIVEN AS SAMPLE AND CAN BE CHANGE WITHOUT A NOTICE



AREAS OF USE

### **UNIVERSITIES / RESEARCH INSTITUTES**

Different companies give their projects to the universities / research institutes so they have a direct experience of working with the industry. Most of the world's research is done in universities / research institutes and most of them are now focusing on future technologies to get ahead of each other. Additive manufacturing is a production innovation that will be continued to revolutionize factories, mass production, inventory management and demand forecasting.



### **DENTAL**

With the additive manufacturing method, the production of final dental products and processing the dental parts having high quality are possible. By means of this method, customized bridgeworks, removable partial prosthesis and implants can be manufactured and used in en effective manner









### MOULDING

In the moulds manufactured by Additive Manufacturing method, direct integration can be provided in the mould attachments and cooling channels. Optimized heat distribution and shorter cycling periods in injection moulding processes provide improved efficiency and plastic product quality. Decreases the thermal tensile in the mould and extends the service lifetime.



Offers wide scoped solutions for the part manufacturing industries with layered manufacturing. The metal parts can be manufactured without requiring conventional processing methods and having no limit in the geometry. The first area of use of the metal layered manufacturing was the top level technology industries such as space and aviation practices. As the technology developed within the time, its use became wider and effective in the medical, automotive and casting sectors.



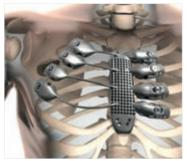


Flexibility offered by 3D additive manufacturing technology in design enables the improvement of the mechanical specifications of the parts manufactured with this technology and the quick production of the required part demands.

### **MEDICAL**

As different than the conventional manufacturing methods, the additive manufacturing allows maximum design flexibility by making the implementation of innovative functions possible. In this sector, with CoCrMo and Ti6Al4V metal powder, biocompatible and light materials can be manufactured and so it is possible to realize the production of tooth impression and body-compatible prosthesis parts.









### **AUTOMOTIVE**

A new approach is offered with innovative additive manufacturing ENA to overcome the current challenges faced by the automotive industry. The production of high-strength automotive parts and automotive mould parts with appropriate material and design to be selected being relieved in the automotive industry,

### **AVIATION**

Since part manufacturing by using additive manufacturing does not cause any installation and tool cost, it is primarily preferred in the aviation sector. Relieved and resistant materials used provide fuel-saving in the aviation sector and also the required mechanical specifications are offered.






<sup>\*</sup> The shown products are sample products selected for the areas of use.

# POWDER TYPES

POWDER SAMPLES FOR ADDITIVE MANUFACTURING




Ermaksan recommends the utilization of its own metal powder series that have been researched and tested in a comprehensive manner in order to obtain the performance suitable for the metal layered manufacturing systems.



### **Titanium**

Titanium (Ti) is a material that has a density approximately 56% less compared to the steel and a high level of tensile strength/density. Thanks to its high strength and perfect corrosion resistance, the titanium components are available in a wide application portfolio. Since it is a biocompatible product particularly in the space and aviation sectors, it has a wide usage area in the medical field too.

Ti6Al4V alloy is the most common titanium alloy in the world. Ermaksan realizes the powder production for Grade 5 and Grade 23 of these powders. Global Ti-6Al-4V titanium alloy powder offers high level of globality, low oxygen content, high density and controlled particle size.



### **Ti64 Powder Specifications**

	DENSITY		PARTICLE SIZE ALLICATION
Test	Density	Test Method	D10 20 µm (0,0007 inch
Visible Density	2,50 g/cm <sup>3</sup> (0,09 lbs/inch <sup>3</sup> )	ASTM B212	D50 33 µm (0,0012 inch)
Compressed Density	2,8 g/cm³ (0,1 lbs/inch³)	ASTM B527	D90 44 µm (0,0017 inch)
Tost		Time	Toot Mothad

AIPCOPILA				
Test	Time	Test Method		
Hall Flow Test	30s	ASTM B212		
Carney Flow Test	10s	ASTM B964		

### CoCr (Cobalt Chrome)

The parts manufactured with this powder are appropriate for the production of the surgical implants in terms of mechanical specifications and components. It is also used in the aviation applications since it is a stainless steel and temperature resistive material.


### AISİ10Mg (Aluminium)

The parts being manufactured with this powder have high strength and hardness and also resistant to staining in terms of components. They are ideal for space engineering and automotive, etc. fields with its low material density and good electrical conductivity.

### Inc 625 (Inconel 625)

The parts being manufactured with this powder are used in the places where high temperature resistance and corrosion resistance is required. Being commonly used in aviation and space industry, these powders are also used in the parts in contact with chemicals, tools and parts in maritime, nuclear reactor parts and rocket engine parts.






CoCr powder specifications

### PARTICLE SIZE ALLICATION


D10 18 μm (0,0007 inch) D50 26 μm (0,001 inch) D90 44 μm (0,0017 inch)



Inc 718 powder specifications

### PARTICLE SIZE ALLICATION


D10 17.91 μm (0,0007 inch)D50 29.91 μm (0,0011 inch)D90 45.95 μm (0,0018 inch)



AlSi10Mg powder specifications

### PARTICLE SIZE ALLICATION

D10 22 μm (0,0008 inch) D50 37 μm (0,0014 inch) D90 44 μm (0,0017 inch)




Maraging Steel powder specifications

### PARTICLE SIZE ALLICATION

D10 18,25µm (0,0007 inch) D50 30-38 µm (0,0011 - 0,0014 inch)


D90 42-50 μm (0,0016 - 0,0019 inch)



■Inc 625 powder specifications

### PARTICLE SIZE ALLICATION

D10 17 μm (0,0006 inch) D50 29 μm (0,0011 inch) D90 45 μm (0,0017 inch)



■S316L powder specifications

### PARTICLE SIZE ALLICATION

D10 19 μm (0,00074 inch) D50 30 μm (0,0011 inch) D90 46 μm (0,0018 inch)

### Inc 718 (Inconel 718)

The parts being manufactured with this powder are used in the places where high temperature resistance and corrosion resistance is required. Being commonly used in aviation and space industry, these powders are also used in the parts in contact with chemicals, tools and parts in maritime, nuclear reactor parts and rocket engine parts.

### Maraging Steel

The parts that are manufactured with maraging steel powder having high yield strength and fracture toughness are ideal for aviation and injection mould productions. They are used in the gear box sets in automotive sector and production of press casting moulds in casting sector.

### S316L (Stainless Steel)

The parts being manufactured with this dust are the steels that have high corrosion resistance and resistance against temperature and friction in terms of components. With these specifications, they are preferred in the production of sensitive parts in the automotive and aviation sectors.

- ■You can contact us on information for using different types of metal powders.
- ■The standard chemical composition values are provided for the manufactured powders.

PRODUCTION SOFTWARE

# PART PREPARATION SOFTWARE WORK FILE FORMATION

### **Magics**

- Besides time assumptions, volume and cost assumptions can be made, too.
- Production order can be sent to more than one printer at the same time.
- On a single production table, more than one different/same part can be scanned at the same time and different production parameters can be applied to each of them.
- There are more formats to be realized by loading part manually.
- Different sensitivities may be required in different regions on the part surfaces. One surface can be divided into different surfaces and different mesh structures can be obtained.
- Porous indoor structures can be formed with different geometry and adjustable parameters and so the part lightens and the rigidity is protected at a certain rate.

• The surface can be divided into different surfaces and different supporting surfaces can be formed and different supporting structures can be applied to

### **Import**

- By using "Magics", you can import various file formats together with the colour and format information and control your original data without losing them.
- You can import the following file formats with "Magics" RP:

o VRML (\*.wrl, \*.vrml, \*.x3dv), Rhino (\*.3dm), Sketchup (\*.skp), OBJ (\*.obj), 3DS (\*.3ds, \*.prj), PLY (\*.ply, \*.zcp), ZPR (\*.zpr), FBX (\*.fbx), COLLADA (\*.dae), X3D (.x3d), 3MF (\*.3mf), DXF (\*.dxf), STL (\*.stl)

### Repair

- High-quality 3D design is required for a better result. Materialise Magics has the best tools developed for this purpose.
- The frequent problems can be solved by pressing a single button "Autofix".
- The Repair Wizard helps the solution of faced complex problems step by step.
- All control can be managed with hand tools.
- Model architectures can be repaired and thickness can be added with "ShrinkWrap" function. (all problems can be solved by wrapping the original model with a thin layer and compressing it.)



Part Drawing

Scaling

• Slicing

• Scanning and Ordering

**TRAINING** 

**MAINTENANCE** 

INSTALLATION

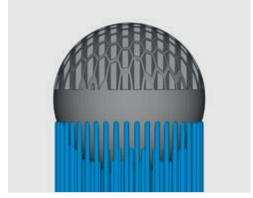
BASIC TRAINING ADVANCED LEVEL TRAINING

PROCESS PARAMETER DEVELOPMENT TRAINING



# SUPPORT FORMATION MODULE FOR METAL 3D PRINTERS (SG+)

- You can avoid deformation with heat allocation
- You can optimize the part orientation
- You can improve the usage of dust
- You can minimize the risk of the errors that may occur during production

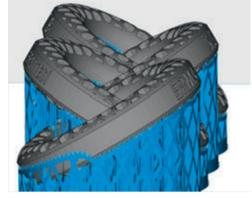


■Support formation module (S)

### **ERMAKSAN BUILD PROCESSOR 1.1**

To communicate your file to the ENAVISION 3D Metal Printer, you need a specialized software. The ERMAKSAN Build Processor is considered the standard software for communicating with and monitoring the machine.

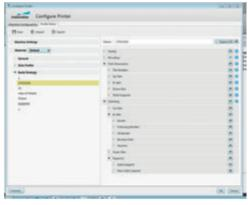
- Fully control your parameters through the flexible, extended R&D parameter structure
- Quickly handle very complex parts and platforms
- Control slicing and hatching with highly performant algorithms, connected to an advanced slice viewer
- Can pre-define build strategies



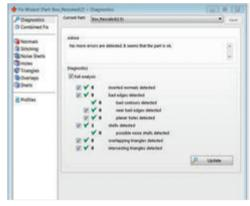
■ Multi-part support formation module (S)

### **Data Processing**

- Processing compensation
- Delamination and layer based data
- Layer processing
- Supports as integrated



■ Parameter determination page (ERMAKSAN P.P.)



■ Repair wizard screen (ERMAKSAN P.P.)

INDUSTRY 4.0



With its innovative approach and experience of more than half century, ERMAKSAN facilitates the industrial life with its 3D ADDITIVE MANUFACTURING technology, besides the engineering and software studies on INDUSTRY 4.0., in order to develop and perfect the intelligent manufacturing processes.



With ENA VISION 3D ADDITIVE MANUFACTURING technology, one of the technological elements of Industry 4.0, you can conveniently realize the production of your physical parts with complex geometry.



Being the manufacturing technology of the future, ENA VISION 3D ADDITIVE MANUFACTURING provides a design revolution and also an industrial revolution in various industrial sectors such as aviation-space, energy, automotive, medicine, tools and consumer products.

# ACTIVE MACHINE CONTROL SCREEN

Enables the tracking of the error, alarm, efficiency, etc. data of all machines operating in the field on a single screen. So we contribute in the realization of production targets by our customers.



# # International Part | 
### TECHNICAL DATA TRACKING SCREEN

Enables you to track of the type of the material in the machine, thickness, used nozzle, used gas, pressure, etc. technical data. So you can display the technical data of your machine remotely and prevent the possible errors.

# MACHINE EFFICIENCY • CONTROL SCREEN

Enables the tracking of the performance of the machines, quality and availability data rates in a graphic form. So sustainability and efficiency is provided in the production.



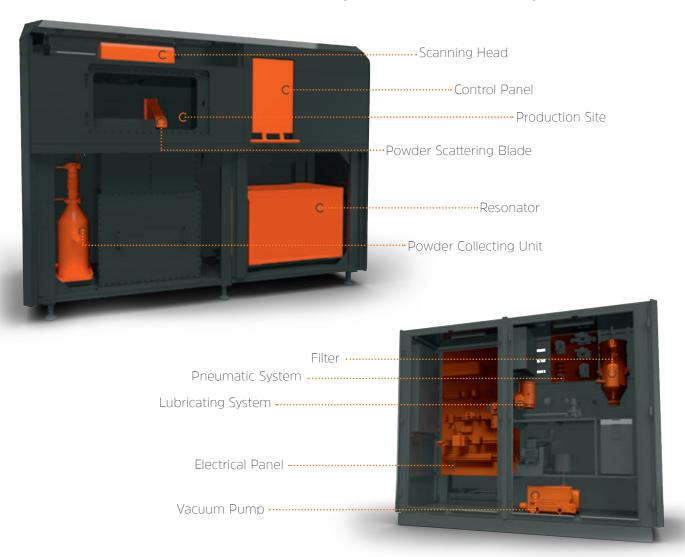
Think 3D

# TWIN LASER SYSTEM



TWIN LASER SYSTEM

With ERMAKSAN's Modular Dual Laser technology, you can increase your productivity up to 90% at any time. You can have a faster production capacity up to two times in the first machine investment or in the second investment that you'll make thanks to modular system.





ERMAKSAN has worked on improvements regarding repeatability and efficiency of the machine having the ENAVISION Dual Laser Technology which developed. This machine having a Dual Laser system increases the productivity of laser systems and speeds up the production of parts, thus increasing the production rate and productivity.



### **HIGH SPEED**

Speed up your production with Dual Laser Technology

### **HIGH PERFORMANCE**

During Production, Dual Laser technology increases your performance up to two times.

### **DIFFERENT LASER POWER FLEXIBILITY**


Two laser technologies with different powers provides flexibility in your productions.

# WITH MINIMUM INVESTMENT, HAVE A SECOND MACHINE

Instead of production with two machines, a machine investment having a Dual Laser Technology completes your production without the need for a 2nd machine.

# SPACE EFFICIENCY FOR CAPACITY AND PRODUCTIVITY INCREASE

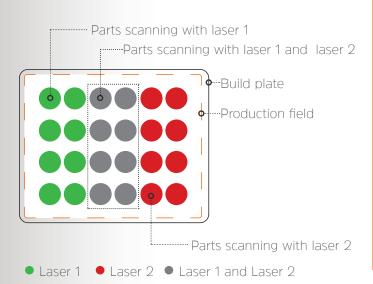
With Increase in production field thanks to Dual Laser Technology production of parts is increased by 45%.

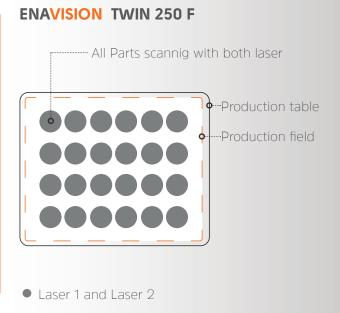




• Dual laser production technology

### **ENAVISION TWIN 250 P**





Extremely efficient Dual Laser Technology can be used for producing parts without any deficiency in density of parts as well as a number of parts in a single parcel.



WITH ERMAKSAN ASSURANCE

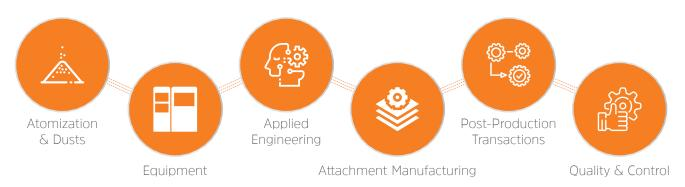




Inconel atomizer tower systems, Titanium (Ti6Al4VGr5) and Nickel-based super allow (Inc718 ve Inc625) powders are produced

The characterization test transactions of Titanium (Ti6Al4VGr5) and Nickel based super alloy (Inc718 and Inc625) produced in Gas Atomizer Towers are carried out at these laboratories.

### **ERMAKSAN AT INDUSTRIAL ADDITIVE MANUFACTURING**



- ✓ You have Ermaksan assurance at all the stages from manufacturing of metal dust and attachment manufacturing machines to qualification of the materials manufactured.
- ✓ Titanium (Ti6Al4VGr5) dust production system having a production capacity of 50 tons,
- ✓ Partnerships with global firms and universities,
- ✓ Partnerships with global dust companies,
- ✓ Dust quality confirmed with dust characterization laboratory,
- ✓ Nickel Alloy (Ti6Al4VGr5) dust production system having a production capacity of 10 tons.



# EON LASER RESONATOR

Single mode EON LASER fiber laser technology developed for SLM\*-SLS\* technology is provided to the customers with high efficiency.

### **ROBUST DYNAMIC CONTROL**

- Advanced technology laser control and laser driver
- Input / output units designed at industrial standards
- Flexible design control on G/C
- Control and tracking over Modbus
- Closed circuit power control management
- Superior error detection algorithm
- Ultimately efficient laser driver
- Real time control

### UNINTERRUPTED LASER POWER

- High optical efficiency
- Correct power balancing
- Laser power: 500W/750W/1kW
- Fiber cable output dimensions: 20/50/10 µm (0,0007 / 0,0019 / 0,00039 inch)
- Power stability: %3-1
- Pulse frequency range: 10-0 kHz
- I aser wave length 1070 nm (0 00004 inch)
- Power range 100-5%
- Warning: Laser diode





### LASER POWER SPECIFICATIONS

Power : YGL 500W

Power : YGL 750W (Optional)
Power : YGL 1000W (Optional)

Laser wavelength : 1070 nm
Operation mode : Tek mode
Operation frequency : 0-10 kHz

range

Power range : % 5-100

Power variability : ± % 1-3

Fiber output : Single mode

Beam quality of : < 1

laser (M<sup>2</sup>

Highly efficient laser driverReal time controlCritical response timeInstant data adding

Internal memory

Remote access

■High power efficiency

\* SLM : selective laser melting \* SLS : selective laser sinthering

TECHNICAL SPECIFICATION

GENERAL SPECIFICATION	ENAVISION 120	ENAVISION 250			
Production Volume (mm³)	Ø120x120	250x250x300 (9,8x9,8x11,8 inch)			
Adjustable Layer Height	20-100 μm (0,0007-0,004 inch)	20-100 μm (0,0007-0,004 inch)			
Laser Type	Fiber Laser	Fiber Laser			
Laser Power	150W (300W Optional)	500W (1 kW Optional)			
Scanning Speed	Up to 11 m/s (433,07 inch)	Up to 11 m/s (433,07 inch)			
Scanning System	Hight Speed Scan Head F-Theta Lens	3D Dynamic Focused Scanning System			
Dimension (LxWxH)	1200x900x1980 (47,25x148,15x79,9 inch)	2700x1440x2030 (106,3x56,7x79,9 inch)			
Electrical Connection (Voltage)	230 V, 1 PH, 50/60 Hz	400 V, 3 PH, 50/60 Hz			
Electrical Connection (Current)	25 A	32 A			
Inert Gas	Argon / Nitrogen	Argon / Nitrogen			
02 Level	<100 ppm	<100 ppm			
Vacuum Pomp	Yes	Yes			
Operating System	Windows 10 / X	Windows 10 / X			
Network	Ethernet / Ethercat	Ethernet / Ethercat			
Building Platform Preheat	-	Up To 200 °C			
CONTROL UNIT					
Control System	Beckhoff Industrial PC	Beckhoff Industrial PC			
Processor	Intel i5-i7	Intel i5-i7			
Operating System	Windows 10 / X	Windows 10 / X			
HMI	15,6 inch, Touch Operated	21,5 inch, Touch Operated			
SOFTWARE					
Data Preparation Software	Materilliase Magics and Modules	Materilliase Magics and Modules			
Data Processing Software	Ermaksan Build Processor	Ermaksan Build Processor			
Supported File Types	STL, 3MF, AMF, DAE, FBX, VRML	STL, 3MF, AMF, DAE, FBX, VRML			

<sup>\*</sup> Catalog information is subject to change without notice.



ENAVISION TWIN 250 P	ENAVISION TWIN 250 F	ENAVISION 400 P		
300x300x300 (11,8x11,8x11,8 inch)	250x250x300 (9,8x9,8x11,8 inch)	400x400x300 (15,7x15,7x11,8 inch)		
20-100 μm (0,0007-0,004 inch)	20-100 μm (0,0007-0,004 inch)	20-100 μm (0,0007-0,004 inch)		
Fiber Laser	Fiber Laser	Fiber Laser		
2 x 500W*	2 x 500W*	2 x 500W*		
Up to 11 m/s (433,07 inch)	Up to 11 m/s (433,07 inch)	Up to 11 m/s (433,07 inch)		
3D Dynamic Focused Scanning System	3D Dynamic Focused Scanning System	1 Set		
2700x1440x2030 (106,3x56,7x79,9 inch)	2700x1440x2030 (106,3x56,7x79,9 inch)	3200x1500x2030 (125,9x64,57x79,9 inch)		
400 V, 3 PH, 50/60 Hz	400 V, 3 PH, 50/60 Hz	400 V, 3 PH, 50/60 Hz		
32 A	32 A	40 A		
Argon / Nitrogen	Argon / Nitrogen	Argon / Nitrogen		
<100 ppm	<100 ppm	<100 ppm		
Yes	Yes	Yes		
Windows 10 / X	Windows 10 / X	Windows 10 / X		
Ethernet / Ethercat	Ethernet / Ethercat	Ethernet / Ethercat		
Up To 200 °C	Up To 200 °C	Up To 200 °C		
Beckhoff Industrial PC	Beckhoff Industrial PC	Beckhoff Industrial PC		
Intel i5-i7	Intel i5-i7	Intel i5-i7		
Windows 10 / X	Windows 10 / X	Windows 10 / X		
21,5 inch, Touch Operated	21,5 inch, Touch Operated	21,5 inch, Touch Operated		
Materilliase Magics and Modules	Materilliase Magics and Modules	Materilliase Magics and Modules		
Ermaksan Build Processor	Ermaksan Build Processor	Ermaksan Build Processor		
STL, 3MF, AMF, DAE, FBX, VRML	STL, 3MF, AMF, DAE, FBX, VRML	STL, 3MF, AMF, DAE, FBX, VRML		

QUALITY CONTROL SYSTEM





In Real-time during the manufacturing process monitoring laser and melt pool dynamics enable to analyze anomalies. For each layers helps to monitor and characterize machine production consistency and repeatability of additive manufacturing operations. Detect potential part anomalies without costly CT scans and characterize machine production consistency and repeatability of additive manufacturing operations.



### **FURNACE**

Because of the SLM production method thermal stress occurs on the build part. To release thermal stress its highly recommend to use furnace as a post process after building the part.

### **FURNACE PROPERTIES:**

- Dual skin housing for low external temperatures and high inner temperature stability
- Phosphate coated, and epoxy painted steel body outer case
- Wire heating elements positioned on both sides of the hot-zone for prime temperature uniformity
- Leak current circuit breaker providing additional operator safety
- Over temperature alarm relay for furnace protection
- Easy maintenance design



МОБЕL	MAXIMUM TEMPERATURE (°C)	CONTINUOUS OPERATING TEMPERATURE (°C)		INSIDE MEASUREMENTS (CM)		VOLUME (L.)		OUTSIDE MEASUREMENTS (CM)		POWER (KW)	PHASE
1	1300	1250	20	20	25	10	72	56	64	3600	1
2	1300	1250	40	40	40	80	92	76	84	12000	3



### **RETORT BOX**

- Retort box is an economical solution for enabling controlled atmosphere environments within the chamber furnace.
- Argon or Nitrogen can be used as an inert gas
- Usable up to 1150 °C of working conditions.

### **TEMPERATURE PROTECTION**

PC 442 T Model is used as an external over temperature protection controller as a standard. For more information regarding the unit please examine the Controller Manual.



DIMENSIONS (HXWXD MM)	50X50X75
POWER SUPPLY AC	85~265V, 50/60HZ
COMMUNICATION	RS-232, RS-485



Organize San. Bölgesi Lacivert Cad. No:6 Nilüfer / Bursa / Turkey

**T:** +90 224 294 75 00 (pbx) **F:** +90 224 294 75 44 ermaksan.com.tr | sales@ermaksan.com.tr

ermaksanmakine frmaksanTR ermaksanmachine Tube ErmaksanTV

