



# our vision our mission

We believe healthcare is first and foremost about quality of life. Medical treatments are more than just procedures, they restore health, comfort, confidence and happiness and improves life of millions of patients every year. Our vision is to pave the way of a more human-centered healthcare industry based on proactive lifetime care.

To remain at the top of their game and focus on what matters most, healthcare professionals trust integrated solutions that empower them and improve their practices on a daily basis. We provide comprehensive, intuitive workflow solutions that put technology at the service of people and help healthcare professionals restore patients'health effectively, efficiently, and economically.





# **About Prophylaxis workflow**

This combination of solutions helps dentists easily prevent and diagnose potential dental problems such as periodontal disease and tooth decay. It also allows to perform safe and minimally invasive procedures, providing best care and comfort for patients.





## Diagnosis

To ensure a reliable diagnosis, I need to get a quick and clear view of initial signs of caries, periodontal disease, and other conditions.



C50 intraoral camera is the perfect companion for non-invasive and reliable caries detection, thanks to its fluorescent technology.



#### **Treatment**

I wish to carry out fast and accurate treatment, while reducing hand fatigue.





Newtron® P5XS B.LED and Bliss™ is the perfect combo to preserve tissues with efficacy and precision.

Less force is needed for more comfort.



## Air polishing

It is important for me to control the progression of the disease, without neglecting the comfort of my patient.





With Air-N-Go® easy, provide a gentle and effective treatment that limits bleeding.

Stains and bacterial plaque are removed even in hard-to-reach areas.



#### Follow-up

In order to educate my patients for better treatment acceptance, I need to highlight the results of my dental care.



C50 provides a reliable and immediate check of the clinical condition.

The images can be shown to the patient and saved to his file.



#### **Protection**

I need to ensure optimal clinical protection for my patients and limit the risk of cross-contamination.



# riskontrol

Riskontrol<sup>®</sup> disposable tips are your must-have solution to perform dental care in a safe and clean place.

It assures protection, comfort and safety in every daily clinical procedures.



# **About Implantology workflow**

ACTEON®'s implantology workflow leverages its expertise in different areas of the dental care pathway to help parctitioners address some of the challenges associated with implantology to facilitate treatment, reduce treatment costs, increase surgical success, reduce chair time and improve the patient experience.





## **Image Acquisition**

I need to have access the high quality images to ensure my diagnonsis is accurate




X-MIND® prime makes your image acquisition and diagnosis as easy as possible. High definition imaging combined with exceptional ease of use and ergonomics make it a powerful asset to any dental practice.



# Diagnosis

To succeed in my implant procedures, I need tools to properly assess my patient's morphology and perform effective surgical treatment planning





AIS 5 is a versatile software that includes many options to facilitate your procedures, such as bone density assessment, virtual planning tools and surgical guided design.



#### **Treatment**

I need to make my treatment as efficient and minimally invasive and as possible for my patients





With Piezotome® Cube, you perform extractions at the same speed as rotary instruments with more safety and less trauma. You can ensure better socket preservation and minimize the need of bone grafting\*.



## Follow-up

I need to be able to properly monitor my procesures while minimizing radiation exposure to my patients

# x-mind unity

# **sopix** plug-in

I can provide the most complete follow-up at the lowest dose to my patients thanks to my X-MIND® unity with Sopix® Plug-in and the ACE technology.

Digital Prosthesis Workflow 8 Digital Prosthesis Workflow \_\_\_\_\_



# **About Prosthesis workflow**

ACTEON® digital prosthesis workflow allows practitioners to create effectively both functional and aesthetic smile, and to ensure patients' satisfaction. When it comes to complete prosthetic procedures, our top-of-the-range and innovative products help dentists to perform precise and predictable procedures while delivering the best patients' treatment experience.





### **Diagnosis**

I need to have access to the high quality images to ensure a reliable diagnosis.



X-MIND® prime makes your diagnosis as easy as possible. High definition imaging combined with exceptional ease of use and ergonomics make it a powerful asset to any dental practice.



#### **Preparation**

I need to preserve theeth for a maximal efficiency and an optimal comfort for my patient.





Benefit from Newtron® device ultrasonics technology to achieve precise and effective treatments. Our Perfect Margin™ tips are designed to vibrate efficiently, ensuring maximum and continous performance for patients' satisfaction.

I need to make my preparation as efficient and minimally invasive as possible for my patients



# **expasyl** exact

Achieve painless and effective preparation and facilitate access to the preparation limits with Expasyl™ Exact to guarantee the most natural looking and performing prosthesis.



## Follow-up

I need to highlight the results of my dental care.



The C50 with AIS give patients a clear view of their condition, enabling them to understand the diagnosis and treatment proposals of their dental professional.



#### **Protection**

I need to ensure optimal clinical protection for my patients and limit the risk of cross-contamination.



## riskontrol

Riskontrol® disposable tips are your must-have solution to perform dental care in a safe and clean place. It assures protection, comfort and safety in every daily clinical procedures.



# CONTENTS

ACTEON® Imaging	12
ACTEON® Equipment	72
ACTEON® Manual instrumentation	154
ACTEON® Pharma & Specialty consumables	254
ACTEON® OEM	312
ACTEON® Info	346




# ACTEON® IMAGING

EXTRAORAL RADIOLOGY	14
INTRAORAL RADIOLOGY	32
INTRACRAL CAMERAS	E0

# EXTRAORAL RADIOLOGY

X-MIND® Prime 2	1
X-MIND® Trium True Low Dose	2
AIS	3



X-MIND® prime Extraoral radiology 16 X-MIND® prime Extraoral radiology 17

# Easy is the new smart!

- **P** Easy 2D diagnosis
- Fasy patient positioning
- **F** Easy user interface
- **P** Easy installation
- **P** Easy to use





#### RELY ON A COMPLETE SET OF PANORAMIC EXAMS

X-MIND® prime offers a full set of panoramic exams for both adult and child, tailored to meet all your clinical applications:

- Panoramic
- Examination of the temporomandibular joints
- Examination of the maxillary sinuses
- Half-panoramic

- Improved orthogonal panoramic
- Detailed frontal dentition
- Løw-dose panoramic
- Bite-wing

#### POSITION EASILY AND EFFICIENTLY YOUR PATIENT

Natural face-to-face positioning supported by alignment lasers for correct patient positioning.

X-MIND® prime is based on a fix & lift principle. Whether sitting or standing, the telescopic columns can be directly adjusted using the control panel.

Its open space configuration suite almost all types of patients and is easily accessible for wheelchair users, thanks to its zero footprint design.



#### SIMPLE CONTROL PANEL

The simplified control panel, smartly located below the chin support, provides a streamlined and precise patient positioning.

Benefit from an error-free patient positioning thanks to the automated chin rest support recognition.



# THE BRAND VERSION WITH CEPHALOMETRIC ARM

Easy, reliable and safe mobile sensor handling

CEPHALOMETRIC RADIOGRAPHY

With the ACTEON® X-MIND® prime CEPH, you can extend the fields of application of the device to orthodontic analysis, improving diangnosis and treatment planning.

#### 2 AVAILABLE CONFIGURATIONS:

- X-MIND® prime PAN CEPH
- X-MIND® prime PAN 3D CEPH

X-MIND® prime Extraoral radiology 18

# X-MIND® prime Pan 2D



Class IIb medical devices (IMQ) - CE0051 Manufacturer: de Götzen ACTEON® Group - Italy

Orthopantomograph (OPG), 110V–240V, with one CMOS Pan 2D sensor for panoramic imaging.

- 24 adult and child panoramic programs
- Innovative wall-mounted system
- Face-to-face positioning
- · Lightest unit on the market
- Installation under an hour by one single technician

ACTEON® Imaging Suite (AIS) streamlines any clinical workflow from patient data management to images acquisition. AIS 2DApp with its clean Imaging interface simplifies the diagnostic phase and allows a better communication with the patient with its portable viewer and dedicated image filters. All Acteon imaging devices can be integrated in the same AIS environment. Installation and user e-manuals, 2 years standard warranty. Not included: light.





2D Wall-mounted version 110–240V W1200001

# X-MIND® prime Pan 2D CEPH

Extraoral radiology

X-MIND® prime



Class IIb medical devices (IMQ) - CE0051 Manufacturer: de Götzen ACTEON® Group - Italy Orthopantomograph (OPG), 110-240V with single mobile CMOS sensor for panoramic and cephalometric imaging.

Lightweight and compact installation 39 adult and child acquisition programs Accurate and reliable patient positioning Fast and easy installation

ACTEON® Imaging Suite (AIS) streamlines any clinical workflow from patient data management to images acquisition. AIS 2DApp with its clean interface simplifies the diagnostic phase and allows a better communication with the patient with its portable viewer and dedicated image filters. All Acteon imaging devices can be integrated in the same AIS environment. Installation and user e-manuals, 2 years standard warranty. Not included: light.



19

2D version 110-240V *W1200009* 

2D version Double sensor 110-240V W120009.DS

X-MIND® prime Extraoral radiology 20 X-MIND® prime Extraoral radiology 21

# X-MIND® prime Pan 3D



Class IIb medical devices (IMQ) - CE0051 Manufacturer: de Götzen ACTEON® Group - Italy

Orthopantomograph (OPG), 110V–240V, with one CMOS PAN/3D flat panel detector.

- 54 adult and child 2D and 3D programs
- Delivered with AIS 3D app and powerful treatment planning tools
- 4 FOV: 50x50, 85x50, 85x93 and 120x100\* mm
- Innovative wall-mounted system
- Face-to-face positioning
- · Lightest unit on the market
- Installation under an hour by one single technician

ACTEON® Imaging Suite (AIS) Software, for visualization and analysis of 2D and 3D acquisitions and treatment planning. AIS 3DAPP PRO included. Compatible with all 2D and 3D imaging products of the group.Installation and user e-manuals, 2 years standard warranty.Not included: Light.





3D Wall-mounted version 110-240V + WS + Monitor

W1200005

# X-MIND® prime Pan 3D CEPH



Class IIb medical devices (IMQ) - CE0051 Manufacturer: de Götzen ACTEON® Group - Italy

Orthopantomograph (OPG), 110-240V equipped with a CMOS PAN/3D flat panel detector and a CMOS 2D CEPH sensor.

69 adult and child 2D PAN/CEPH and 3D programs Delivered with AIS 3D app and powerful treatment planning tools

4 FOV: 50x50, 85x50, 85x93 and 120x100\* mm Accurate and reliable patient positioning Fast and easy installation Software preinstalled.

ACTEON® Imaging Suite (AIS) Software, for visualization and analysis of 2D and 3D acquisitions and treatment planning. AIS 3DAPP PRO included. Compatible with all 2D and 3D imaging products of the group. Installation and user e-manuals, 2 years standard warranty. Not included: Light.





3D version 110-240V + WS + Monitor

W1200010

\* Optional \* Optional

X-MIND® prime Extraoral radiology

# **Spare parts**



Self-standing base kit (including column) W1200100

Column (not compatible with self-standing base) W1200101

XMP CEPH FLOOR INSTALLATION KIT	W1200121
XMP 2D PC Windows 10, 64 bits. Nvidia Graphic card. no included: network card, monitor, AIS 3D App	4695489200
XMP 3D WORKSTATION Windows 10, 64 bits. Nvidia Graphic card, 1 Gbit Ethernet Network card. AIS 3D APP. not included: monitor	6604900100
22" MONITOR DELL P2219H 22" monitor	4695454900
Ethernet board dual port	4695488300
Chin rests maxillary sinus	6604011605
Full 2D and 3D panoramic chin rest	6604012000
Chin rest for edentulous	5407098100
TMJ support	6604011800
Temple bar left 2D, 3D & CEPH	6101010212
Temple bar right 2D, 3D & CEPH	6101010112
Pan centering bites x50	6607090100
Disposable bite protective sleeves x100	6107110700
Double ceph sensor upgrade kit	W1205009.DS
XMP Extended view 12x10	W1200107



X-MIND® trium Extraoral radiology X-MIND® trium Extraoral radiology 25

# x-mind trium

# true low dose



- 3D Mapping of bone density
- **9** 4 FOV: From 4x4 to 11x9
- **V** Up to 50% Dose reduction\*
- 75 µm High-resolution image

### **FOCUS ON THE REGION OF INTEREST**

X-MIND® trium offers you a broad selection of field of view letting you focus on the region of interest for the target diagnosis and reducing the patient's exposure to X-rays:







x-mind

#### DOSE REDUCTION WITHOUT COMPROMISES IN IMAGE QUALITY

#### Up to 50 %\* dose reduction with TRUE LOW DOSE CBCT

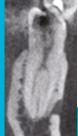
rue low dose helps to reduce the X-ray dose while preserving a high image quality. The unique True Low Dose solution is possible thanks to:

#### **IMAGE ENHANCING ALGORITHM**

With the new powerful algorithm, you can now decrease the X-ray settings (up to 50%) with peace of mind. Our Low Dose functionality on the 3D radiographic scan will reveal the same anatomical structures of the X-MIND® trium exam performed with the



STANDARD



**CLASSIC** 

DOSE



**TRUE LOW** 

#### **SMART SLIDE MOVEMENT**

X-MIND® trium sensor cassette is sliding closer to the child's head during the exam. This allows to reduce the X-ray dose settings while keeping the exact same image quality as before.

#### **BEFORE SLIDE MOVEMENT**



#### **AFTER SLIDE MOVEMENT**



#### AN OUTSTANDING IMAGE QUALITY

The quality of the diagnosis and endodontic treatments improves significantly with the 75 µm resolution of X-MIND® trium.

X-MIND® trium Extraoral radiology 26 X-MIND® trium Extraoral radiology 27

### X-MIND® trium TLD Pan 3D



Class IIb medical devices (IMQ) - CE0051 Manufacturer: de Götzen ACTEON® Group - Italy OrthoPanTomograph (OPG), 115-220V, with Flat Panel Detector for CBCT and panoramic imaging.

- Child-dedicated Panoramic and CBCT programs
- Low dose CBCT programs
- Improved Orthogonality
- TMJ section
- · Maxillary Sinus exam
- CBCT FOV Ø40x40, Ø60x60, Ø80x90, Ø110x90

Software preinstalled on the provided workstation and monitor.

ACTEON® Imaging Suite (AIS) Software, for visualisation and analysis of 2D and 3D acquisitions and treatment planning. Includes five licenses for 3D app PRO, the 3D viewer and implant planning application.

Compatible with all 2D and 3D imaging products of the group. Installation and user e-manuals, 2 years standard warranty. Not included: Light.

\* The control panel can be placed on the right during installation according to the practitioner's needs





Control panel on the left\* W0920010

## X-MIND® trium TLD Pan 3D CEPH



Class IIb medical devices (IMQ) - CE0051 Manufacturer: de Götzen ACTEON® Group - Italy OrthoPanTomograph (OPG), 115-220V, with one CMOS 2D sensor for cephalometry and a flat Panel Detector for CBCT and panoramic imaging.

- Child-dedicated Panoramic and CBCT programs
- Low dose CBCT programs
- · Improved Orthogonality
- TMJ section
- Maxillary Sinus exam
- · Cephalometric exams
- CBCT FOV Ø40x40, Ø60x60, Ø80x90, Ø110x90

Software preinstalled on the provided workstation and monitor.

ACTEON® Imaging Suite (AIS) Software, for visualisation and analysis of 2D and 3D acquisitions and treatment planning. Includes five licenses for 3D app PRO, the 3D viewer and implant planning application.

Compatible with all 2D and 3D imaging products of the group.

Installation and user e-manuals, 2 years standard warranty.

Not included: Light.

\* The control panel can be placed on the right during installation according to the practitioner's needs





CEPH right, control panel on the left*	W0920012
CEPH left, control panel on the left*	W0920233

# **Warranty extensions**

Warranty extension for 1 additional year	W0900028
Warranty extension for 2 additional years	W0900029
Warranty extension for 3 additional years	W0900030

# **Warranty extensions**

Warranty extension for 1 additional year	W0900031
Warranty extension for 2 additional years	W0900032
Warranty extension for 3 additional years	W0900033

# **Accessories & spare parts**

Pan 2D sensor for OrthoPanTomograph (OPG) (to add a second 2D sensor or for replacement)	W0900036
Ceph 2D sensor for OrthoPanTomograph (OPG) and cephalometry (for replacement)	W0900037
CBCT PLAN sensor for 3D imaging (for replacement)	W0900038
PC Client (no monitor) not included: network card, Monitor, AIS 3D App	W0900040
PC workstation 3D (no monitor) Windows 10, Nvidia graphic card, 1 Gbit Ethernet Network card. not included: monitor	W0900042
PC Workstation 2D Windows 10, monitor network card	W0900246
Upgrade kit for dell 3620 WORKSTATION 1Tb SSD Hard drive - 16Gb RAM - P620 Nividia GPU (display card)	W0900277
27" Monitor Lenovo P27H-10 27" monitor	W0900141
Remote trigger & 15m cable	W0900091
Ears protections X-MIND® trium (280 pcs) only for arms Ceph	W0900110
Chin rests, bite block,TMJ X-MIND® trium	W0900080
Temple bars left/right X-MIND® trium	W0900071
Sliding bite blocks X-MIND® trium (10 pcs)	W0900142
Bite protections X-MIND® trium (500 pcs)	W0900113
-	





AIS 3D APPS Extraoral radiology







# **ACTEON®** Imaging Suite

ACTEON® Imaging Suite W0900046

# **AIS 3D App 5.0**

AIS 3D APP 5.0 Pro	W1000024
AIS 3D APP 5.0 Design 1 year license, for the first year	W1000025
AIS 3D APP 5.0 Design 1 year license, starting the second year	W1000026


# **ACTEON®** Imaging Suite - DICOM Licence

Licence AIS DICOM package W0900153



# INTRAORAL RADIOLOGY

X-MIND® Unity	34
X-MIND® DC	38
PSPIX <sup>®2</sup>	44
SOPIX® Plug-in / SOPIX®2 Plug-in	50
SOPIX® / SOPIX®2	54
U-SENSE HD / U-SENSE	56









- **0.4** mm focal spot
- Configurable radiological settings (time, mA, kV)
- Ace Reducing patient dose
- Dosage display
- **7** Top and bottom mounting

X-MIND® unity is pre-wired for the integration of the SOPIX® Plug-in / SOPIX<sup>®2</sup> Plug-in digital sensor.

X-MIND® unity is Delivered with a long cone in standard version.

# X-MIND® unity - Mobile



Package including mobile support and X-MIND® unity for mobile support

W0800127
W0800085
W0800091
W0800128
W0800129

X-MIND® unity Intraoral radiology

# X-MIND® unity - Top mounting

Short cone - extensor 0.40m	W0800000
Short cone - extensor 0.80m	W0800001
Short cone - extensor 1.10m	W0800002
Long cone - extensor 0.40m	W0800003
Long cone - extensor 0.80m	W0800004
Long cone - extensor 1.10m	W0800005
Short square cone - extensor 0.40m	W0800102
Short square cone - extensor 0.80m	W0800103
Short square cone - extensor 1.10m	W0800104
Long square cone - extensor 0.40m	W0800006
Long square cone - extensor 0.80m	W0800007
Long square cone - extensor 1.10m	W0800008

35

# X-MIND® unity - Bottom mounting

Short cone - extensor 0.40m	W0800009
Short cone - extensor 0.80m	W0800010
Short cone - extensor 1.10m	W0800011
Long cone - extensor 0.40m	W0800012
Long cone - extensor 0.80m	W0800013
Long cone - extensor 1.10m	W0800014
Short square cone - extensor 0.40m	W0800105
Short square cone - extensor 0.80m	W0800106
Short square cone - extensor 1.10m	W0800107
Long square cone - extensor 0.40m	W0800015
Long square cone - extensor 0.80m	W0800016
Long square cone - extensor 1.10m	W0800017

X-MIND® unity Intraoral radiology 36 X-MIND® U

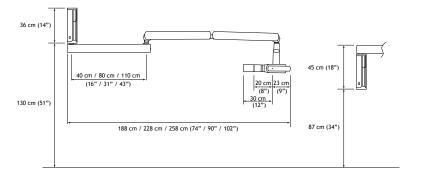
# **Accessories & spare parts**

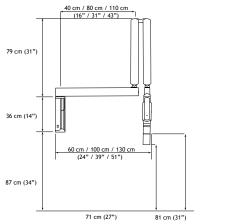
X-MIND® unity short cone	W0800018
X-MIND® unity long cone	W0800019
X-MIND® unity short square cone	W0800137
X-MIND® unity long square cone	W0800020
X-MIND® unity tubehead	W0800022
X-MIND® unity timer	W0800023
IRIX 70 wall plate for X-MIND® unity installation	W0800100

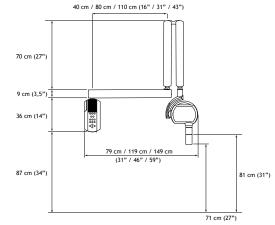
# X-MIND® unity Intraoral radiology 37

# **Spare parts**

Extensor 0.40m X-MIND® unity top mounting	W0800009
Extensor 0.80m X-MIND® unity top mounting	W0800010
Extensor 1.10m X-MIND® unity top mounting	W0800011
Extensor 0.40m X-MIND® unity bottom mounting	W0800012
Extensor 0.80m X-MIND® unity bottom mounting	W0800013
Extensor 1.10m X-MIND® unity bottom mounting	W0800014
Extensor pantograph X-MIND® unity	W0800105











- Long lasting high performance
- Fasy-to-use
- Flexible installation alternatives for more practice
- Different cones to improve your experience in all your clinical needs

Delivered with a generator 70KV, a pantograph, an extensor and a timer.





# X-MIND® DC - Mobile



Mobile Support - Long cone	5.92.23133
Mobile support - Square cone	5.92.23163

# X-MIND® DC - Top mounting

Long cone - extensor 0.40m (max. distance 143cm)	5.92.23137
Long cone - extensor 0.80m (max. distance 184cm)	5.92.23138
Long cone - extensor 1.10m (max. distance 212cm)	5.92.23139
Square cone - extensor 0.40m (max. distance 143cm)	5.92.23167
Square cone - extensor 0.80m (max. distance 184cm)	5.92.23168
Square cone - extensor 1.10m (max. distance 212cm)	5.92.23169

# X-MIND® DC - Bottom mounting

Long cone - extensor 0.40m (max. distance 143cm)	5.92.23130
Long cone - extensor 0.80m (max. distance 184cm)	5.92.23131
Long cone - extensor 1.10m (max. distance 212cm)	5.92.23132
Square cone - extensor 0.40m (max. distance 143cm)	5.92.23160
Square cone - extensor 0.80m (max. distance 184cm)	5.92.23161
Square cone - extensor 1.10m (max. distance 212cm)	5.92.23162

# X-MIND® DC - Unit

Long cone - mounting extensor 0.40m	5.92.23135
-------------------------------------	------------

# X-MIND® DC - Ceiling

Long cone - ceiling mounting extensor 0.40m	5.92.23136
---	------------

(standard Faro column Ø60cm) Ceiling fasteners not included

X-MIND® DC Intraoral radiology 40

# **Spare parts**

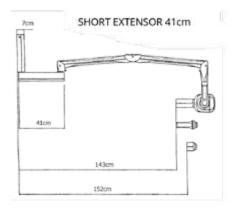


X-MIND® DC Intraoral radiology 41

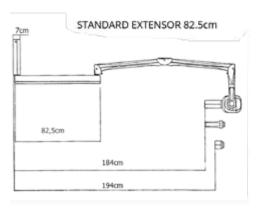
# **Spare parts**

	X-MIND® AC pantograph	29700813.C
b	X-MIND® DC pantograph	29701006.C
П	X-MIND® AC/DC 0.40m extensor bottom mounting	29700380.C
	X-MIND® AC/DC 0.80m extensor bottom mounting	29700378.C
	X-MIND® AC/DC 1.10m extensor bottom mounting	29700379.C
	X-MIND® AC/DC 0.80m extensor with pantograph and wall plate	5.30.00131
	X-MIND® AC/DC 1.10m extensor with pantograph and wall plate	5.30.00132
	X-MIND® AC/DC 0.40m extensor top mounting	29700620.C
	X-MIND® AC/DC 0.80m extensor top mounting	29700621.C
	X-MIND® AC/DC 1.10m extensor top mounting	29700622.C
X-MIND® AC/DC 0.40m exter column unit	nsor	29700381.C
X-MIND® AC/DC 0.40m exter ceiling mounting	nsor	29700382.C
2 mark	X-MIND® AC/DC wall plate bottom mounting	29700384.C
	X-MIND® AC/DC wall plate top mounting	29700385.C

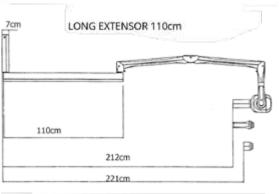
# **Mounting**



**BRACKET 0.41m** 



BRACKET 0.825m



**BRACKET 1.10m** 





# By your side, to care for everyone

- A striking contrast for an accurate diagnosis
- The most compact PSP scanner on the market
- Touchscreen for intuitive indications
- Elegant design fits within your dental office
- Various sizes for more adaptability







#### PSPIX®2 - Digital imaging plate system

S\_702\_0013

with 4 imaging plates (2x size 1, 2x size 2), 200 bags & covers for imaging plate (100x size 1, 100x size 2), an imaging plate storage box, 1 stylus for touchscreen, 10 samples of Soprowipes, 1 power supply 100-240 VAC, 1 Ethernet cable, SOPRO Imaging software and its licence.

Class I medical device - CE - Manufacturer: Sopro ACTEON® Group - France

WINDOWS®	MINIMUM CONFIGURATION REQUIRED
Operating system	Windows® 10 PRO 64bits
Processor	Quadcore 2.6GHz
RAM	8GB
Hard disk	300GB (SSD)
USB port	2 USB2.0 Hi-Speed ports
Graphic card	OPEN GL 2.1 or better alternatively DirectX 9 or 11 Graphics device
USB Chipset	Intel® or NEC® / RENESAS®
Screen resolution	1600x1024
Ethernet board	100Mbps - 1Gbps
MAC®	MINIMUM CONFIGURATION REQUIRED
Computer	MacBook® Pro 13" or iMac® 21.5"
Operating system	macOS Ventura
Processor	Intel® Core i5 or from Apple M1
RAM	8GB
Ethernet board	1Gbps

# **Accessories**

# **Standard imaging plate**

	PSPIX <sup>®2</sup>	PSPIX <sup>®</sup> 1 <sup>st</sup> generation
	Set of 2	Set of 6
<b>Size 0</b> (22 x 35mm)	990215	S_700178
<b>Size 1</b> (24 x 40mm)	990216	S_700179
<b>Size 2</b> (31 x 41mm)	990217	S_700180
<b>Size 3</b> (27 x 54mm)	990218	S_700181

PSPIX® imaging plate - Class IIa Medical devices (GMED) - CE0459 - Manufacturer: Sopro ACTEON® Group - France PSPIX® imaging plate - Class IIa Medical devices (Eurofins) - CE0537 - Manufacturer: Soredex - Distributor: Sopro ACTEON® Group

# **IDOT**<sup>™</sup> imaging plate

Numbered plate for better identification. Only for PSPIX® 1st generation

	PSPIX®  1st generation  Set of 6
<b>Size 0</b> (22 x 35mm)	S_700182
<b>Size 1</b> (24 x 40mm)	S_700183
Size 2 (31 x 41mm)	S_700184
<b>Size 3</b> (27 x 54mm)	S_700185

47

# **Accessories**

# **Protective bag for imaging plate**

	PSPIX <sup>®2</sup> & PSPIX <sup>®</sup> 1 <sup>st</sup> generatio	n
	Set of 250	
Size 0		700342L
Size 1		700343L
Size 2		700344L
Size 3		700345L

# **Bag & cover for imaging plate**

with integrated cardboard envelop

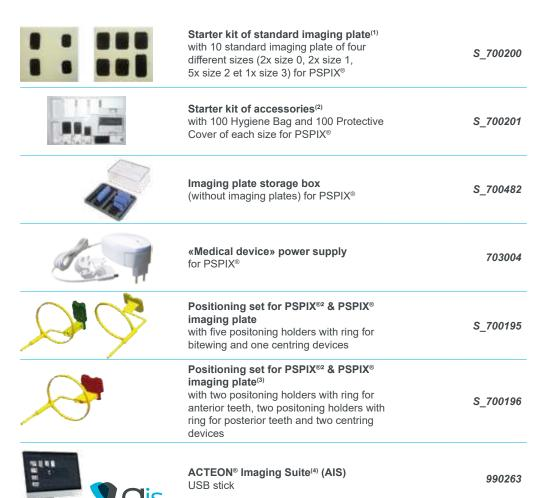
	PSPIX <sup>®2</sup>	PSPIX® 1st generation
	Set of 300	Set of 250
Size 0	700546	700338L
Size 1	700547	700339L
Size 2	700548	700340L
Size 3	700549	700341L

## **Accessories**

Bag & cover for imaging plate start up kit (set of 100 pieces of size 1 and 100 pieces of size 2)	700550
Imaging plate storage box (without imaging plates)	990219
Stylus for PSPIX <sup>®2</sup> touchscreen	005132
Cleaning plate for PSPIX®2	990243
Unit Cover for PSPIX <sup>®2</sup>	990247
Autoclavable removable parts for PSPIX <sup>®2</sup> with 1 removable autoclavable receptacle and 1 autoclavable insertion guide for imaging plates	990241
Size 4 kit for PSPIX <sup>®2</sup> with 1 positoning holder (size 4), 3 imaging plates (size 3) and 100 Hygiene Bag (size 4)	990252
Plastic holder size 4	990251
Imaging plates size 3 (Set of 3)	990248
Protective bag size 4 (Set of 100)	700644
	start up kit (set of 100 pieces of size 1 and 100 pieces of size 2)  Imaging plate storage box (without imaging plates)  Stylus for PSPIX®2 touchscreen  Cleaning plate for PSPIX®2  Unit Cover for PSPIX®2  Autoclavable removable parts for PSPIX®2 with 1 removable autoclavable receptacle and 1 autoclavable insertion guide for imaging plates  Size 4 kit for PSPIX®2 with 1 positoning holder (size 4), 3 imaging plates (size 3) and 100 Hyglene Bag (size 4)  Plastic holder size 4  Imaging plates size 3 (Set of 3)

PSPIX<sup>®2</sup> Intraoral radiology 4

# **Accessories**





- (2) Class I medical devices CE Manufacturer: Sopro ACTEON® Group France
- (3) Class I medical device CE Manufacturer: KerrHawe SA Distributor: Sopro ACTEON® Group France
- (4) Class IIb Medical device (IMQ) CE0051 Manufacturer: de Gotzen ACTEON® Group Italy



Intraoral radiology



**Smart sensor,** for effortless performance



50

#### **SMART DOSE**

The ACE® technology protects both the image and your patient from unnecessary exposure.





#### **SMART TECHNOLOGY**

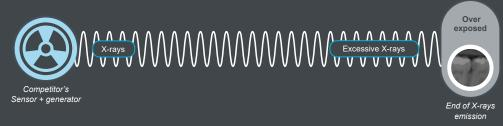
Our latest generation of digital sensors provide a sharp X-ray image for an easy reading of the different dental tissues.




#### **SMART FLOW**

Our mobile sensors adapt to all clinical cases, all morphologies and all software, to provide you and your patients greater comfort.









Our exclusive ACE® technology protects both your patients and your images from overexposure.







SOPIX® PLUG-IN size 1 with SOPIX® Plug-in dock

S\_K60\_1002

SOPIX® PLUG-IN size 2 with SOPIX® Plug-in dock

S K60 1003

CMOS sensor with optic fiber of 1.5 million of pixels (size 1) or 2.21 millions of pixels (size 2), theorical resolution of 25pl/mm, actual resolution > 18pl/mm, 0.70m cable. Includes ACE technology (Automatic Control Exposure).

with a sensor holder, 10 sensor sheaths, the ACTEON® Imaging Suite (AIS) software.

The sensor can be used with Sopix® Plug-in dock.

Class IIa Medical devices (GMED) - CE0459 - Manufacturer: Sopro ACTEON® Group- France

SOPIX®2 PLUG-IN size 1 with SOPIX® Plug-in dock

S\_K60\_1000

SOPIX®2 PLUG-IN size 2 with SOPIX® Plug-in dock

S K60 1001

CMOS sensor with optic fiber of 1.5 million of pixels (size 1) or 2.21 millions of pixels (size 2), theorical resolution of 25pl/mm, actual resolution > 12pl/mm, 0.70m cable. Includes ACE technology (Automatic Control Exposure).

with a sensor holder, 10 sensor sheaths, the ACTEON® Imaging Suite (AIS) software.

The sensor can be used with Sopix® Plug-in dock.

Class IIa Medical devices (GMED) - CE0459 - Manufacturer: Sopro ACTEON® Group- France

#### **TECHNICAL SPECIFICATIONS - WINDOWS®**

WINDOWS®	MINIMUM CONFIGURATION REQUIRED
Operating	Windows® 10 PRO 64bits
Processor	Intel® core i5 - 2 Cores 4 thread
RAM	8GB
Hard disk	250GB (SSD)
USB port	2 USB2.0 Hi-Speed ports
Graphic card	OPEN GL 2.1 or DirectX 9 or 11 Graphics device
USB Chipset	Intel® or NEC® / RENESAS®
Screen resolution	1600x1024

### **TECHNICAL SPECIFICATIONS - MAC®**

MAC®	MINIMUM CONFIGURATION REQUIRED
Computer	MacBook® Pro 13" or iMac® 21.5"
Operating system	macOS Ventura
Processor	Intel® Core i5 or from Apple M1
RAM	8GB

SOPIX® - SOPIX®2 Intraoral radiology 54 SOPIX® - SOPIX®2 Intraoral radiology 55

# sopix sopix 2

# **Smart sensor,** for effortless performance

- Stricking contrast thanks to FIBER2PIXEL® technology
- High Quality images
- No more overexposed images with ACE technology
- Rounded edges and corners for better comfort







## SOPIX<sup>®2</sup>



SOPIX®2 USB2 Sensor size 1 S 802 0008 high definition

SOPIX®2 USB2 Sensor size 2 high definition

S\_802\_0009

CMOS sensor with optic fiber of 1.5 million of pixels (size 1) or 2.21 millions of pixels (size 2), theorical resolution of 25pl/mm, actual resolution > 18pl/mm, 3.70m cable. Includes ACE technology (Automatic Control Exposure).

with a sensor holder, 10 sensor sheaths, the ACTEON® Imaging Suite (AIS) software.

## **SOPIX®**



SOPIX® USB2 Sensor size 1 S 802 3008 standard definition

SOPIX® USB2 Sensor size 2 standard definition

S 802 3009

CMOS sensor with optic fiber of 1.5 million of pixels (size 1) or 2.21 millions of pixels (size 2), theorical resolution of 25pl/mm, actual resolution > 12pl/mm, 3.70m cable. Includes ACE technology (Automatic Control Exposure).

with a sensor holder, 10 sensor sheaths, the ACTEON® Imaging Suite (AIS) software.

## **Accessories**



Positioning set for SOPIX®2/SOPIX® series sensors

with five positoning holders with ring (bitewing, anterior, posterior, endo anterior, endo posterior)

700042



SOPIX®2/ SOPIX® sensor holder

926039 size 1 or Size 2



Sheaths for SOPIX®2/ SOPIX®

(500 pieces in a single pasteboard) for size 1 SOPIX<sup>2</sup> series sensors 403026 for size 2 SOPIX<sup>2</sup> series sensors 403027



**USB2.0 active repeter cable** (Booster)

length: 5m

700381





ACTEON® Imaging Suite(1) (AIS) USB stick

990263

(1) - Class IIb Medical device (IMQ) - CE0051 - Manufacturer: de Gotzen ACTEON® Group - Italy

WINDOWS®	MINIMUM CONFIGURATION REQUIRED
Operating	Windows® 10 PRO 64bits
Processor	Intel® core i5 - 2 Cores 4 thread
RAM	8GB
Hard disk	250GB (SSD)
USB port	2 USB2.0 Hi-Speed ports
Graphic card	OPEN GL 2.1 or DirectX 9 or 11 Graphics device
USB Chipset	Intel® or NEC® / RENESAS®
Screen resolution	1600x1024
MAC <sup>®</sup>	MINIMUM CONFIGURATION REQUIRED
Computer	MacBook® Pro 13" or iMac® 21.5"
Operating system	macOS Ventura
Processor	Intel® Core i5 or from Apple M1
RAM	8GB

U-SENSE - U-SENSE HD Intraoral radiology 56 U-SENSE - U-SENSE HD Intraoral radiology 57

# u.sense

u.sense HD

- Stricking contrast for better tissue differentiations
- High resolution images 25 lp/mm
- 3 seconds acquisition time
- Direct connection to the computer
- 2 sizes to meet any application needs

# **U-SENSE HD**



CMOS sensor with optic fiber of 1.5 million of pixels (size 1) or 2.21 millions of pixels (size 2), theorical resolution of 25pl/mm, actual resolution > 18pl/mm, 3.0 m USB cable. with a sensor holder, 20 sensor sheaths, the ACTEON® Imaging Suite (AIS) software.

### **U-SENSE**



CMOS sensor with optic fiber of 1.5 million of pixels (size 1) or 2.21 millions of pixels (size 2), theorical resolution of 25pl/mm, actual resolution > 14pl/mm, 3.0 m USB cable. with a sensor holder, 20 sensor sheaths, the ACTEON® Imaging Suite (AIS) software.

\*please address to your ACTEON® contact the to check the availability of this product in your country

## Accessories

# **ACTEON®** Imaging Suite (AIS) software





**ACTEON® Imaging Suite (AIS)** USB stick

990263

Class IIb Medical device (IMQ) - CE0051 - Manufacturer: de Gotzen ACTEON® Group - Italy






WINDOWS®	MINIMUM CONFIGURATION REQUIRED
Operating	Windows® 10 PRO 64bits
Processor	Intel® core i5 - 2 Cores 4 thread
RAM	8GB
Hard disk	250GB (SSD)
USB port	2 USB2.0 Hi-Speed ports
Graphic card	OPEN GL 2.1 or DirectX 9 or 11 Graphics device
USB Chipset	Intel® or NEC® / RENESAS®
Screen resolution	1600x1024

# **INTRAORAL CAMERAS**

C50 60
SOPROCARE® 62
SOPRO 617 64
Docking stations 66
Cameras connections 70



C50 Intraoral cameras 60

# C50 Daylight

The C50 camera is a powerfull tool for pathology monitoring, post-treatment and follow up.

It is a powerful communication tool, helping patients to understand their condition through clear, striking images.

It has become a must for before and after treatment comparisons, helping to boost productivity by increasing treatment acceptance rates.

#### Remarkable clinical vision

#### **Full HD resolution**

high resolution for superior image quality

#### **Autofocus**

a clear, setting-free image for smooth navigation

# 4 camera shots available

macrovision, single tooth, smile and portrait







Extraoral camera shots

#### Remarkable operational freedom

Plug & Play: ready to use with pre-installed driver

**Customize settings**: a wide range of settings to suit your needs

100% compatible: Twain & Dicom

**Supplied with Acteon Imaging Suite**: all its features are packed into a clean and neat user interface that seamlessly integrates all your imaging devices & your PMS





# C50 with Diagnostic-Aid option

The **C50 camera with diagnostic-aid option** is the only camera on the market to cover so many pathologies, featuring 4 integrated vision modes for seamless navigation.

#### **Remarkable clinical vision**

#### **Full HD resolution**

high resolution for superior image quality

#### Autofocus

a clear, setting-free image for smooth

# 4 camera shots

4 cameras in 1

macrovision, single tooth, smile and portra

#### Remarkable clinical versatility



0

-

#### **DAYLIGHT MODE**

Record of **natural colors** for a better interpretation of tooth shade, pathology identification and patient follow-up



#### **PERIO MODE**

Enhancement of dental plaque and gingival inflammation thanks to chromatic amplification



#### **DAYLIGHT+ MODE**

High contrasts emphasizing anatomic fissures and details of the dentin structure/depth



#### **CARIO MODE**

Caries detection by fluorescence technique by LFDs

C50 with diag aid S\_C50\_0001

C50 without diag aid S\_C50\_0002

Class I medical device - CE - Manufacturer: Sopro ACTEON® Group - France

Computer requirements	Specs
CPU	Intel Core i5 4 core 2GHz Gen 8 or greater and Apple M1 or greater
RAM	8GB
USB version	3.0 or greater
USB chipset	Intel or Renesas
Operating system	from Windows <sup>®</sup> 10 PRO 64 bits or macOS Ventura

# soprocare

# Go beyond the visible

# With the push of a button, SOPROCARE® instantly and easily highlights

- Caries
- Plaque
- Calculus
- Gingival inflammation



#### **SELECTIVE CHROMATIC AMPLIFICATION**

3 needs, 3 modes





- PERIO mode: highlight plaque, calculus, and gingival inflammation.
- CARIO mode: caries are detected as red, surrounding tissue is displayed in black and white.
- DAYLIGHT mode: communicate more effectively with your patient and see details that are not visible with the naked eye.





DAYLIGHT Mode

SOPROCARE® is an unparalleled communication tool in the dental practice!





sopro care

Addteon



#### SOPROCARE® handpiece

S\_950\_0008

with four SOPROTIPS, a handpiece holder, ACTEON® Imaging Suite (AIS) software and its licence. Needs to be used with a docking station.

Class I medical device - CE - Manufacturer: Sopro ACTEON® Group - France

### **Accessories**



(1) Mini Dock U USB2 : Built-in docking station with USB2 output.

Class I medical devices - CE - Manufacturer: Sopro ACTEON® Group - France

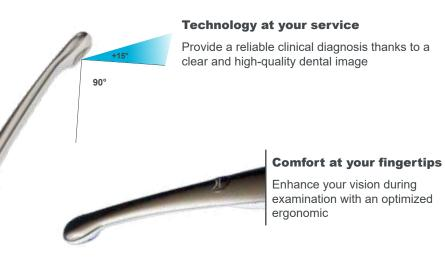
WINDOWS®	MINIMUM CONFIGURATION REQUIRED
Operating	Windows® 10 PRO 64bits
Processor	Intel® core i5 - 2 Cores 4 thread
RAM	8GB
Hard disk	250GB (SSD)
USB port	2 USB2.0 Hi-Speed ports
Graphic card	OPEN GL 2.1 or DirectX 9 or 11 Graphics device
USB Chipset	Intel® or NEC® / RENESAS®
Screen resolution	1600x1024

MAC®	MINIMUM CONFIGURATION REQUIRED
Computer	MacBook® Pro 13" or iMac® 21.5"
Operating system	macOS Ventura
Processor	Intel® Core i5 or from Apple M1
RAM	8GB

SOPRO® 617 Intraoral cameras 64 SOPRO® 617 Intraoral cameras 65

# sopro617

# Look further, easily



# Clinical performance at a glance

Improve patient experience and increase treatment acceptance with visual support







sopros



#### SOPRO® 617 handpiece

S\_617\_0031

with a SOPRO® 617 handpiece holder, ACTEON® Imaging Suite (AIS) software and its licence. Needs to be used with a docking station

Class I medical device - CE - Manufacturer: Sopro ACTEON® Group - France

## **Accessories**





SOPRO® 617 + Mini Dock U USB2<sup>(1)</sup>

S\_617\_0031 + MINI DOCK U\_USB2

(1) Mini Dock U USB2 : Built-in docking station with USB2 output.

Class I medical devices - CE - Manufacturer: Sopro ACTEON® Group - France

WINDOWS®	MINIMUM CONFIGURATION REQUIRED
Operating	Windows® 10 PRO 64bits
Processor	Intel® core i5 - 2 Cores 4 thread
RAM	8GB
Hard disk	250GB (SSD)
USB port	2 USB2.0 Hi-Speed ports
Graphic card	OPEN GL 2.1 or DirectX 9 or 11 Graphics device
USB Chipset	Intel® or NEC® / RENESAS®
Screen resolution	1600x1024

MAC®	MINIMUM CONFIGURATION REQUIRED
Computer	MacBook® Pro 13" or iMac® 21.5"
Operating system	macOS Ventura
Processor	Intel® Core i5 or from Apple M1
RAM	8GB

Docking stations Intraoral cameras 66

# **Docking stations**



#### Mini Dock USB2

docking station USB2.0 Including one 2.5 meters linking cable and one 0.8 meter repeter cable

S\_717\_1602

Docking stations



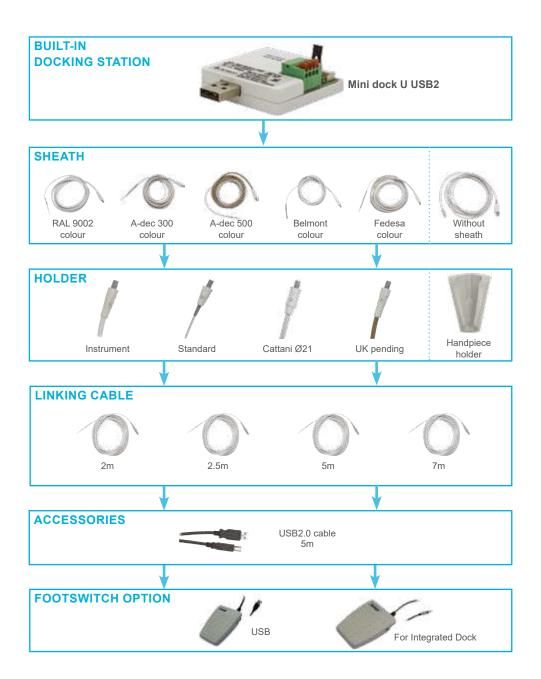
#### Mini Dock U USB2

built-in docking station with USB2 output Please select the accessories for this module on next page MINI DOCK U\_USB2

Class I medical devices - CE - Manufacturer: Sopro ACTEON® Group - France







Intraoral cameras

67

Camera accessories Intraoral cameras 68

# **Accessories**

# **ACTEON®** Imaging Suite (AIS) software



ACTEON® Imaging Suite(2) (AIS)
USB stick

990263

Class IIb Medical device (IMQ) - CE0051 - Manufacturer: de Gotzen ACTEON® Group - Italy

05-	Footswitch for image memory	009002
d'	USB2 footswitch for image memory	009009
	Sheaths for SOPROLIFE®, SOPROCARE® or SOPRO® 717 First 500 pieces in a single pasteboard	403017
	Sheaths for SOPRO® 617 500 pieces in a single pasteboard	403023
MONE.	Sheaths for SOPRO® 595 500 pieces in a single pasteboard	403001
V	Handpiece holder for SOPROLIFE®, SOPROCARE®, Sopro® 717 First, SOPRO® 617 and SOPRO® 595 only for unsheathed linking cables	926063
ľ	SOPROTIPS for SOPROLIFE® and SOPROCARE® protection tip against light sterilization by autoclave (set of 4 pieces)	990135

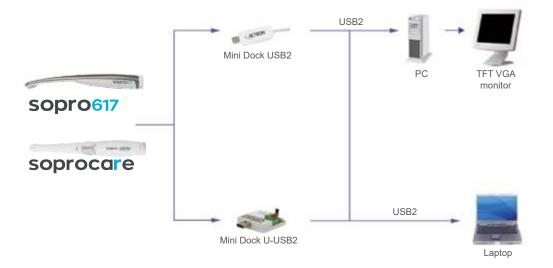
#### Camera accessories Intraoral cameras 69

# **Cables**

	Linking cable 2.5m with connector on both sides SOPROLIFE®/Sopro® 717/Sopro® 617	922050
	<b>Linking cable 5m</b> with connector on both sides SOPROLIFE®/Sopro® 717/Sopro® 617	922051
	<b>Linking cable 7m</b> with connector on both sides SOPROLIFE®/Sopro® 717/Sopro® 617	922120
	Video cable with RCA/RCA connector length: 1.5m	002003
	Video cable with YC/YC connector length: 1.5m	002004
	S-video cable with YC/YC connector length: 5m	700012
	<b>USB2.0 cable</b> A/B type. length: 2m	002081
Z Z	USB2.0 cable A/B type. length: 5m	002091
_	Mini USB2.0 cable only for Dock U-USB2 length: 5m	002148
	USB2.0 active repeter cable (Booster) length: 5m	700381

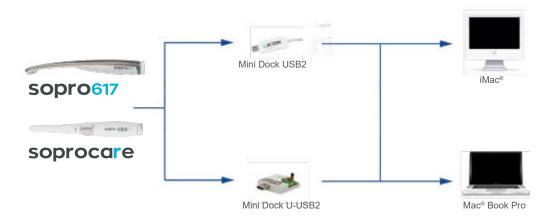
# **Windows connection**





# **Mac connection**







## **SURGERY**

Compatibility references	76
PIEZOTOME® Cube	78
IMPLANT CENTER 2	80
Surgery tips	84
Implant motors	92
SERVOTOME®	94













Compatible references Surgery

## **Warning**

Some accessories adapted to PIEZOTOME® 2, PIEZOTOME® Solo, PIEZOTOME® Cube and IMPLANTCENTER™ 2 are not compatible with the first generation PIEZOTOME® and IMPLANTCENTER™, and vice-versa

- References compatible with 1st generation devices are indicated by a blue square :
- References compatible with 2<sup>nd</sup> and 3<sup>rd</sup> generation devices are indicated by a grey square :

3<sup>RD</sup> GENERATION

piezotome cube





2<sup>ND</sup> GENERATION









piezotome 2




implant center 2

1<sup>ST</sup> GENERATION









## piezotome cube

Powerfully responsive, minimally invasive



- Socket preservation<sup>(1)</sup>
- Safe for soft tissues
- Recommendaded for immediate implant placement
- No force needed
- 50% less pain & swelling<sup>(2)</sup>
- 98% less analgesics intake<sup>(3)</sup>

## Piezotome® Cube(1) with Essential II kit

F50100

with a multifunction footswitch, a CUBE LED handpiece, 1 handpiece holder, an Essential II kit (BS1S II, BS4 II, SL1 II, SL2 II, SL3 II and LC2 II), a Piezotome® autoclave dynamometric wrench, 1 bracket, 2 sterilizable irrigation lines(2), 5 clips and 15 perforators.

(1) Kleiber J. Immediate extraction placement and loading in the aesthetic zone. Implant Dentistry Today. 2013 Jan;7-13 (2) Shanghai Kou QiangYi Xue. Comparative study of complications among routine method, high speed turbine handpiece and piezosurgery

device after extraction of impacted wisdom teeth. Shanghai Journal of Stomatology. 2012 Apr;21(2):208-10.

## **Accessories**

4-	CUBE LED handpiece Compatible with 2 <sup>nd</sup> generation piezo tips	F12816
	Multifunction footswitch	F50109
B	Handpiece holder	F50133
	Piezotome <sup>®</sup> autoclavable dynamometric wrench	F50150
(P)	Irrigation line clips x10	F50116
5	Bracket for Piezotome® Cube	F50129
	<b>Light ring</b> CUBE LED handpiece	F12828







Around Piezotome® Cube video

Class IIa medical devices (GMED) - CE 0459 - Manufacturer: SATELEC® ACTEON® Group - France

<sup>(3)</sup> Troedhan A, Kurrek A, Wainwright M. Ultrasonic Piezotome surgery: it is a benefit for our patients and does it extend surgery time? A retrospective comparative study on the removal of 100 impacted mandibular 3rdmolars. Open Journal of Stomatology. 2011;1:179-184

<sup>(1)</sup> Intraoral surgery ultrasonic control console

<sup>(2)</sup> Irrigation set - Class Is medical device (GMED) - CE 0459 - Manufacturer: SATELEC® ACTEON® Group - France

# implant center 2

## **Functions**

- I-Surge™: Rotative Surgery Motor
- Piezotome®: Piezo electric surgery
- Newtron®: Conventional ultrasound treatment (Scaling, perio, endo, apical surgery,...)

ImplantCenter<sup>™</sup> 2<sup>(1)</sup> F27200

with a LED motor, a LED motor cord, a progressive footswitch, 2 brackets, 2 handpiece holders, 2 autoclavable irrigation lines<sup>(2)</sup> and 30 perforators.

This reference does not include the Piezotome® 2 handpiece and tips.

(1) Ultrasonic control console for conventional dentistry and intraoral dentistry and motor control console for dental implantology Class IIa medical devices (GMED) - CE 0459 - Manufacturer: SATELEC® ACTEON® Group - France

## **Accessories**

ImplantCenter™ & ImplantCenter™ 2

	ImplantCenter <sup>™</sup> progressive footswitch	F27120
13	ImplantCenter <sup>™</sup> 2 progressive footswitch	F27170
	Support for motor or handpiece	F02463
5	Bracket	E27113
i and	I-Surge <sup>™</sup> LED light micro-motor <sup>(1)</sup>	F27210
10	Disconnectable I-Surge <sup>™</sup> LED micro-motor cord	F27211
	20:1 Bien-Air* LED contra-angle <sup>(2)</sup> green ring	F36132
	I-Surge <sup>™</sup> micro-motor <sup>(1)</sup>	F27123
- Co	Disconnectable I-Surge <sup>™</sup> micro-motor cord	F27124
المنتث	Disconnectable I-Surge <sup>™</sup> micro-motor cord + micro-motor	F34450
-	Mont Blanc 20:1 Anthogyr* contra-angle <sup>(3)</sup> green ring (non LED)	F36140
R	Atomizer dropper for Mont Blanc 20:1 Anthogyr* contra-angle	F36141
* Bien-Air and Anthogyr are registred trademarks	s	

<sup>(2)</sup> Irrigation set - Class Is medical device (GMED) - CE 0459 - Manufacturer: SATELEC® ACTEON® Group - France

<sup>(2)</sup> Class IIa medical device - CE 0120 - Manufacturer: Bien Air - Distributor: SATELEC® ACTEON® Group - France

<sup>(3)</sup> Class IIa medical device (GMED) - CE 0459 - Manufacturer: Anthogyr - Distributor: SATELEC® ACTEON® Group - France

The handpieces are equipped with keyway systems to prevent a Piezotome® tip (Bone Surgery, Sinus Lift, Extraction, etc.) from being screwed onto a Newtron® handpiece or a classic tip (scaling, periodontics, endodontics, etc.) from being screwed onto a Piezotome® handpiece.

	Piezotome <sup>®</sup> handpiece <sup>(1)</sup> + cord	F57321
4	Piezotome® LED handpiece <sup>(1)</sup> + cord	F12815
newtron	Newtron <sup>®</sup> handpiece <sup>(2)</sup>	F12281
	Newtron® LED handpiece <sup>(2)</sup>	F12609
_	Newtron <sup>®</sup> cord Piezotome	F57305
	Newtron <sup>®</sup> cord Piezotome 2	F12850
	Newtron® LED cord Piezotome 2	F12830
0	Light ring	F12821
	Piezotome® autoclavable dynamometric wrench	F50150
5	Bracket	E27113



<sup>(1)</sup> Irrigation set - Irrigation line - Class Is medical device (GMED) - CE 0459 - Manufacturer: SATELEC® ACTEON® Group - France

<sup>(2)</sup> Class I medical device - CE - Manufacturer: SATELEC® ACTEON® Group - France

<sup>(3)</sup> Class Is medical devices (GMED) - CE 0459 - Manufacturer: PROMEPLA - Distributor: SATELEC® ACTEON® Group - France

<sup>(4)</sup> Class IIa medical device (GMED) - CE 0459 - Manufacturer: SATELEC® ACTEON® Group - France

Osteotomy - Osteoplasty Sinus lift Surgery 85 Surgery

## **Bone surgery**



## **Bone Surgery pack** with an autoclavable Piezotome® handpiece with cord, a Bone Surgery II kit and a Piezotome® autoclave dynamometric

F87500

Bone Surgery II kit
with BS1S II, BS2L II, BS2R II, BS4 II,
BS5 II, BS6 II tips, an autoclavable metal
support, an autoclavable universal wrench

F87509

Bone Surgery II kit support	
-----------------------------	--

X88456

## Saws



BS2L II - Left-angled	F87502
BS2L II - Left-angled	F87502







BS1RD II - Rounded saw, 280° of active F87557 surface

## **Scrapers**



BS4 II	F87504

BS5 II F87505

BS6 II F87506





## **Sinus lift**



## Sinus Lift pack

with a sterilization box, an autoclavable Piezotome® handpiece with cord, a Sinus Lift II kit and a Piezotome® autoclavable dynamometric wrench

F87510



Sinus Lift II kit

with SL1 II, SL2 II, SL3 II, SL4 II, SL5 II tips, an autoclavable metal support, an autoclavable universal wrench

F87519

F87511

F87514



Sinus Lift II kit support X88457

SL2 II

SL1 II

F87512

SL3 II

F87513

SL4 II

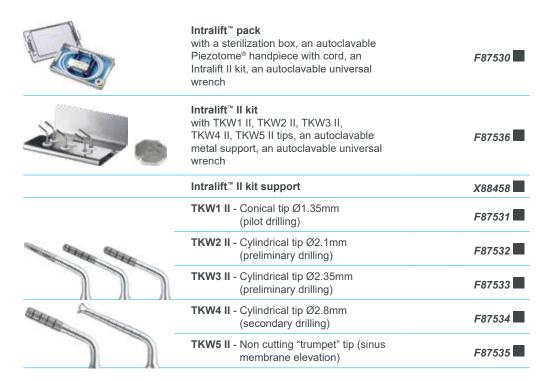
SL5 II F87515





Intralift Surgery 86 Extraction Surgery

## **Intralift**



## **Extraction**

	Extraction pack with a sterilization box, an autoclavable Piezotome® handpiece with cord, an Extraction II kit and a Piezotome® autoclavable dynamometric wrench	F87540
	Extraction II kit with LC1 II, LC2 II (x2), LC2L II, LC2R II, Ninja® II tips, an autoclavable metal support, an autoclavable universal wrench	F87546
	Extraction II kit support	X88459
	LC1 II	F87507
	LC2 II	F87542
	LC2L II	F87543
1 1900	LC2R II	F87544
	Ninja® II	F87545









87

Crest splitting 89 Crown extension Surgery Surgery

## **Crown extension**



## **Crest splitting**



## **Crest Splitting pack**

with a sterilization box, an autoclavable Piezotome® LED handpiece with cord, a Crest Splitting II kit and a Piezotome® autoclavable dynamometric wrench

F87560



Crest Splitting II kit

CS1 II

with CS1 II, CS2 II, CS3 II, CS4 II, CS5 II, CS6 II tips, an autoclavable metal support, an autoclavable universal wrench

F87567

F87561



Crest Splitting II kit support X88464

CS2 II F87562

CS3 II F87563

CS4 II F87564

CS5 II F87565

CS6 II F87566











91

## **Piezocision**<sup>™</sup>

## Piezocision<sup>™</sup> pack

with a sterilization box, an autoclavable Piezotome® LED handpiece with cord, a Piezocision™ II kit and an autoclavable universal wrench

F87570

90

Piezocision <sup>™</sup> II kit support	X88472
PZ1 II - Anterior corticotomies	F87571
PZ3 II - Anterior corticotomies for root proximity concerns	F87574

## Other packs & kits



## **Essential pack**

with a sterilization box, an autoclavable Piezotome® 2 handpiece with cord and an Essential II Kit and a Piezotome® autoclavable dynamometric wrench

F87529



## Essential II kit

with BS1S II, BS4 II, SL1 II, SL2 II, SL3 II, LC2 II tips, an autoclavable metal support, an autoclavable universal wrench

F87528



## Universal II kit

with BS6 II, LC1 II, LC2 II, CE1 II, CE3 II, PZ1 II tips, an autoclavable metal support, an autoclavable universal wrench

F87539



## Newtron® perio pack

with a sterilization box, an autoclavable Newtron® handpiece, an autoclavable Newtron® cord, a Newtron® Perio kit and a Piezotome® autoclavable dynamometric wrench

F87520

## Newtron® pack (without tip)

with a sterilization box, an autoclavable Newtron® LED handpiece, an autoclavable LED cord and a Piezotome® autoclavable dynamometric wrench

F87524



## **Newtron® Implant Protect Kit**

with IP1, IP2L, IP2R, IP3L and IP3R tips, an autoclavable metal support, an autoclavable universal wrench

F02120



Newtron® kit support





Newtron® kits are compatible with the Newtron® and Newtron® LED handpieces

Learn more

Implant motors Surgery

## **Accessories**

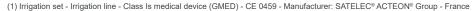
## I-Surge<sup>™</sup>




<sup>\*</sup> Anthogyr is registred trademarks

## I-Surge<sup>™</sup>+ & HT-Implant







<sup>(2)</sup> Class I medical device - CE - Manufacturer: SATELEC® ACTÉON® Group - France
(3) Class Is medical devices (GMED) - CE 0459 - Manufacturer: PROMEPLA - Distributor: SATELEC® ACTEON® Group - France

<sup>(4)</sup> Class IIa medical device (GMED) - CE 0459 - Manufacturer: Anthogyr - Distributor: SATELEC® ACTEON® Group - France



High frequency electrosurge or orthodontics, periodontics and other oral surgery

Servotome® II F57210

with a single footswitch, a box with 10 electrodes, a conductive bracelet.

Intraoral electrosurgery control console - Class IIb medical device (GMED) - CE 0459 - Manufacturer: SATELEC® ACTEON® Group - France

## **Accessories**

	Conductive bracelet	F57226
122	Electrode holder <sup>(1)</sup>	F00476
	Electrode holder cord (2m)	F00475
-(1)	Servotome <sup>®</sup> II footswitch	F00059


## **Electrodes**

Servotome®

雪福	10 electrodes kit	F10440
	10 electrodes + 1 electrode holder kit	F10472
	I 22 S	F10421
~	I 22 CA	F10422
	TR 22L	F10424
C	TR 22 R	F10425
	TR 22 T	F10427
<b>/</b>	FC 25 B	F10428
<b>/</b>	FC 32 B	F10429
<u> </u>	FC 10 N	F10430
	I 40 S	F10431
<b>/</b>	I 40 CA	F10432

## **ULTRASONICS**

NEWTRON® Range	98
Tips	104
Tip kits	113
Wrenches	118
NEWTRON® Range IV	110
NEWTRON® Range III	118
NEWTRON® Range II	120
NEWTRON® Range I	122
Overview of Irrigation lines	124













Newtron® range Ultrasonics 98 Newtron® range Ultrasonics 99

## **Everyday, for every clinical situation**

## **PRECISION**

Precise treatments thanks to the controlled linear vibrations





## **PRESERVATION**

Tissue preservation with the automatic and continuous frequency adjustment

## **COMFORT**

Comfort for the patient and practitioner thanks to the real time power adjustment



Newtron range video

## A large range of tips meeting all the clinical needs

The widest range on the market with **80 different tips**; with exclusive designs, alloys and coatings for clinical versatility.

Exclusive tips in Pure Titanium for implant cleaning.

**PERIODONTICS** 



**IMPLANT CARE** 





**ENDODONTICS** 

SURGICAL ENDODONTICS



**PROPHYLAXIS** 



CONSERVATIVE AND RESTORATIVE DENTISTRY





Newtron® range & Tips catalog



Scaling TipCard
Tip wear guide for scaling tips



Perio TipCard
Tip wear guide for periodontal tips









Newtron® P5XS B.LED F62100

with a non-disconnectable footswitch, a power supply, a Newtron® SLIM B.LED handpiece cord, a Newtron® SLIM B.LED handpiece with a blue ring, a Newtron® SLIM B.LED white LED ring, a F.L.A.G™ for B.LED (5x 1.5ml) dental plaque discloser, an autoclavable universal wrench, 3 tips (N°1, N°1S, N°H3) and a 300ml tank

Dental ultrasonic control console - Class IIa medical device (GMED) - CE 0459 - Manufacturer: SATELEC® ACTEON® Group - France



Newtron® P5 B.LED F61101

with a non-disconnectable footswitch, a power supply, a Newtron® SLIM B.LED handpiece cord, a Newtron® SLIM B.LED handpiece with a blue ring, a Newtron® SLIM B.LED white LED ring, a F.L.A.G™ for B.LED (5x 1.5ml) dental plaque discloser, a N°1 tip and an autoclavable universal wrench

Dental ultrasonic control console - Class IIa medical device (GMED) - CE 0459 - Manufacturer: SATELEC® ACTEON® Group - France





Newtron® Booster F60203

with a Newtron® non-disconnectable footswitch, a power supply, a Newtron® handpiece cord, a Newtron® handpiece, a N°1 tip and an autoclavable universal wrench

Dental ultrasonic control console - Class IIa medical device (GMED) - CE 0459 - Manufacturer: SATELEC® ACTEON® Group - France







Learn more

## scaling



	N°1 - Universal	F00246
	<b>N°2</b> - High power	F00247
PA PA 1A	N°3 - Removing stains	F00248
	<b>10P</b> - Supra and sub-gingival < 3mm	F00253
	10X - Interproximal	F00359
14 14 14 14	<b>10Z</b> - Subgingival	F00254
	N°1S - Supra and sub-gingival	F00245

## periofine



	1	
	(_ )	الما
9	1	

PFU - Universal	F02170
PFL - Left-angled	F02171
PFR - Right-angled	F02172

## Tips

Tips

periodontics	Curettes & debridement	VV
	H1 - Anterior teeth, diamond-coated	F00366
	H2L - Premolars & molars, left-angled	F00367
	H2R - Premolars & molars, right-angled	F00368
Maria Maria	H3 - Anterior teeth, curette	F00369
	H4L - Premolars & molars, left-angled	F00114
1 7 0	H4R - Premolars & molars, right-angled	F00115

## implantprotect puretitanium

## **Peri-implantitis treatment**



	IP1 - Implant abutments and wide threads	F02121
	IP2L - Medium implant threads, left-angled	F02122
	IP2R - Medium implant threads, right-angled	F02123
> (	IP3L - Narrow implant threads, left-angled	F02124
	IP3R - Narrow implant threads, right- angled	F02125







106

mainter	perio nance BDR
7	7
1	1

PR	Periodontal maintenance	
	TK1-1S - Short probe	F01001
	TK1-1L - Long probe	F01004
	TK2-1L - Premolars & molars, left-angled	F02162
	TK2-1R - Premolars & molars, right-angled	F02161

	63
implant maintenance	

1		
	1	/
A	4	A

periosoft

PH1 - Anterior teeth (x4)	F00702
PH2L - Premolars & molars, left (x4)	-angled <b>F00705</b>
PH2L - Premolars & molars, right (x4)	nt-angled <b>F00706</b>

perio precision		
	P2L - Narrow pockets debridement, left-angled	F00090
Ĵ	P2R - Narrow pockets debridement, right-angled	F00091

## **Tips**

Tips





1	<b>K10-21</b> - Ø 0.1/length 21mm (x4)	F43710
	<b>K10-25</b> - Ø 0.1/length 25mm (x4)	F43712
1	<b>K15-21</b> - Ø 0.15/length 21mm (x4)	F43715
	<b>K15-25</b> - Ø 0.15/length 25mm (x4)	F43717
1	<b>K25-21</b> - Ø 0.25/length 21mm (x4)	F43725
	<b>K25-25</b> - Ø 0.25/length 25mm (x4)	F43727
1	<b>K30-21</b> - Ø 0.30/length 21mm (x4)	F43730
	<b>K30-25</b> - Ø 0.30/length 25mm (x4)	F43732

irrisafe	Passive Ultrasonic Irrigation	W
1	IRR 20-21 - Ø 0.2/length 21mm (x4)	F43807
À	IRR 20-25 - Ø 0.2/length 25mm (x4)	F43808
	IRR 25-21 - Ø 0.25/length 21mm (x4)	F43805
	IRR 25-25 - Ø 0.25/length 25mm (x4)	F43806

## **Tips**





F00108

## P14D - Universal F00106 S12-70D - 70° Universal F00118 P15LD - Left-angled F00107

P15RD - Right-angled

endodontics	Retreatment	0
	ET40 - Length 40mm	F88012
	ET40D - Length 40mm, diamond-coated	F88014
	ET20D - Length 20mm, diamond-coated	F88013
1	SO4 - Gutta Percha condenser	F88009

## **Tips**endosuccess apical surgery



F00065

$\gamma \gamma \gamma$	AS6D - Length 6mm	F00079
	AS9D - Length 9mm	F00067
	ASLD - Length 3mm, left-angled (premolars)	F00080
1 1	ASRD - Length 3mm, right-angled (premolars)	F00081

AS3D - Universal, Length 3mm

endosi retred	iccess itment

## Retreatment

ET18D - Cavity access finishing

	1	
2	0	1
	7	

F88017

ETBD - Exploration F88020

ET25S - Short Ti-Nb tip F88021



**ET25L** - Long Ti-Nb tip **F88022** 



ETPR - Loosening F88019



Learn more

## endosuccess canal access prep



CAP1 - Cavity preparation	F88181
CAP2 - Canal localization	F88182
CAP3 - Canal opening	F88183

## perfect margin rounded



## **Prosthetic finishing (rounded)**



PM1 - Preparation of the dentin	F02250
PM2 - Preparation/finishing	F02251
PM3 - Finishing	F02252
PM4 - Corono-radicular preparation, conical, diamond-coated 46µm	F02253

## **Tips**

Tips

## 4

## **Prosthesis**

	\	C20 - Inlay/onlay condensation	F00113
		Piezocem caps x10	F00397
1	1	<b>5AE</b> - Loosening with spray	F00249

Class IIa medical devices (GMED) - CE 0459 - Manufacturer: SATELEC® ACTEON® Group - France



## Tip kits



### Scaling kit

with an autoclavable plastic box, N°1, N°1S, N°1OX, H3 tips, four autoclavable dynamometric Newtron® wrenches

F00934



## scaling



### Hygiene kit

with an autoclavable plastic box, N°1, N°1S, 10Z, TK1-1S tips, four autoclavable dynamometric Newtron® wrenches

F00935



hygiene



### Perio kit

with an autoclavable plastic box, N°1S, H3, H4L, H4R tips, four autoclavable dynamometric Newtron® wrenches

F00936



## periodontics



### PerioPrecision kit

with an autoclavable plastic box, P2L, P2R, TK1-1S tips and three autoclavable dynamometric Newtron® wrenches

F00939



perio precision



## Perio Maintenance kit (BDR)

with an autoclavable plastic box, TK1-1S, TK1-1L, TK2-1L, TK2-1R tips, four autoclavable dynamometric Newtron® wrenches

F00937



## perio maintenance BDR

## Tip kits



Implant Protect kit

with IP1, IP2L, IP2R, IP3L and IP3R tips, an autoclavable metal support and an autoclavable universal wrench

F02120



implantprotect puretitanium



Endo One kit

with CAP1, CAP2, CAP3, ET25, ETPR tips, 1 blister of 4 IrriSafe™ 25-21mm tips, an autoclavable metal support and an autoclavable universal wrench

F00732



endo one



Endo Success™ Retreatment kit

with ET18D, ET20, ET25, ET25S, ETBD, ETPR tips, an autoclavable metal support and an autoclavable uuniversal wrench

F00737

F00738



endosuccess retreatment



Perfect Margin® Rounded kit with PM1, PM2, PM3, PM4 tips, on outseleveble metal support on

an autoclavable metal support and an autoclavable universal wrench



perfect margin rounded



115

## **Tip kits**





Endo Success™ Canal Access Prep kit with CAP1, CAP2, CAP3 tips, an autoclavable metal support and an autoclavable universal wrench

F88180





Endo Success™ Apical Surgery kit with AS3D, AS6D, AS9D, ASLD, ASRD tips, an autoclavable metal support and an autoclavable universal wrench

F00069



endosuccess apical surgery

## **Boxes & Supports**



Autoclavable plastic box with 4 autoclavable dynamometric Newtron® wrenches

F12352



**Autoclavable plastic box** for autoclavable dynamometric wrenches

F12351



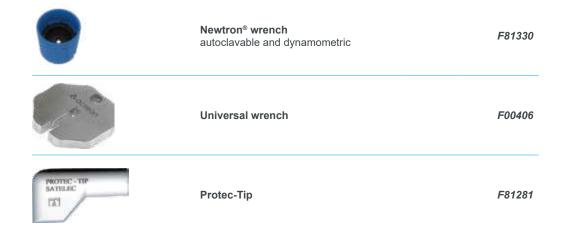
Newtron® kit support F88452

Endo Success™ kit support X88447

Perfect Margin™ kit support X88448

## **Wrenches**

Wrenches



## Important

The Newtron® wrench is used with all blue, green and orange tips and with surgical endodontics tips (yellow): AS3D, AS6D, AS9D, ASLD, ASRD, S12-70D, P14D, P15LD and P15RD. For other tips with yellow ring, the universal wrench (Ref. F00406) is recommended.

Newtron® range IV Ultrasonics 116 Newtron® range IV Ultrasonics 117

## **Accessories**

newtron	Newtron® handpiece <sup>(1)</sup> without LED, autoclavable, light grey/dark grey for Newtron® Booster	F12281
	Newtron® SLIM handpiece <sup>(1)</sup> without LED for Newtron® P5	F12901
	Newtron® SLIM B.LED handpiece <sup>(1)</sup> for Newtron® P5 B.LED and Newtron® P5 XS B.LED (Bluetooth) with blue LED ring with white LED ring	F12900 F12905
	Grey nose for Newtron® handpiece	F12284
	Nose for Newtron® SLIM and Newtron® SLIM B.LED handpieces	E12904
0	Newtron® SLIM B.LED blue LED ring	F62201
0	Newtron® SLIM B.LED white LED ring	F12915
4	Handpiece holder silicone	E60108
	. 11	



Handpieces compatible with all ACTEON® Equipment Dental Tips (with color coded ring: Color Coding System™)





0	Newtron® handpiece cord non-disconnectable for Newtron® Booster 4x6	X00244
<b>3</b> .	Newtron® SLIM handpiece cord non-disconnectable for Newtron® Booster	X00227
Ø	Newtron® SLIM handpiece cord non-disconnectable for Newtron® P5	X00228
<b>Ø</b>	Newtron® SLIM B.LED handpiece cord non-disconnectable for Newtron® P5 B.LED and Newtron® P5XS B.LED (Bluetooth)	X00226
	Non-disconnectable footswitch for Newtron® BOOSTER, Newtron® P5, Newtron® P5 B.LED and Newtron® P5XS B.LED (Bluetooth)	F00061
	Dental plaque discloser F.L.A.G.™ for B.LED 5 x 1.5ml	F62200
	Dental plaque discloser F.L.A.G.™ for B.LED 100ml	F62203
	<b>300ml tank</b> for Newtron® P5XS B.LED and Newtron® P5XS B.LED (Bluetooth)	F62004
	<b>500ml tank</b> for Newtron® P5XS B.LED and Newtron® P5XS B.LED (Bluetooth)	F62005



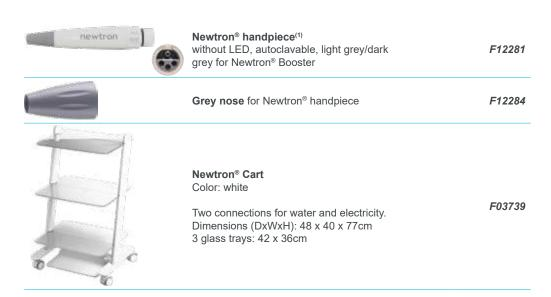


(with color coded ring: Color Coding System<sup>™</sup>)





0	White handpiece cord 4x6 for P5 Newtron® XS	F00223
0	White handpiece cord for P5 Newtron® XS	F00222
8	LED handpiece cord 5x7 for P5 Newtron® LED and P5 Newtron® XS LED	F00637
0	Disconnectable LED handpiece cord for P-Max Newtron® XS	F00628
0	Newtron <sup>®</sup> handpiece cord 5x7 white, with spray adjustment for Prophy-Max <sup>™</sup>	F01176
Del	Tank with white cover	F58525
fu	Sterikit for P5 Newtron® XS with a support, a bracket, a pump cover, 5 clips, a Sterijoint and 3 sterile universal irrigation lines(1)	F58136
	Sterikit LED for P5 Newtron® XS LED with a support, a bracket, a pump cover, 5 clips, a LED Sterijoint and 3 sterile universal irrigation lines <sup>(1)</sup>	F58225
	Sterijoint adapter for Newtron® handpiece for Sterikit	F58703
<b>6</b>	Sterijoint LED adapter for Newtron® LED handpiece for Sterikit LED	F12640







000	Kit of 3 hoops for Newtron® cord	F59761
	<b>Newtron® Tank</b> - 450ml For P-Max Newtron® (Lux) and Prophy Max™ (Lux)	E59774
	Newtron <sup>®</sup> Tank cap For P-Max Newtron <sup>®</sup> (Lux) and Prophy Max <sup>™</sup> (Lux)	E59775
	Newtron <sup>®</sup> single footswitch	F00054
	Newtron <sup>®</sup> double footswitch	F00055

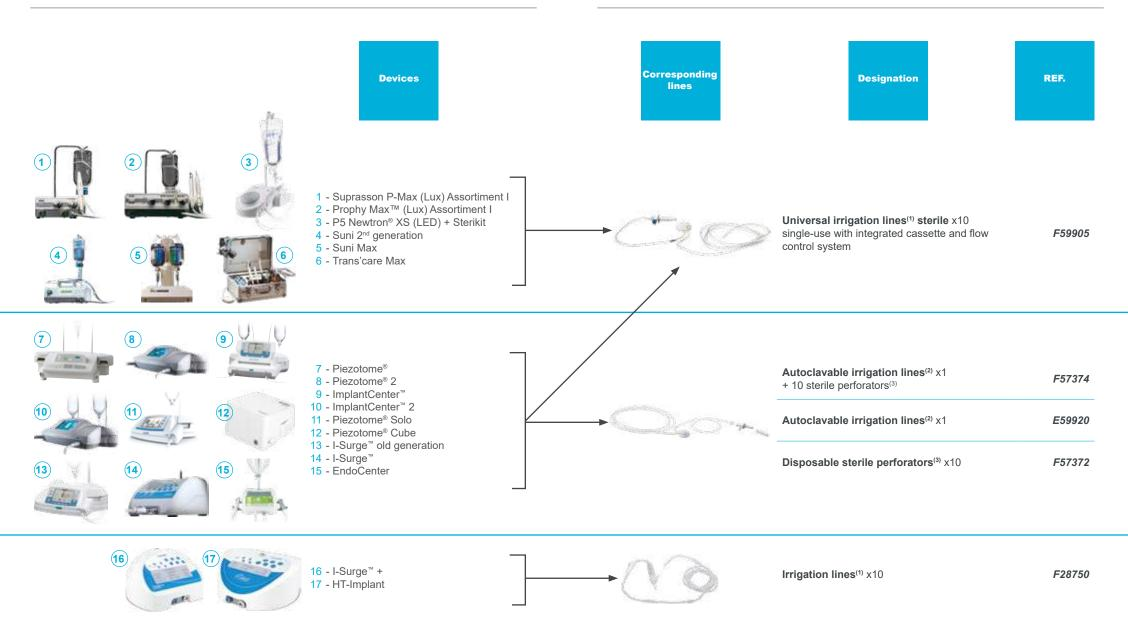




Suprasson P5 Booster, P-Max, P-Max Lux, Prophy Max<sup>™</sup>, Prophy Max<sup>™</sup> Lux, Prophy Max<sup>™</sup> S

	Sterijoint adapter for Newtron® handpiece for Sterikit	F58703
	<b>Universal irrigation lines</b> <sup>(1)</sup> <b>Sterile</b> x10 single-use with integrated cassette and flow control system. For Sterikit and Sterikit LED	F59905
60	5 plastic caps kit for universal irrigation line	F57375
	Bracket	X34510
	Stoppers kit x10 for irrigation bottle	F58790
	Autoclavable irrigation bottle (glass)	E58795
	Autoclavable irrigation bottle (glass) with grey cap	F58792
0	Grey cap	F58794
0-0	Hanger for irrigation bottle	E58791
	Sterilstatic irrigation kit with a pump motor, a holder, 3 universal irrigation lines <sup>(1)</sup> , 5 clips, 3 hanger for bottle, 3 stoppers, a bracket and a bottle with grey cap	F58704
	Steel water filter 60µ complete	F10386
	Water filter 60µ cartridge + o'ring	F10389

Overview of irrigation lines Ultrasonics 124 Overview of irrigation lines Ultrasonics 125




<sup>(1)</sup> Irrigation set - Irrigation line - Class Is medical device (GMED) - CE 0459 - Manufacturer: SATELEC® ACTEON® Group - France

<sup>(2)</sup> Class I medical device - CE - Manufacturer: SATELEC® ACTEON® Group - France

<sup>(3)</sup> Class Is medical devices (GMED) - CE 0459 - Manufacturer: PROMEPLA - Distributor: SATELEC® ACTEON® Group - France

## **POLISHERS**

AIR-N-GO® easy	128
PROPHY MAX	132
AIR MAX	133
Powders	138













## All-in-one for easy procedures





- Supra and sub-gingival use
- Optimal space
- Ready to use

AIR-N-GO® easy with KaVo* adapter	F10100
AIR-N-GO® easy with Sirona* adapter	F10101
AIR-N-GO® easy with W&H* adapter	F10102
AIR-N-GO® easy with Bien-Air* adapter	F10103
AIR-N-GO® easy with Midwest* adapter	F10105

with a convertible AIR-N-GO® easy handpiece, a Supra nozzle, 1 AIR-N-GO® easy maintenance kit (replacement o'rings, syringe of silicone grease with brushes, cannula, cleaning drill)

Dental air-polishing handpiece - Class IIa medical device (GMED) - CE 0459 - Manufacturer: SATELEC® ACTEON® Group - France

## Accessories



AIR-N-GO® easy Perio kit(1) turns your handpiece into a Perio system to treat periodontal disease (tooth & implants) on pockets from 3 to 8mm. with a AIR-N-GO® easy nozzle and a bottle of AIR-N-GO® PERIO glycine powder

F10120



**AIR-N-GO® Supra nozzle** for all prophylaxis supra-gingival treatments

F10125



AIR-N-GO® Perio easy nozzle turns your handpiece into a Perio system to treat non surgical periodontal disease (tooth & implants) in pockets from 3 to 8mm

F10126



AIR-N-GO® Perio nozzle turns your handpiece into a Perio system to treat non surgical periodontal disease (tooth & implants) in pockets from 3 to 8mm

F10127



AIR-N-GO® Perio Maintenance nozzle turns your handpiece into a system adapted for periodontal maintenance in pockets until 4mm

F10128



AIR-N-GO® easy maintenance kit

F10121

## **Adapters**



## **Accessories**

	AIR-N-GO® Supra nozzle	F10125
	AIR-N-GO® Perio nozzle	F10127
	AIR-N-GO <sup>®</sup> Perio tank	F10216
$\longrightarrow$	AIR-N-GO® Supra probe Ø0.5mm	F10207
	AIR-N-GO® Supra probe Ø1mm	F10208
	AIR-N-GO® Perio probe	F10206
	AIR-N-GO® o'rings kit	F10205

ProphyMax<sup>™</sup> Polishers 132 Air Max Polishers 133



Combinated device with ultrasonics and airpolisher

ProphyMax<sup>™</sup> F11610

with a ProphyPen handpiece with 135° titanium nozzle, an autoclavable universal wrench, a bottle of mint powder (250g) and a bottle of lemon powder (250g), an autoclavable Newtron® handpiece, a double footswitch

Dental polishing and ultrasonic control console

Class Ila medical device (GMED) - CE 0459 - Manufacturer: SATELEC® ACTEON® Group - France

### **Importan**

You will find all the information about ultrasonics accessories (tips, handpieces, etc) on pages 106 to 113.



Air Max F11400

with a ProphyPen handpiece with 135° titanium nozzle, an autoclavable universal wrench, a bottle of mint powder (250g) and a bottle of lemon powder (250g)

Dental polishing control console - Class IIa medical device (GMED) - CE 0459 - Manufacturer: SATELEC® ACTEON® Group - France

F10255

## **Accessories**



## **Powders**

Powders

## AIR-N-GO® "CLASSIC" powder(1)

4 bottles (250g)



	Peppermint	F10250
ű.	Lemon	F10251
-	Raspberry	F10252
	Cola	F10253
	Neutral	F10254

and cola) 4 bottles (250g)	

AIR-N-GO® "CLASSIC" powder(1) 4 flavors (peppermint, Lemon, Raspberry



AIR-N-GO® "PERIO" powder(2)	F10270
3 bottles (160g)	F10270

<sup>(1)</sup> Class IIa medical device - (GMED) - CE 0459 - Manufacturer: SATELEC® ACTEON® Group - France

<sup>(2)</sup> Powder for subgingival treatment of periodontitis and peri-implantitis - Class IIa medical device - (GMED) - CE 0459 -Manufacturer: SATELEC® ACTEON® Group - France

## **CURING LIGHT**

MiniLED™ Range	138
MiniLED <sup>™</sup> Active	139
MiniLED <sup>™</sup> Supercharged	140
MiniLED™ Ortho 2	141
MiniLED™ Standard	142













MiniLED™ range Curing light 138 MiniLED™ Active Curing light 139

## Fast curing, long terme results



## A fast curing for aesthetics result

- Fast and powerful treatment
- Adapted to the act
- Long battery life



Ready to use



**miniled** supercharged

**Powerful** 



miniled ortho2

Adaptable



Classic



Wavelength: 420 - 480nm

Power: 1492mW/cm<sup>2</sup>

Li-Ion battery

Handpieces: anodized aluminium



MiniLED™ Active F05100

with a MiniLED™ handpiece, an universal power supply cord, a Ø7.5mm opalescent guide and an oval light shield

Dental curing light - Class I medical devices - CE - Manufacturer: SATELEC® ACTEON® Group - France

MiniLED™ Supercharged Curing light 140 MiniLED™ Ortho 2 Curing light 141

## miniled supercharged

Wavelength: 420 - 480nm

Power: 2000mW/cm<sup>2</sup>

Li-lon battery

Handpieces: anodized aluminium



## miniled ortho 2

Wavelength: 420 - 480nm

Power: 3000mW/cm<sup>2</sup>

Li-Ion battery

Handpieces: anodized aluminium



MiniLED™ Supercharged

F05214

with a MiniLED<sup>™</sup> handpiece, a battery, a battery charger, a power supply + 4 plugs, a Ø7.5mm opalescent light guide and light shield

Dental curing light - Class I medical devices - CE - Manufacturer: SATELEC® ACTEON® Group - France

MiniLED™ Ortho 2 F05220

with a MiniLED™ handpiece, a Ø5.5mm opalescent guide, a power supply + 4 plugs, a battery, a battery charger and an oval light shield

Dental curing light - Class I medical devices - CE - Manufacturer: SATELEC® ACTEON® Group - France



Wavelength: 420 - 480nm

Power: 1250mW/cm<sup>2</sup>

Li-lon battery

Handpieces: anodized aluminium



MiniLED™ Standard F02507

with a MiniLED™ handpiece, a battery, a battery charger, a power supply cord with european plug, a Ø7.5mm opalescent guide and an oval light shield

Dental curing light - Class I medical devices - CE - Manufacturer: SATELEC® ACTEON® Group - France

## Accessories


MiniLED <sup>™</sup> Supercharge	MiniLED™ Supercharged handpiece <sup>(1)</sup> MiniLED™ Ortho 2 handpiece <sup>(1)</sup> MiniLED™ Standard handpiece <sup>(1)</sup>	
MiniLED™ Ortho 2 hand		
MiniLED™ Standard har		
2	Charger for MiniLED™ Supercharged, MiniLED™ Ortho2 and MiniLED™ Autofocus2	F02917
<b>Charger</b> for MiniLED™ Mir	<sup>niLED™</sup> Standard	F02510
0	<b>Titanium battery</b> for MiniLED™ Supercharged, MiniLED™ Ortho2 and MiniLED™ Autofocus2	F05211
Titanium battery for Mir	<b>Titanium battery</b> for MiniLED <sup>™</sup> Standard	
•	Oval light shield for MiniLED™ Active, MiniLED Ortho2, MiniLED™ Supercharged and MiniLED™ Autofocus2	F05407
0	<b>Oval light shield</b> for MiniLED™ Standard	F02555

143

MiniLED™ range Curing light 144


### Accessories

THE TA	Universal power supply for MiniLED™ Active	
T @	Universal power supply for MiniLED™ Supercharged, MiniLED™ Ortho2 and MiniLED™ Autofocus2	F05216
	European power supply for MiniLED™ Standard	F02543
	Opalescent light guide Ø7.5mm for MiniLED™ Active	F05121
	Opalescent light guide Ø7.5mm for MiniLED™ Standard, MiniLED™ Ortho2 and MiniLED™ Supercharged	F02648
=	Opalescent light guide Ø5.5mm for MiniLED™ Standard, MiniLED™ Ortho2 and MiniLED™ Supercharged	F02652
	Autoclavable caps Ø7.5mm x5 for MiniLED™ Standard, MiniLED™ Ortho2, MiniLED™ Supercharged and MiniLED™ Autofocus2	F61507
	Autoclavable caps Ø5.5mm x5 for MiniLED™ Standard, MiniLED™ Ortho2, MiniLED™ Supercharged and MiniLED™ Autofocus2	F61505
	Autoclavable caps Ø7.5mm x5 Autoclavable caps Ø5.5mm x5 for MiniLED™ Standard, MiniLED™ Ortho2, MiniLED™ Supercharged and MiniLED™ Autofocus2	F61515



### **MISCELLANEOUS**

SOFTLY	148
Cocoon Hygienist LED	149
Trans'care	149
Quaz	150
Endocenter & EndoDual	152
Vela 170	152















### **Amalgamator**

148

### Pre-measured capsules amalgamator

External dimensions:

210 x 205 x 120mm (D x W x P)

Weight: 3.1kg

Softly 6.01.00112



### **Cocoon Hygienist LED**



Light motor(1)

F28600



Medium grey cord for light and IS motors

F33711



### Trans'care



Light motor(1)

F28600



Light motor black coiled cord

F33713



Quaz

### Quaz

	Quaz® Dem 5.30 demineralizer with distilled water quality sensor compatible with Quaz® 5.17 & 5.24	F03931
	Quaz® Dem 6.30 Demineralizer compatible with Quaz® 6.17 & 6.24	F03932
	Filter cartridge 30" for Quaz® Dem 5.30 & 6.30	F03933
	Filter cartridge 20" for Quaz® Dem 5.20 & 6.20	F03914
	Filter cartridge 10" for Quaz® Dem 5.10 & 6.10	F03919

	Quaz® Print barcode printer (on labels)	F03927
DEED EL	2 stickers rolls + 2 ribbons for Quaz® print	F03928
	Printer "Quaz® printer" 230V' Discontinued, available until stock runs out	F03909
	Sterilization box	F03912
	Tube for automatic filling	F03910
	Tube for automatic emptying	F03911
	Bacteriological filter	F03904

Various accessories Miscellaneous 152



### **Endocenter & EndoDual**

CO	<b>Universal irrigation lines</b> <sup>(1)</sup> <b>Sterile</b> x10 single-use with integrated cassette and flow control system	F59905
	Autoclavable irrigation line <sup>(2)</sup> x1 + 10 sterile perforators <sup>(3)</sup>	F57374
	Disposable sterile perforators <sup>(3)</sup> x10	F57372
See 1	ENDOCENTER power supply	F28955
4	Handpiece holder silicone	E60108





Carrier for sterilization bags


E03558

E03648



Tube for filling vacuum + male connector







# ACTEON® INSTRUMENTS

BLISS Range	15
Mirror Range	16
Diagnostic instruments	18
Restoration instruments	18
<b>Prosthesis instruments</b>	19
Periodontic instruments	19
Endosurgery instruments	20
<b>Extraction instruments</b>	20
Surgery instruments	22
Implantology instruments	23
Orthodontic instruments	24
Accessories	24

### **BLISS® RANGE**

Bliss® Range	158
Bliss <sup>®</sup> kits	160
Bliss® Gracey curettes	162
Bliss® Sickles instruments	162
Bliss® Universal curettes	163
Bliss® Dual Ends instruments	163
Bliss® Diagnostic instruments	164
Bliss® Periodontics instruments	164
Bliss® Restoration instruments	165
Bliss® Endodontic instruments	166
Bliss® Mirror handle	167











### **Superior comfort** at your fingertips



### The next generation of manual instrumentation

- Lightweight: 15g
- Unique "Soft Touch" grip
- Long lasting sharpness<sup>(1)</sup>
- 100% approved by practitioners(2)

### **UNCONVENTIONALLY DURABLE AND SOLID**

- High wear-resistance due to the stainless steel properties
- The metal is treated in accordance with the latest heating techniques

### **ENHANCED COMFORT THE FINAL GOAL**

- High sharpness means less force
- Less force means less muscle fatigue
- Less force means comfortable scaling

Manual instrumentation video





### **TRUE ERGONOMICS**

- 10mm: optimal handle diameter to reduce pinch force(3)
- 15g: ultra light to limit hand fatigue<sup>(3)</sup>

### **UNIQUE COMFORT**

- Flat areas for the fingers, to avoid localized pressure
- Intrinsinc tactile sensation

### **GENTLE AND CONFIDENT GRIP**

- Effective «soft touch» non-slip surface
- Firm silicone with no spring effect for an accurate and controlled clinical gesture

### **REVOLUTIONARY COMFORT AT YOUR FINGERTIPS**

### 42 instruments

- Diagnostic
- Restoration
- Periodontics
- Endodontics
- Prophylaxis



<sup>(1)</sup> The effects of periodontal instrument handle on hand muscle load and pinch force, D. Rempel; D. Lee; K. Dawson; P. Loomer; JADA 143 (10) - October 2012

<sup>(2)</sup> Internal field evaluation on 20 practitioners from 8 different countries. 100% answered that Bliss handle was confortable.
(3) Rempel D, Lee D.L., Dawson K, Loomer P. The effects of periodontal curette handle weight and diameter on arm pain. JADA. 2012 Oct;143(10)

### **Kits**

Every consultation starts with these 3 instruments One end of the handle is flat to facilitate percussive diagnostics, allowing to evaluate the sensitivity and the mobility of the tooth and the sensitivity of the gum.



### Diagnostic kit Bliss®

with an Easy Clip cassette, 1 EXP17-23, 1 College tweezers 15cm satin finishing

mirror handle SS + 1 PureReflect® mirror mirror handle CSS + 1 PureReflect® mirror 402SS.SI 402CSS.SI



#### Care kit Bliss®

with an Easy Clip cassette, 1 EXP17-23, 1 CMS2, 1 College tweezers 15cm satin finishing

mirror handle SS + 1 PureReflect® mirror 403SS.SI mirror handle CSS + 1 PureReflect® mirror 403CSS.SI

The design is accurate and thin, ideal to draw furrows and cuspids. The ergonomic and unique design of Bliss® handle offer comfort and precision of the clinical gesture.

This is essential for restoration work when modelling and sculpting the composite.



#### Restoration kit Bliss®

with an Easy Clip cassette, 1 EXP17-23, 1 CMS4, 1 CMS2, 1 BUR125, 1 EXC38-37, 1 EXC91, 1 College tweezers 15cm satin finishing

mirror handle SS + 1 PureReflect® mirror 404SS.SI mirror handle CSS + 1 PureReflect® mirror 404CSS.SI

The high wear resistance combined with the optimal hardness of the metallic blade make the sharp instruments efficient and long-lasting.



### Prophylaxis kit Bliss®

with an Easy Clip cassette, 1 UNC12,
1 M23, Gracey curettes 11-12 and 13-14,
1 H6-H7, 1 Columbia curette 13-14
mirror handle SS + 1 PureReflect® mirror
mirror handle CSS + 1 PureReflect® mirror

400SS.SI 400CSS.SI

It includes 11 manual instruments covering most of orthograde endodontic procedures and conservative dentistry: cleaning the cavity, obturation of the access cavity, reprocessing and restoration.



#### Endodontic kit Bliss®

with a cassette, 1 Self-Blocking tweezers, 1 CP15, 1 EX37-38, 1 EX91, 1 SP25, 1 CMS6, 1 Machtou 1-1, 1 Machtou 1-2, 1 Machtou 2-3, 1 Machtou 2-4, 1 endo files holder
mirror handle SS + 1 PureReflect® mirror

mirror handle CSS + 1 PureReflect® mirror

401SS.SI 401CSS.SI

### **Gracey curettes**



### **Sickles**



### **Universal curettes**



### **Dual ends**



### **Diagnostics**



### **Periodontics**

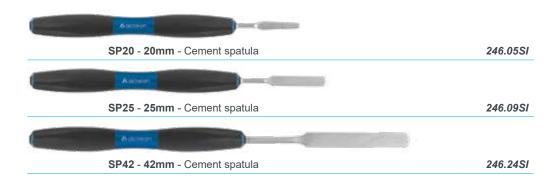


### **Restoration**

Bliss®

$\sim$		
	EXC36-35 - Excavator	165.01SI
/	Marine Company	
	EXC38-37 - Excavator	165.02SI
/	America	
	EXC91 - Excavator	165.03SI
J	Accient	
	BUR125 - Burnisher	108.14SI
/~	Ø 1.1mm	
w 1.8mm	CM1 - Modeling spatula	194.12SI
/a	w 2mm	
Ø 2mm	CM2 - Modeling spatula	194.13SI
L 5.4mm	L 4mm	
	CM3 - L4/5.4mm - Modeling spatula	194.14SI
L 4mm	L 5.6mm	
	CM4 - L4/5.6mm - Modeling spatula	194.15SI
L 1.6mm	- Access	
L 1.0MM	CM5 - L1.6/1.6mm - Modeling spatula	194.16SI
/16	- Name of the last	
L 1.6mm	CM6 - L1.6/1.6mm for molars - Modeling spatula	192.05SI

### Restoration



### **Endodontics**



### **Mirror handle**



167

\* mirror sold separately - Pure Reflect size 5: MP4624PH (CSS) - MP3624PH (EU Stem)



### **MIRROR RANGE**


Mirror Range	170
Mouth mirrors SS	172
Top range mirrors	174
Micromirrors SS	175
Photographic mirrors & Contrastors	176
Mouth mirrors CSS	178
Micromirrors CSS	178
Handles	179











### Perfect clarity, crystal-clear vision

### MOUTH MIRRORS - FROM DIAGNOSTIC TO TREATMENT, THE BENEFIT TO ALL DENTAL CLINICAL ACTS



- Visual examination is the first step to diagnostics
- 10 different sizes
- → From 0 to 6 to work in the mouth
- → From 7 to 10 to clinical studies, photography

### MICROMIRRORS THE MICROSCOPIC PERFECTLY VISIBLE



- Make the access to the apex easier and appreciate the accurate vision of the pulp chamber.
- 4 different sizes

### PHOTOGRAPHIC MIRRORS – EFFECTIVE COMMUNICATION WITH PATIENTS



- Highlight the dental treatment and restoration to promote the practice. Allow to take pictures of clinical cases for books, publications and patient records.
- 8 different sizes for occlusal, vestibular and lingual areas.



### **Front surface**

Cross-sectional view

Mirrors

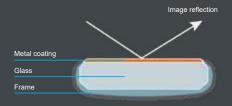
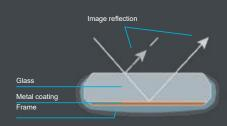


Image reflected directly on the surface of the glass, distortion-free NO DOUBLE IMAGE

### **Back surface**

Cross-sectional view of an aluminium mirror

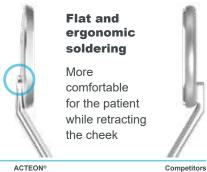


Reflecting surface under the glass DOUBLE IMAGE



### The finition of the frame also matters

Mirror range

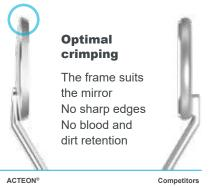


#### **Satined finition**

Prevent light reflection in the eyes Avoid eye fatigue



171



### **Mouth mirrors simple stem**

Ø14mm	n.0 Plan mirror	Pure Reflect® mirror - x12	MP3614PH
Ø16mm	n.1 Plan mirror	Pure Reflect® mirror - x12	MP3616PH
Ø18mm	n.2 Plan mirror	RH mirror - x12 Pure Reflect® mirror - x12	MP3318PH MP3618PH
Ø20mm	n.3 Plan mirror	Alu mirror - x12 RH mirror - x12 Pure Reflect® mirror - x12	MP3120PH MP3320PH MP3620PH
Ø22mm	n.4 Plan mirror	Alu mirror - x12 Alu mirror - x20 RH mirror - x12 Pure Reflect® mirror - x12	MP3122PH MPV3122PH MP3322PH MP3622PH
Ø24mm	n.5 Plan mirror	Alu mirror - x12 Alu mirror - x20 RH mirror - x12 Pure Reflect® mirror - x12	MP3124PH MPV3124PH MP3324PH MP3624PH
Ø26mm	n.6 Plan mirror	Alu mirror - x12 RH mirror - x12 Pure Reflect® mirror - x12	MP3126PH MP3326PH MP3626PH
Ø28mm	n.7 Plan mirror	Alu mirror - x1 Pure Reflect® mirror - x1	MP3128PH MP3628PH

Ø30mm	n.8 Plan mirror	Alu mirror - x1 RH mirror - x1 Pure Reflect® mirror - x1	MP3130PH MP3330PH MP3630PH
Ø40mm	n.9 Plan mirror	Alu mirror - x1 RH mirror - x1 Pure Reflect® mirror - x1	MP3140PH MP3340PH MP3640PH
Ø55mm	n.10 Plan mirror	Alu mirror - x1 Pure Reflect® mirror - x1	MP3155PH MP3655PH
	n.4 Double sided mirror	RH mirror - x12 RH mirror - x6 Pure Reflect® mirror - x12 Pure Reflect® mirror - x6	MP7322PH MP7422PH MP7822PH MP7722PH
A H	n.5 Double sided mirror	RH mirror - x12 RH mirror - x6 Pure Reflect® mirror - x12 Pure Reflect® mirror - x6	MP7324PH MP7424PH MP7824PH MP7724PH
Ø22mm	n.4 Magnifying mouth mirror x3.5	Alu mirror - x12	MP3222PH
Ø24mm	n.5 Magnifying mouth mirror x3.5	Alu mirror - x12	MP3224PH

### **Top range mirrors**



Holy plan mirror n.4 - Alu mirror x12MP105122PHHoly Clar plan mirror n.4 - Alu mirror x12MP105222PH



 DMS plan mirror n.4 - RH mirror x12
 MP103322DMS


 DMS plan mirror n.5 - RH mirror x12
 MP103324DMS



Colored plastic mirrors - Alu mirror x36 Ø22mm - Plastic mounting - Autoclavable - 7 colors

MP8122MPH

### **Micromirrors**



Mirror range

175

### **Double sided photographic mirrors**

Occlusal surface adult	TI coating Chromium coating Pure Reflect® coating	MZP511. MZP512. MZP516.
8.3cm 8.3cm Occlusal surface child	TI coating Chromium coating Pure Reflect® coating	MZP521. MZP522. MZP526.
15,5cm 3,8cm Vestibular surface	TI coating Chromium coating Pure Reflect® coating	MZP531. MZP532. MZP536.
5,6cm 8,2cm Thin lingual surface	TI coating Chromium coating Pure Reflect <sup>®</sup> coating	MZP541. MZP542. MZP546.
4cm 18.5cm 5.8cm	TI coating Chromium coating Pure Reflect <sup>®</sup> coating	MZP551. MZP552. MZP556.
15.5cm 5cm Lateral shape	TI coating Chromium coating Pure Reflect® coating	MZP561. MZP562. MZP566.
14.2cm 7cm 7cm Large occlusal surface	TI coating Chromium coating Pure Reflect® coating	MZP571. MZP572. MZP576.
14.2cm 7.5cm Extra large occlusal surface	TI coating Chromium coating Pure Reflect® coating	MZP581. MZP582. MZP586.

### **Contrastors**



MP4224PH

### Mouth mirrors cone socket stem\*

4 TI mirro an mirror Pure Re		MP4522PH MP4622PH
RH mirran mirror TI mirro	or - x12 r - x12	MP4124PH MP4324PH MP4524PH MP4624PH
	Alu mirro  Alu mirro  RH mirro an mirror  TI mirro	Alu mirror - x12  Alu mirror - x12  RH mirror - x12

Alu mirror - x12

### Micromirrors cone socket stem\*

n.5 Magnifying

mouth mirror x3.5

6	<b>А</b> оствой <b>Шини</b>	
	Pure Reflect® Micromirror CSS* Ø3mm - round	MP4303PH
Q	Accumum and a second	
	Pure Reflect® Micromirror CSS* Ø5mm - round	MP4305PH
Q	Accesson	
	Pure Reflect® Micromirror CSS* 7x2mm - rectangular	MP4306RPH
Q	Accreon 1	
	Pure Reflect® Micromirror CSS* 9x3mm - rectangular	MP4310RPH

### Accessories

	∆ocreon	
	XLStyle mirror handle EU stem XLStyle mirror handle CSS*	210.00XL 212.00XL
===		
	Design mirror handle EU stem Design mirror handle CSS*  Design	210.00D 212.00D
=	interstitiete	
	Inox mirror handle EU stem	210.00
State of the state	111111	
	Inox hexagonal mirror handle	13313
<b>SECURE</b>	20020000000 p	
	Inox millimeter mirror handle	210.01
		210.01
33 (0	Adversaria	210.01
<b>\$\$</b> (0	Rotating holder for photographic mirrors	MZP214.

<sup>\*</sup> USA, Canada, Spain, South Korea

<sup>\*</sup> USA, Canada, Spain, South Korea

# DIAGNOSTIC INSTRUMENTS

instruments examination sets	182
Tweezers	183
Probes	184











### **Instrument examination sets**



### **Examination set XLStyle handle**

1x XL Style handle + 1x n.4 mirror, 1x probe, 1x COLLEGE tweezers

500.00XL.



### **Examination set Design handle**

1x Design handle + 1x n.4 mirror, 1x probe, 1x COLLEGE tweezers

500.00D.



### Care set XLStyle handle

1x XL Style handle + 1x n.4 mirror, 1x H.E.I. n°1 spatula, 1x probe, 1x COLLEGE tweezers

501.00XL.



### Care set Design handle

1x Design handle + 1x n.4 mirror, 1x H.E.I. n°1 spatula, 1x probe, 1 COLLEGE tweezers

501.00D.

### **Tweezers**


**Tweezers** 

1		
	COLLEGE tweezers - 15cm angulated	219.01
	COLLEGE tweezers - 15cm contra-angulated	219.02
	COLLEGE tweezers - 15 cm smooth	220.02.
^= <u>-</u>	11 2 1 2	
	COLLEGE tweezers - 15 cm satiny	220.02S.
1		
	PERRY tweezers n.2 - 13cm serrated	222.02
	PERRY tweezers n.3 - 13cm serrated	222.03
/		
# S	MERIAM tweezers - 16cm	227.00
	The state of the s	
	FLAGG tweezers - 16cm	223.00
	The state of the s	
	Self-locking tweezers - 15cm smooth	227.02
	Self-locking tweezers - 15cm smooth with notching	227.04


Probes

184

Probes



The instruments presented above correspond to the XL Style handle version





# RESTORATION INSTRUMENTS

Sealing spatulas & modelling	188
Amalgam & composite instruments	189
GingiProtect <sup>®</sup>	190
Gingival retraction & burnisher instruments	191
Cement spatulas	191











### Sealing spatulas & modelling

/		
	WHITE (W.H.E) n.4 - Design handle	204.04D
/		
	WILLIAM DIRIGO (W.D) n.4 - Design handle	205.04D
~		
	Special (L.S.P.) n.5 ZRN* - XLStyle handle (picture) Special (L.S.P.) n.5 ZRN* - Design handle	208.05TXL 208.05TD
/~		
3800 -	Special (L.S.P.) n.6 - XLStyle handle (picture) Special (L.S.P.) n.6 - Design handle	208.06XL 208.06D
	0	
$\Theta$	Proximal surface composite - Design handle	199.00D
		199.000
	HEIDEMANN (H.E.I.) n.1 - XLStyle handle (picture)	193.01XL
	HEIDEMANN (H.E.I.) n.1 - Design handle	193.01AL
1		
	HEIDEMANN (H.E.I.) n.2 - XLStyle handle (picture) HEIDEMANN (H.E.I.) n.2 - Design handle	193.02XL 193.02D
~	Acces 1	
	HEIDEMANN (H.E.I.) n.1 ZRN* - XLStyle handle (picture) HEIDEMANN (H.E.I.) n.1 ZRN* - Design handle	193.01TXL 193.01TD
700 S	HEIDEMANN (H.E.I.) n.2 ZRN* - XLStyle handle (picture) HEIDEMANN (H.E.I.) n.2 ZRN* - Design handle	193.02TXL 193.02TD

### **Amalgam & composite instruments**

Amalgam & composite instruments

	Amalgam double instrument BOYD WALLIS (B.W.) n.4	
	Design handle	206.04D
/		
	Amalgam double instrument WESCOTT n.22	
	Design handle	201.22D
	Amalgam double instrument JLM 6 ED - Design handle	259.06D
/		
	Amalgam double instrument F.O.C.	
	serrated double plugger - Design handle	173.01D
/		
	Amalgam double instrument F.O.C.	
	smooth double plugger - Design handle	173.04D
~		
<b>(</b> )	Composite instrument ROMEROWSKI	
	double plugger - XLStyle handle	404.04XL
/~##		
	Composite instrument HOLLEMBACK 1/2-3	
	double plugger - Design handle	191.04D
	9	
2	Composite instrument UWD / DISCOÏD CLEOÏD	
	double plugger - Design handle	186.05D



### GINGIVAL RETRACTION INSTRUMENTS

- Effective protection and retraction of the marginal gum
- Direct and precise access to the margins





GingiProtect® double instrument - *L 3.2mm	261GPR2
GingiProtect® double instrument - *L 3.7mm	261GPR3
GingiProtect® double instrument - *L 4.3mm	261GPR4

### **Gingival retraction & burnisher instruments**

	<b>Double instrument for gingival retraction</b> with saw edge Design handle	154.02D
_		
	Temporary cavity bottom instrument - Design handle	170.01D
$\overline{}$	ham.	
	Double burnisher n.15 - XLStyle handle (picture) Double burnisher n.15 - Design handle	108.15XL 108.15D
<u></u>		
	DARBY-PERRY double excavator - Design handle	162.00D
<u>/~~~</u>		
	ASH double excavator - Design handle	164.16D

### **Cement spatulas**

	Double cement spatula n.1 - XL handle (picture) Double cement spatula n.1 - Design handle	252.01XL 252.01D
	-1	
	Simple cement spatula n.18 ultra flexible XLStyle handle (picture) Design handle	246.18XL 246.18D
	Simple cement spatula n.24 - XLStyle handle	248.24XL
(i	>	
	Simple cement spatula n.36 - Design handle	250.36D

# PROSTHESIS INSTRUMENTS

Impression trays n.1	194
Impression trays n.2	194
Half-impression trays	199
Other prosthesis instruments	19











Impression trays Prosthesis 194 Impression trays Prosthesis 195

### **Impression trays n.1** - Thin straight edges









STANDARD SIZE 1 61x47mm	3040.U1	STANDARD SIZE 1 55x47mm	3040.L1
STANDARD SIZE 2 64x51mm	3040.U2	STANDARD SIZE 2 60x49mm	3040.L2
STANDARD SIZE 3 66x53mm	3040.U3	STANDARD SIZE 3 72x54mm	3040.L3
STANDARD SIZE 4 69x57mm	3040.U4	STANDARD SIZE 4 75x57mm	3040.L4
STANDARD SIZE 5 71x60mm	3040.U5	STANDARD SIZE 5 76x59mm	3040.L5
STANDARD SIZE 6 73x62mm	3040.U6	STANDARD SIZE 6 78x61mm	3040.L6

### **Impression trays n.2** - Retentive edges

**UPPER** 









STANDARD SIZE 1 61x47mm	3041.U1	STANDARD SIZE 1 55x47mm	3041.L1
STANDARD SIZE 2 64x51mm	3041.U2	STANDARD SIZE 2 60x49mm	3041.L2
STANDARD SIZE 3 66x53mm	3041.U3	STANDARD SIZE 3 72x54mm	3041.L3
STANDARD SIZE 4 69x57mm	3041.U4	STANDARD SIZE 4 75x57mm	3041.L4
STANDARD SIZE 5 71x60mm	3041.U5	STANDARD SIZE 5 76x59mm	3041.L5
STANDARD SIZE 6 73x62mm	3041.U6	STANDARD SIZE 6 78x61mm	3041.L6

### **Half impression trays**








3040.L6S Half impression tray

Lower left pierced - 39x61m



# PERIODONTIC INSTRUMENTS

Scalers	198
Graduated probes	199
Dr Roos periosteal elevator	199











407.05XL.

### **Scalers**



### **Graduated probes**



### **Dr Roos periosteal elevator**

### 3 IN 1 - ALL THE ADVANTAGES OF AN ELEVATOR, A RETRACTOR AND THE VISION OF AN EXCELLENT MIRROR!

- Retract soft tissues with osseous support
- The integrated mirror allows precise visual control of the surgical act during its realization



# **ENDOSURGERY INSTRUMENTS**

Endosurgery Range	20
Endosurgery kits	20
Endosurgery instruments	20











### endosurgery

# Approaching endodontic apical micro-surgery with procedure-specific instruments

In today's world of minimally invasive solutions, the goal of dental treatment is to save the tooth before considering the extraction.

Manual instruments have a key role to play in endodontic micro-surgery; they need to fit the anatomical constraints of surgical sites in order to increase the chances of success of root canal retrofilling.

The Endosurgery Kit meets these requirements thanks to the well-adjusted instruments and micromirrors, providing clear and true image reflection and offering the benefits of the best optical chain from the microscope to the micro-mirror.

- 100% designed for apical micro-surgery
- Saving the tooth or the prosthetic reconstruction work
- Developed with 2 exclusive endodontists
- The best optical chain pre- & post-operative X-ray, Pure Reflect®

### endosurgery essential



### **CHOOSING WHAT IS ESSENTIAL**

- For practitioners who already have a standard surgery kit, we have gathered in one kit the 11 new instruments that are essential for apical endodontic microsurgery
- Finely adjusted instruments with adapted angulations to work in small cavities





### CHOOSE A COMPLETE KIT DEPENDING ON YOUR LEVEL OF EQUIPEMENT

- The Integral Endosurgery Kit includes all the instruments of the Essential Endosurgery Kit, plus the standard surgery instruments
- Complete, ready-to-use kit compliant with the endodontic surgical protocol

230XL

231XL

### **Endosurgery kits**



### EndoSurgery Essential kit - 11 instruments

- · Mini-blade holder
- · Flap retractor
- Dual probe (periodontal probe and n.17 explorer)
- · Lucas curette
- Inflammatory tissue curette n.1 and n.2
- Pure Reflect® micromirror Ø3mm
- Pure Reflect® micromirror 7x2mm rectangular
- · Micro mirror dual handle
- Filling material spatula
- · Dual endo-plugger
- Dual plugger / burnisher instrument and mini-excavator

### EndoSurgery Integral kit - 17 instruments



- · Mini-blade holder
- Flap retractor
- Dual probe (periodontal probe and n.17 explorer)
- · Lucas curette
- Inflammatory tissue curette n.1 and n.2
- Pure Reflect® micromirror Ø3mm
- Pure Reflect® micromirror 7x2mm rectangular
- · Micro mirror dual handle
- Filling material spatula
- · Dual endo-plugger
- Dual plugger / burnisher instrument and mini-excavator
- Blade holder
- XL handle + Mirror Pure Reflect® n.4
- Castroviejo needle holder with tungsten carbide jaws
- Lagrange scissors with tungsten carbide iaws
- 3-blade retractor kit
- · Perry tweezers

### **Endosurgery instruments**



Surgical cassette (without instrument) 285x192x37 mm + 2 clips for scissors and needle-holder

233.20



Mini-blade holder - XLStyle handle 610.01XL



Flap retractor - XLStyle handle 407.16XL

**Dual probe** (periodontal probe + N°17 explorer) XLStyle handle

263.18XL



Lucas curette - XLStyle handle 135.87XL



Inflammatory tissue curette n.1 - XLStyle handle 412.07XL



Inflammatory tissue curette n.2 - XLStyle handle 412.13XL

### **Endosurgery instruments**





# **EXTRACTION INSTRUMENTS**


Dr Bernard syndesmotomes	210
Syndesmotomes	21′
Removal blades elevators	212
Elevators luxators	212
Elevators	213
Kopp elevators	214
Other elevators	21
Forceps super-grip beak (adult)	210
Syndesmotome forceps (adult)	220
Standard forceps (child)	22
Curettes	222
	Syndesmotomes Removal blades elevators Elevators luxators Elevators Kopp elevators Other elevators Forceps super-grip beak (adult) Syndesmotome forceps (adult) Standard forceps (child)











### **Dr Bernard syndesmotomes**

### STANDARD BLADE FINE BLADE 6.7mm 3.3mm Non removable blades



Dr. Bernard	handle for removable blades	236.00
	Standard non removable blade n.0	237.00
	Standard removable blade n.0	235.00
	Standard non removable blade n.1	237.01
9	Standard removable blade n.1 Fine removable blade n.1	235.01 235.21
	i ille reliiovable blade il. i	233.21
N	Standard removable blade n.2	235.02
	Fine removable blade n.2	235.22
	Standard removable blade n.3	235.03
	Fine removable blade n.3	235.23
46990	Standard removable blade n.4	235.04
No. of the last of	Fine removable blade n.4	235.24
Warran	Standard non removable blade n.5	237.05
	Standard removable blade n.5	235.05
	Fine removable blade n.5	235.25
	Standard removable blade n.6	235.06
	Fine removable blade n.6	235.26
-	Standard removable blade n.7	235.07
6	Fine removable blade n.7	235.27
	Standard removable blade n.8	235.08
	Fine removable blade n.8	235.28
	Standard removable blade n.9	235.09
	Fine removable blade n.9	235.29
	Standard non removable blade n.11	237.11
10.00	Standard removable blade n.11	235.11

### **Syndesmotomes**

		<b>Dr Bernard syndesmotomes kit</b> with 2 handles, 9 removable fine blades,	
( 10)		11 standard removable blades	241.02
1			
		Aluminium box (empty)	242.00
8 84 COMP.			
		yndesmotome straight blade n.1	
	plain handle		264.01
Va	en se de la composition della	Acces	
	CHOMPRET	undamatama atrainht blada n 2	
	plain handle	yndesmotome straight blade n.2	264.02
processing the same of the sam		Autor	
		yndesmotome sickle blade n.3	
	plain handle		264.03
		B. Garage	
	CHOMPRET sy plain handle	yndesmotome for wisdom teeth n.4	264.04
	F		
-	100000	3	
	Periotome syn	desmotome straight, fine	
		ade (wide 1mm) - plain handle	264.10
		*	
		ndesmotome straight, fine	264.11
	and nexible bid	ade (wide 2mm) - plain handle	204.11
100000			
	Periotome syn	desmotome curved, fine	
		ade (wide 1mm) - plain handle	264.12

211

### Removal blades elevator



### **Elevators luxators**



### **Elevators**

Elevators



2.5mm	156.50	White Apical 3mm	156.63
2.5mm	156.51	White Apical 3mm	156.65
3mm	156.52	Bein 3mm	156.66
Bein 5mm	156.53	Bein 4mm	156.67
4mm	156.55	Roy 3mm	156.69
5mm	156.57	Heidbrink apex 2mm	156.76
3mm	156.60	Heidbrink apex 2mm	156.77
3.5mm	156.61	Heidbrink apex 2mm	156.78

Elevators Extraction 214

### **Kopp elevators**



The Kopp elevators have a sharp edged helical groove that follows the root tip down and around cutting the ligament. there is a natural cutting action as the elevator moves apically.

Perfect for rotating around the root.



Kopp elevator left oriented

156.40



Kopp elevator right oriented

156.41

### Other elevators



Elevator ergonomic handle

159.79



**COUPLAND** elevator

156.84



156.86



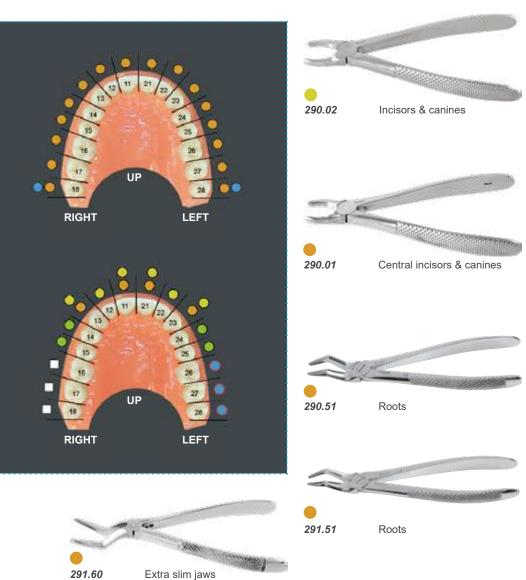
VIGNAL bayonet elevator

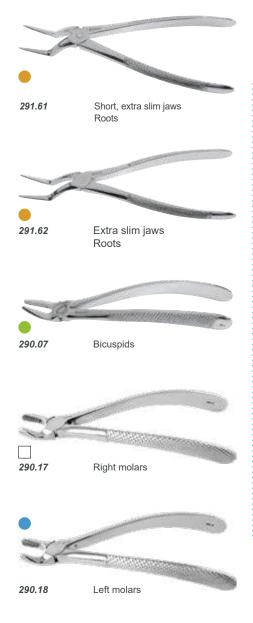
149.01

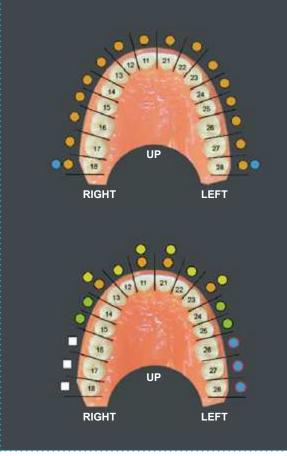


## Forceps super-grip beak (adult)

## **Upper**







217




Roots

## Forceps super-grip beak (adult)

LEFT

LEFT

## Lower



RIGHT

**RIGHT** 

Down





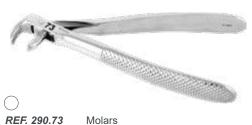






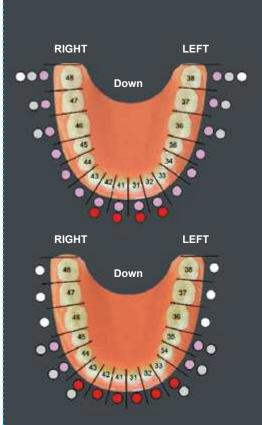






Manufacturer: PRODONT HOLLIGER ACTEON® Group - France





## **Syndesmotome forceps (adult)**



Lower roots 290.23



Upper 290.24



Lower 290.25

## **Standard forceps (child)**



Lower - Premolars 291.13



Lower - Molars 291.22



Lower - Roots 291.33



Lower - Incisors & Canines 291.38



Upper - Roots 291.29

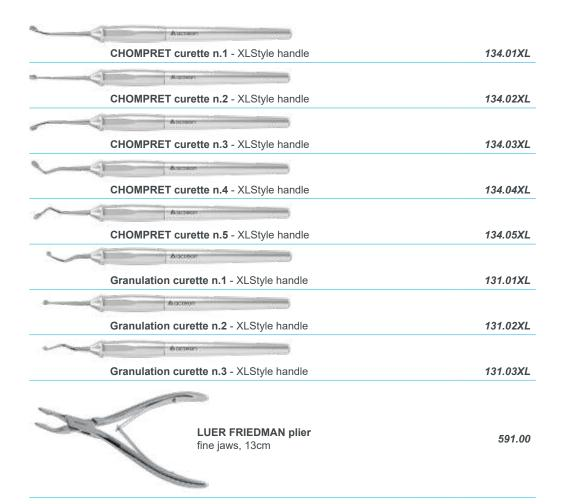


Upper - Incisors 291.37



Upper - Molars 291.39

## **Curettes**



L 3.8mm	L 3.2mm	
	HEMINGWAY curette n.0 - XLStyle handle HEMINGWAY curette n.0 - Design handle	135.00XL 135.00D
	L 2.8mm	
L 2.8mm	HEMINGWAY curette n.1 - XLStyle handle HEMINGWAY curette n.1 - Design handle	135.01XL 135.01D
^	L 3.2mm	
L 3.2mm	HEMINGWAY curette n.2 - XLStyle handle HEMINGWAY curette n.2 - Design handle	135.02XL 135.02D
	L 3.3mm	
L 3.3mm	HEMINGWAY curette n.3 - XLStyle handle HEMINGWAY curette n.3 - Design handle	135.03XL 135.03D
$\wedge$		
	LUCAS curette n.85 - XLStyle handle LUCAS curette n.85 - Design handle	135.85XL 135.85D
$\sim$		
70	LUCAS curette n.86 - XLStyle handle LUCAS curette n.86 - Design handle	135.86XL 135.86D

The instruments presented above correspond to the XL Style handle version

## SURGERY INSTRUMENTS


Goldman Fox scissors	226
Metzenbaum scissors	227
Scissors	227
Tweezers	228
Forceps	229
Needle-holders	230
Scalpels	231











## **Goldman Fox scissors**

8	Gum scissors curved - 11cm	620.01
8	GOLDMAN FOX scissors curved, fine and sharp - 10.5cm	622.00
8	GOLDMAN FOX scissors TC* curved, fine and sharp - 10.5cm	622.00TC.
8	GOLDMAN FOX scissors straight, fine and sharp - 10.5cm	621.00
8	GOLDMAN FOX scissors TC* straight, fine and sharp - 10.5cm	621.00TC.
8	GOLDMAN FOX scissors straight, micro - 9cm	623.00
8	GOLDMAN FOX scissors straight, sharp - 11cm	625.00
-8	GOLDMAN FOX scissors curved, sharp - 9cm	624.00

Class I professional dental medical devices - CE - Manufacturer: PRODONT HOLLIGER ACTEON® Group - France

8	METZENBAUM scissors TC* straight - 14cm	651.00TC
8	METZENBAUM scissors curved - 14cm	652.00
8	METZENBAUM scissors TC* curved - 14cm	652.00TC

## **Scissors**

8	Scissors straight, sharp - 13cm	654.00.
8	Scissors curved, sharp - 13cm	655.00
8	LAGRANGE scissors TC* - 11.5cm	636.00TC

**CASTROVIEJO** scissors TC\*

Curved - 12cm

647.02TC

**Metzenbaum scissors** 

<sup>\*</sup> Tungsten carbide

<sup>\*</sup> Tungsten carbide

## **Tweezers**



## **Forceps**

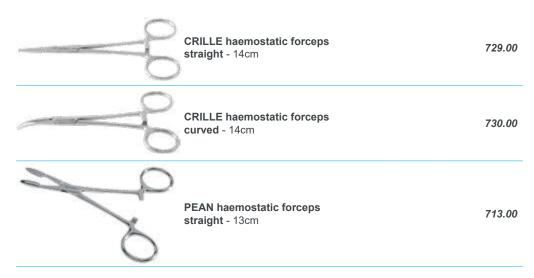
a g	Backhaus field forceps - 9cm	707.00
200	Backhaus field forceps - 11cm	708.00
	LUER FRIEDMAN plier fine jaws, 13cm	591.00
=8	MOSQUITO haemostatic forceps curved - 12cm	724.01
8	HALSTEAD-MOSQUITO Haemostatic forceps, straight - 12cm	723.00
8	HALSTEAD-MOSQUITO Haemostatic forceps, curved - 12cm	724.00
8	HALSTEAD-MOSQUITO Haemostatic forceps, curved - 12cm	726.00

601.03

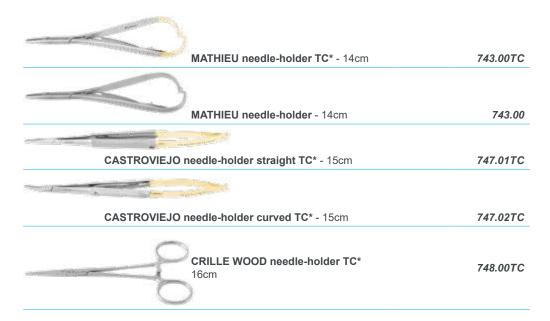
615.11

615.15

## **Forceps**



## **Needle-holders**



<sup>\*</sup> Tungsten carbide

## **Scalpels**

Scalpels

	n.4 BARD PARKER scalpel handle for disposable sterile blade with plastic shield safety lock	600.04
<	Sterile blade n.23 x1 for n.4 Bard Parker handle	615.23
<b>—</b> ⊴	жесно	
	XLStyle blade holder for easy grip and roll	610.00XL
_<	Acetour (i.em P	

Class I professional dental medical devices - CE - Manufacturer: PRODONT HOLLIGER ACTEON® Group - France

Sterile blade n.11 x100

Sterile blade n.15 x100

**Economic standard handle** 



# IMPLANTOLOGY INSTRUMENTS

Angulated convex osteotomes	234
Angulated concave osteotomes	235
Stop & assembly tool	236
Implantology cassette	236
Retractors	237
Scissors	238
Needle-holders	238
Mallet	239
Bone curette	239
Pilars instrument	239
Dr Roos periosteal elevator	240
Elevators	240
Surgical tweezers	241
Implant Remover kit	242





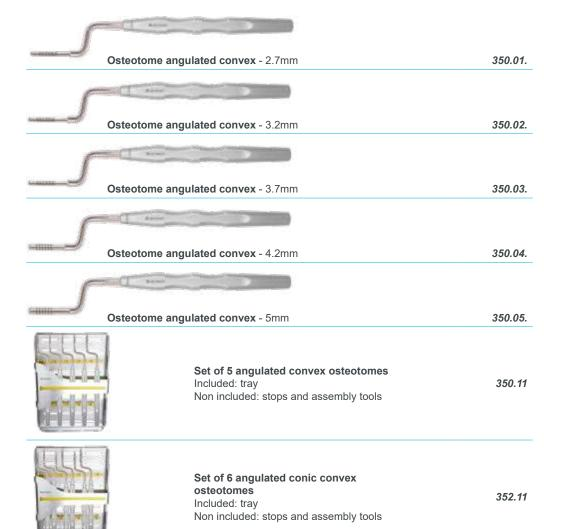




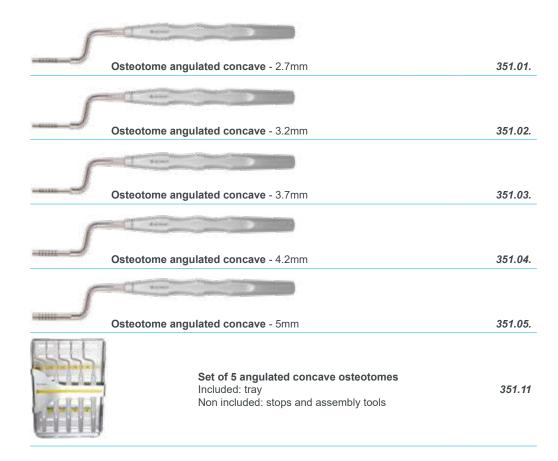


235

## **Angulated convex osteotomes**




## **Angulated concave osteotomes**



## Stop & assembly tool



## Implantology cassette



#### Implantology cassette

360XL

- Mirror handle
- College satin tweezers
- Adson tweezers
- n°6 Probe
- CK6 scaler
- Hemingway bone curette
- Scalpel handle
- H.E.İ. N°1 spatula
- Bone spoon
- Castroviejo needle-holder straight jaws
- Joseph scissors
- Contraangulated retractors
- · Luxator elevator
- Sterilization tray

## Retractors



FARABOEUF retractors - 12cm - x2

151.00

237



Contra-anguled retractor

151.03



**DAUTREY retractor** - 13cm

151.02



**DAUTREY retractor** - 14cm

151.01

## **Scissors**



LAGRANGE scissors TC\* - 11.5cm

636.00TC



CASTROVIEJO scissors TC\* Curved - 12cm

647.02TC



METZENBAUM scissors TC\* straight - 14cm

651.00TC



METZENBAUM scissors TC\* curved - 14cm

652.00TC

## **Needle-holders**



CASTROVIEJO needle-holder TC\* straight - 15cm

747.01TC



CASTROVIEJO needle-holder TC\* curved - 15cm

747.02TC

## **Mallet**



POLITZER teflon mallet - 18cm - 150g

213.02

## **Bone curette**



Drs Aubazac bone curette - XL Style handle

407.10XL

## **Pilars instrument**



Pilars instrument - Design handle

206.10D

<sup>\*</sup> Tungsten carbide

241

## **Dr Roos periosteal elevator**

## 3 IN 1 - ALL THE ADVANTAGES OF AN ELEVATOR, A RETRACTOR AND THE VISION OF AN EXCELLENT MIRROR!

- Retract soft tissues with osseous support
- The integrated mirror allows precise visual control of the surgical act during its realization



## **Elevators**

	BUD mini-elevator - 2-3mm - XLStyle handle	407.12XL
-	( )	
	MOLT elevator n.7 - 4.5-3.5mm - XLStyle handle (picture) MOLT elevator n.7 - 4.5-3.5mm - Design handle	407.07XL 407.07D
200		
	MOLT elevator n.8 - 5.5-4mm - XLStyle handle (picture) MOLT elevator n.8 - 5.5-4mm - Design handle	407.08XL 407.08D
	MOLT elevator n.9 - 7-5mm - XLStyle handle (picture) MOLT elevator n.9 - 7-5mm - Design handle	407.09XL 407.09D
	BENQUE elevator - Design handle - 4-6.5mm	407.01D
	PRITCHARD elevator - 4.4-12mm - XLStyle handle (picture) PRITCHARD elevator - 4.4-12mm - Design handle	407.03XL 407.03D
40-		
	HOURIGAN elevator - 4-4.3mm - XLStyle handle	407.04XL

## **Surgical tweezers**



Class I professional dental medical devices - CE - Manufacturer: PRODONT HOLLIGER ACTEON® Group - France



## implant remover



# Screw and implant extraction kit

 Less traumatizing in implant surgery, they minimize the osseous losses by avoiding bone drilling and surgery during the extraction of an implant.

 Both left and right extractors are screwed and unscrewed alternatively into the implant to gradually separate it from the bone.





#### **SCREW EXTRACTION**

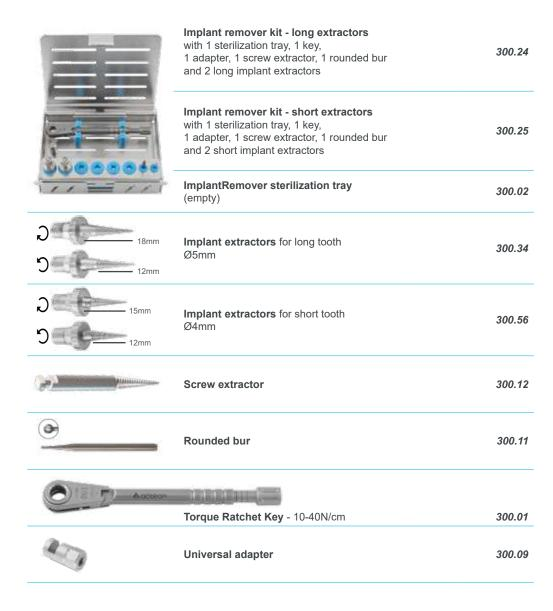
Broken screw removal may be caused by: Excessive tightening force Wear



#### IMPLANT EXTRACTION

Complications that may require an implant removal:

- No osteointegration / loss of osteointegration
- Positional anomalie of the implant
- Periimplantitis generating a bone loss



ACTEON® INSTRUMENTS 244 ACTEON® INSTRUMENTS 245

# **ORTHODONTIC INSTRUMENTS**

Alginate mixer 246

Pliers & orthodontic instruments 247













# Mixes all your alginates in 5 seconds without bubbles

- Ecological
- Simple
- Fast
- Hypoallergenic

## **WARRANTY: 18 MONTHS**

Weight: 18kg

Dimensions: 20x24x30cm

3055.00

Alginate mixer	
with 4 bowls, 1 dosing bottle, 1 spatula, 1 mixer	





Dosing bottle for alginate mixer	3055.03

Pliers Orthodontics 247

## **Pliers & orthodontic instruments**

	MALLOTHY plier - 12.5cm Wire and clasp bending pliers	877.00
	ANGLE plier - 12cm	876.00
	ADAMS plier - 12cm	875.00
	ADERER plier - 12cm jaw: 0.9mm	881.00
	Sharp-cutting plier - Side snippers	832.00
8	Crown scissors curved jaws, smooth - 9cm	811.00
9	Crown scissors straight jaws, smooth - 9cm	810.00
Satin orthodol with flat streake	ntic tweezers ed jaws for brackets	224.01.
	ntic tweezers e jaws for tubes	224.02.

## **ACCESSORIES**

Sterilization cassettes	250
Endodontic supports	251
Trays	251
Ultrasonic cleaners	252
Burners	253











Sterilization cassette Accessories 250 Endodontic supports & Trays Accessories 251

## **Sterilization cassettes**



**Easy clip tray** (empty) 180x136x30mm 8 instruments - Material: PSU 90g

233.30



Surgical cassette (empty)
285x192x37mm + 2 clips for scissors and needle-holder
233.20



ImplantRemover sterilization tray (empty) 300.02



Sterilization tray
for 3 photographic mirrors
or 2 photographic mirrors + 1 handle
(sold empty)

233.19



Stainless steel tray with silicone 8 locations - 180x130x25mm



Stainless steel tray with silicone 10 locations - 180x130x25mm

## **Endodontic supports**



**Green endodontic support** 8 locations

3121.10



**Blue endodontic support** 8 locations

3121.11

## **Trays**



Tray - 20x10cm Customize your trays with laser etching starting from 20 pcs.

233.10



Tray - 20x15cm Customize your trays with laser etching starting from 20 pcs.

233.15

- Hygienic Aluminum control panel
- Silent PEHD cover
- Stainless steel Structure / 2 years guarantee
- Waterproof switch



Ultrasonics cleaner 5L 280x180x260mm - Usable volume 3.2L	PH500N
Ultrasonics cleaner 5L - beaker 280x180x260mm - Usable volume 3.2L	PH500NB
Ultrasonics cleaner 5L - 20-60°C 280x180x260mm - Usable volume 3.2L	PH500CN
Ultrasonics cleaner 5L - 20-60°C - beaker 280x180x260mm - Usable volume 3.2L	PH500CNB

## protorch 4

Mini rechargeable gas torch

## PRECISE AND ADJUSTABLE FLAME

- 25ml
- Butane
- 1h20 autonomy
- 1300°C / 2372°F





PROTORCH 4 burner 20mB - 16.5th

FU31/0404



MINIFLAM gas cartridge - 400ml - x10

FU47-1603



AIRHOLY® warm air burner

FU37/2000R



# HYGIENE & DISINFECTION

RISKON I ROL® Disposable tips	258
SEPTOL® Aspiration	264
SEPTOL® Rotative	265
SEPTOL® Instruments enzymatic	266
SEPTOL® Empreinte	267
SEPTOL® Savon doux	268
SEPTOL® Spray	269







## METALLIC TIPS

## **DID YOU KNOW?**

It is impossible to clean correctly the inside of reusable tips due to the presence of biofilm.<sup>(1)</sup>



- Not effective cleaning of reusable tips in the long-term.
- Hygiene maintenance takes time between two patients.

With regard to cleaning and sterilization, disposable tips were found to be more acceptable in clinical use than metal tips.(1)

(1) M.Inger, V.Bennani, M.Farella, F.Bennani, RD.Cannon. Efficacy of air/water syringe tip sterilization. Australian Dental Journal 2014;59:87-92 - R. Puttaiah et al. Rationale for using single-use disposable air/water syringe tips. Compendium. 1999;20(11):1056-1069

## riskontrol

Disposable tips

## YOUR DAILY ROUTINE







- Save time & money
- Ensure your clinical protection
- Protect your patient
- Meet your expectations for your different procedures
- Easily reach difficult-to-access areas
- Avoid risk of ingestion

(2) ML Silva, M. Zumpe, J. Lespinasse, M. Aulois-Griot. Cost comparison of reusable and disposable air/water syringe tips in a large French teaching hospital. Swiss Dental Journal 2017

# universal solution

## Match with your air/water syringe

RISKONTROL® adapters are available for more than 150 types of dental chairs.









	Non-sterile orange/mandarine tips x 250	201 701
	Non-sterile grey/liquorice tips x 250	201 702
The state of the s	Non-sterile green/anise tips x 250	201 703
	Non-sterile purple/black currant tips x 250	201 704
	Non-sterile white/mint tips x 250	201 700



Protect entirely your air/water syringe thanks to the plastic sheath



Accrean

total protec

Non-sterile white tips x 100 - with plastic sheath	201 751
Non-sterile blue tips x 100 - with plastic sheath	201 750





	Non-sterile white tips x 250	201 664
	Non-sterile blue tips x 250	201 665
The street state of the st	Non-sterile yellow tips x 250	201 666
	Non-sterile green tips x 250	201 667
	Non-sterile pink tips x 250	201 668

Class I medical devices - CE - Manufacturer: PRODUITS DENTAIRES PIERRE ROLLAND - ACTEON® Group - France





Choose a totally sterile workflow



Sterile disposable tips x 96 - sterilized with ethylene oxide

201 770

Class Is medical device (GMED) - CE 0459 - Manufacturer: PRODUITS DENTAIRES PIERRE ROLLAND - ACTEON® Group - France

## Adapters for air/water syringe

The Riskontrol® range includes different adapters able to equip about a large number of dental chairs.

The adapters are delivered with 1 protective cap and, depending on the types, with a replacement O-ring to ensure optimal functioning of your syringe.

Contact your area dealer to determine the correct adapter for your dental chair.

200 195	ADEC NEW (NV)	200 205
200 158	CAS INOX (NV)	200 198
200 184	CASTELLINI V (NV)	200 163
200 197	D.C.I. (NV)	200 152
200 164	ENGLE (NV)	200 194
200 165	FA E2 (NV)	200 166
200 167	FA C2 (NV)	200 168
200 182	FLEX (NV)	200 169
200 149	KAVO C (NV)	200 171
200 157	KAVO E (NV)	200 172
	200 158 200 184 200 197 200 164 200 165 200 167 200 182 200 149	200 195 (NV)  200 158 CAS INOX (NV)  200 184 CASTELLINI V (NV)  200 197 D.C.I. (NV)  200 164 ENGLE (NV)  200 165 FA E2 (NV)  200 167 FA C2 (NV)  200 182 FLEX (NV)  200 149 KAVO C (NV)



Find the adapter that matches perfectly with your equipment in our adapters guide



Adapters guide

Cleaning / Disinfection Hygiene & Disinfection 264 Cleaning / Disinfection Hygiene & Disinfection 265

# **septol** aspiration

Cleaning and disinfection of suction systems in a dental environment.

### **Microbiological properties**

- Bactericidal\* according to EN 13727/EN 14561 in 15min, 1%.
- Yeasticidal\* according to EN 13624/EN 14562 in 15min, 1%.
- Tuberculocidal\* according to EN 14348/EN 14563 in 60min,1,6%.
- Active on enveloped viruses\* according to EN 14476/EN 17111 in 15min, 2%.

#### Instructions for use

Concentrated solution. Prime the associated pump before first use. Dilute at 2% (40ml for 2 litres of water). Rinse the suction system with the diluted solution and aspirate the diluted solution. To achieve efficacy, 15 minutes minimum are required. The solution can be left in the system overnight. To complete the treatment, fill the suction system with at least 1 litre of tap water and aspirate to rinse the suction system. Change the diluted solution at least once per day. Any prolonged exposure to a high temperature (> 35°C) may lead to a change in the colour without altering the antimicrobial performance. Scientific dossier (efficacy, compatibility, etc.) available on request.

Septol<sup>™</sup> Aspiration

5 liter-bottle with a 20cc dosing pump

268 297

Class IIa Medical device (GMED) - CE0459 - Manufacturer: DMD - France Distributed by: PRODUITS DENTAIRES PIERRE ROLLAND - ACTEON® Group - France

Available for sale until stock clearence



## **septol** rotative

Ready-to-use, detergent disinfectant solution for the treatment of burs, rotary and canal instruments prior to sterilisation.

#### **Microbiological properties**

- Bactericidal\* according to EN 13727/EN 14561 in 5min.
- Yeasticidal\* according to EN 13624/EN 14562 in 5min.
- Tuberculocidal\* according to EN 14348/EN 14563 in 60min.
- Active against enveloped viruses\* according to EN 14476/ EN 17111 in 15min.

#### Instructions for use

Ready-to-use solution. Pour Septol™ Rotative into a dip

tank. Do not dilute. Totally immerse the instruments into the solution, cover and leave to soak. Comply with the minimum contact time of 5 minutes. Remove the instruments from the solution. Thoroughly rinse treated medical devices with tap water to remove all traces of product and organic soiling. Properly dry the instruments and prepare them for sterilisation. Replace the solution as soon as it is visibly soiled and at least once per day to maintain the effectiveness of the product.

Scientific dossier (efficacy, compatibility, etc.) available on request.

Septol™ Rotative

268 305

2 liter-bottle

Septol™ Rotative immersion tank

268 326

Class IIb Medical device (GMED) - CE0459 - Manufacturer: Laboratoires Anios - France Distributed by: PRODUITS DENTAIRES PIERRE ROLLAND - ACTEON® Group - France

Available for sale until stock clearence



<sup>\*</sup> dirt conditions

<sup>\*</sup> dirt condition

Cleaning / Disinfection Hygiene & Disinfection 266 Cleaning / Disinfection Hygiene & Disinfection

# septol instruments enzymatic

Cleaning and disinfection of dental instrumentation before sterilisation



### Microbiological properties

- Bactericidal\* according to EN 13727/EN 14561 in 5min, 0.5%.
- Yeasticidal\* according to EN 13624/EN 14562 in 5min, 0.5%.
- Active on enveloped viruses\* according to EN 14476/EN 17111 in 15min, 0.5%.

#### Instructions for use

Concentrated solution. Use for soaking and ultra-sonic bath at a required solution, respecting the minimum contact time. Totally immerse the medical device. Keep the soaking bath covered during the contact time. Brush if visible soiling is present. Thoroughly rinse treated medical devices with tap water to remove all traces of product and organic soiling. Replace the solution as soon as it is visibly soiled and at least once per day to maintain the effectiveness of the product.

Scientific dossier (efficacy, compatibility, etc.) available on request.

#### Septol™ Instruments Enzymatic

1 liter-bottle with a dosing pump

268 291

#### Septol™ Instruments Enzymatic immersion tank

268 375

Class IIb Medical device (GMED) - CE0459 - Manufacturer: Laboratoires Anios - France Distributed by: PRODUITS DENTAIRES PIERRE ROLLAND - ACTEON® Group - France

Available for sale until stock clearence

# **septol** empreinte

### **Concentrate disinfectant liquid for impressions**

SEPTOL™ Empreintes is an aldehyde-free concentrated disinfectant with a wide range of action prepared and tested in compliance with new harmonised European disinfection regulations. SEPTOL™ Empreintes has been designed for



267

high-level, rapid disinfection of impressions (addition and condensation), in silicone, alginate, polyether and polysulphur: the impressions remain unaltered, have no significant dimensional change and are compatible with plasters.

#### Use

Immediately after taking the impression, rince the impression under running water for 30 seconds. Inspect the impression to make sure that all visible contamination has been removed. In case of visible contamination repeat rinsing. Place the impression for 10 minutes in a 1% solution bath of SEPTOL™ Empreintes to be added to every litre of water). Remove the impression from the bath and rinse it thoroughly. Follow recommended immersion times as suggested. Replace the disinfectant solution every day, and in any case never disinfect more than 40 impressions with the same salution, in the day. Replace solutions immediately if there is visible contamination (blood, saliva or organis tissue) and/or if the colour/odour of the disinfectant solution changes, as this may interfere with its disinfectant action. Unused disinfectant solutions will remain stable for 7 days if stored in a sealed plastic container (HDPE, GPPS, ABS, PP and PMMA) away from light and heat.

## Range of action

Efficacy (microorganisms)	Reference standard	Concentration	Reaction time (minutes)
Bactericidal (S.aureus, P.aeruginosa, E.hirae)	EN 13727	1%	10
Yeasticidal (C.albicans)	EN 13624	1%	10
Tuberculocidal (M.terrae)	EN 14348	1%	10
Virucidal against enveloped viruses including HIV, HBV, HCV	EN 14476	1%	10

Septol™ Empreintes
1 liter-bottle
268 322

Septol™ Empreintes immersion tank 268 325

Class IIa medical device (GMED) - CE 0459 - Manufacturer: PRODUITS DENTAIRES PIERRE ROLLAND - ACTEON® Group - France

Available for sale until stock clearence

<sup>\*</sup> dirt conditions

Cleaning / Disinfection Hygiene & Disinfection 268 Cleaning / Disinfection Hygiene & Disinfection 269

septol

savon do: x

# **septol** savon doux

#### **Gentle Hand Wash**

Recommended for frequent hand hygiene.

pH neutral formulation enriched with moisturizing glycerine and emollients.

Dermatologically tested. Suitable for sensitive skin.



<sup>\*</sup>Accessories available separately

Available for sale until stock clearence



## **septol** spray

Disinfection of previously cleaned, nonimmersible, non-invasive, alcohol-resistant medical devices

## **Microbiological properties**

Ready to use solution.

- Bactericide in 5min, 20°C (EN 13727, EN 13697).
- Active against MRSA in 5min, 20°C (EN 13727).
- Yeasticide in 5min, 20°C (EN 13624, EN 13697).
- Mycobactericide in 15min, 20°C (EN 14348).
- Fungicide in 15min, 20°C (EN 13624, EN 13697).
- Active in accordance with EN 14476 in 1min, 20°C, against HIV-1, PRV (surrogate of HBV), BVDV (surrogate of HCV), Vaccinia virus, Herpesvirus.

#### Instructions for use

Ready to-use solution for professional use. Use on previously cleaned medical devices (MD). Spray on the areas to be treated until they are totally moistened. Apply in sufficient quantity (6ml/m², i.e. approx. 10 sprays). Make sure thatthe MD remain damp throughout the period of action. Respect the indicated contact time for the required antimicrobial activity. Thoroughly rinse the treated areas intended to come into contact with skin with tap water. For the frequency of use, refer to the hygiene plan in place. Remarks: Before application, check compatibility of the surfaces treated with alcohol. Electrical devices being disinfected must be switched off. Scientific dossier (efficacy, compatibility, etc.) available on request

<b>Septol™ Spray</b> 750 ml with a foaming spray	268 301
Septol™ Spray	268 300

Class IIa Medical device (GMED) - CE0459 - Manufacturer: Laboratoires Anios - France Distributed by: PRODUITS DENTAIRES PIERRE ROLLAND - ACTEON® Group - France

Available for sale until stock clearence

5 liter-bottle with tap



This product is covered by the regulation on cosmetics products

# PROSTHETICS & RESTORATIVE

**PRALG'X™** 

**EXPASYL™ / EXPASYL™ EXACT** 272 CAV-hycal<sup>™</sup> 276 **COOLSIN**<sup>™</sup> plus 276 PR SCELL™ Glass-ionomer 277 PR BOND™ 277 PR ETCH™ 278 QUICK'N POST™ 279 **KITE SURF™** 280 **CHROMALG'X™** 284 ORTHOFAST™ 284

285



# **Enhance your impression accuracy**





## **A TRIPLE ACTION**

1 ASTRINGENT EFFECT

helps to completely dry the sulcus with no blood or fluids.

2 OPEN THE SULCUS

effectively with no pain or damage to tissues thanks to the viscosity carefully calculated with our clinical expertise.

3 PRESERVE EPITHELIAL ATTACHMENT\*

for a reduced risk of gingival recession and bone resorption.

\* Canula must not be inserted into the sulcu

#### **EXPASYL™ PASTE USED BY EXPERTS**

97% of Expasyl™ paste users **would recommend** this product to a colleague\*\*

93% of Expasyl™ paste users say that **the sulcular** opening obtained with the product **is ideal** for impression taking\*\*

of Expasyl™ paste users find that the application is very easy\*\*

## WHY CHOOSE EXPASYL™ RETRACTION PASTE?

Compared to traditional cords, Expasyl™ paste preserves gingival tissues and epithelial attachment.<sup>(1)</sup>

Expasyl™ paste generates pressure 1.7 to 9.2 times greater than other retraction paste available on the market. (2)

# ENSURE COMPLETE SUCCESS OF YOUR PROSTHETIC RESTORATIONS



Expasyl™/ Expasyl™ Exact

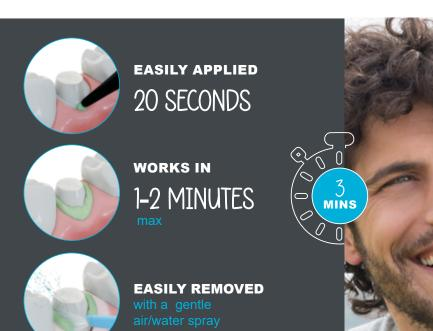




Dr Erwan BOULIC Dentist - France

Expasyl™ paste allows full access to emergence profile to guarantee the most natural finish

## ATRAUMATIC SULCULAR OPENING



<sup>(1)</sup> Bennani V, Aarts JM, He LH. A comparison of pressure generated by cordless gingival displacement techniques. J Prosthet Dent. 2012 June;107(6):388-92.

<sup>(2)</sup> Klettle T, Schulte C. Force required to displace Pastes and gels for Gingival retraction. 2012 AADR Annual Meeting (Tampa, Florida) – Poster Session ID 1364.

Prosthetics & Restorative 274



Gingival retraction



Expasyl™ Exact x 50 261 011

Expasyl™ Exact x 20 261 010

Universal applicator gun 260 920

## expasyl



Expasyl™ Minikit
with 6 capsules + 12 straight cannulas
+ 1 applicator

294 100



Capsules, strawberry flavour x 20 261 001

**Capsules** x 20 **261 030** 



Pre-bent cannulas x 40 261 045

**Pre-bent cannulas** x 100 **261 015** 




Straight cannulas x 40 261 040

Straight cannulas x 100 261 005



Manual applicator 260 900



Sealing, Etching, Bonding Prosthetics & Restorative 276 Sealing, Etching, Bonding Prosthetics & Restorative 277

## cav-hycal

## Light-curing, radiopaque one-component material containing calcium hydroxide

#### Indications

Indirect pulp capping
Lining under all filling materials

#### **Advantages**

- Effective protection of the pulp
- Ready-to-use one-component material
- · Time-saving light-curing and direct application from the syringe
- · High level of acid-resistance, protection when applying the total-etch technique
- Supports the formation of tertiary dentine

## CAV-Hycal<sup>™</sup>

2 x 2ml syringes and 20 disposable tips

213 876

Class IIa medical device (MEDCERT) - CE 0482 - Manufacturer: MP Medical Product - Germany Distributed by: PRODUITS DENTAIRES PIERRE ROLLAND - ACTEON® Group - France

## coolsin plus

## Self-cure resin for temporary bridges and crowns

#### Indication

Temporary crowns and bridges

#### **Properties**

- Natural and aesthetic shades
- Flexural strength > 100 MPa
- Very thin oxygen inhibition layer
- Easy finishing & polishing

COOLSIN™ Plus

1 double cartridge of 50ml, 10 single-use mixing tips

201 070

COOLSIN<sup>™</sup> Plus mixing tips x 100

200 073

Class IIa medical device (TUV Rheinland) - CE 0197 - Manufacturer: G-Pharma - France Distributed by: PRODUITS DENTAIRES PIERRE ROLLAND - ACTEON® Group - France



## **pr scell** glass ionomer

#### Cementation of crowns, bridges and inlays

### **Properties**

- Excellent handling properties
- Low film thickness
- · Less moisture sensitivity during the initial setting stage
- Prolonged working time
- · It releases fluoride
- Radiopaque

Complies with ISO 9917-1

"Dentistry - Water-based cements - Part 1: Powder/liquid acid-base cements"

### Composition

- Powder: fluoroaluminosilicate glass, excipients
- Liquid: acrylic acid and tricarboxylic acid copolymers, excipients

#### PR SCELL™ Glass-Ionomer

15g of powder, 8ml of liquid, 1 powder spoon

213 770

Class IIa medical device (GMED) - CE 0459 - Manufacturer: PRODUITS DENTAIRES PIERRE ROLLAND - ACTEON® Group - France

Available for sale until stock clearence

## pr bond

### Light & dual-cure desensitizing bonding system

## **Properties**

- Light & dual cure: Used alone, Part A is a light-cure bonding.
   When mixed with Part B (activator), the bonding system become dual-curing
- Shear strength: ~ 13 Mpa
- · No post-operative sensitivity

PR BOND™

2 bottles of liquid (5ml adhesive + 5ml catalyst)

200 948







Sealing, Etching, Bonding Prosthetics & Restorative 278 Sealing, Etching, Bonding Prosthetics & Restorative 279

## pr etch

## Etching gel for the surface treatment of enamel and dentin

## **Properties**

- Thixotropic gel: remains in place on the tooth but rinses off easily and quickly, without leaving residues
- Blue color for a good contrast

## Composition

38% phosphoric acid

#### PR ETCH™

4 x 1.5g syringe of gel, 10 disposal needle tips applicators

200 322

pretch

Class IIa medical device (TUV Rheinland) - CE 0197 - Manufacturer: G-Pharma - France Distributed by: PRODUITS DENTAIRES PIERRE ROLLAND - ACTEON® Group - France



## quick'n post

## Glass fiber endodontic posts and drills

#### Indication

Posts for dental reconstruction, particularly for teeth with little or no remaining crown tissue

### **Properties**

- Translucent glass fiber
- Conical-cylindrical shape respecting the shape of the root canal
- · Highly resistant: modulus of elasticity similar to dentin
- · Retentive surface: highly adhesion with cements
- Radiopaque
- Biocompatible
- Single use [posts]
- · Easy to identify thanks to its coloured central axis
- Easy to remove, if clinically required, its coloured soft micro-fiber filament permits to guide instruments for drilling it

#### Composition

- Post: composite reinforced with glass fiber (≈ 70% in vol) in an epoxy resin matrix
- · Drill: stainless steel

QUICK'N POST™ Kit: 15 posts (Size 1 x5, size 2 x5, size 3 x5) + 3 drills				251 185			
-		Posts size 0 x 10 inferior incisors (refill only)				251 189	
		Posts size 1 x 10 inferior incisors and first superi	or premola	ars			251 186
	6%	Posts size 2 x 10 inferior incisors and first superior premolars			251 187		
		Posts size 3 x 10 inferior incisors and first superior premolars			251 188		
Drill size 0 x 1				251 181			
Drill size 1 x 1			251 182				
	Drill size 2 x 1				251 183		
		Drill size 3 x 1					251 184
	QUICK'N P	POST SIZE (mm)	0	1	2	3	
	<b>MAXIMUM DIAMETER</b> 1.20 1.40 1.60 1.80						
	MINIMUM	DIAMETER	0.70	0.80	0.80	0.90	

0.04

0.05

0.066



CONICITY (%)

LENGHT



0.08

19

Impression material Prosthetics & Restorative 280 Impression material Prosthetics & Restorative 281

## kite surf putty soft

### Addition silicone for precision impressions

#### Indication

Dual mixture impression (1 step), wash technique impression (2 steps) or triple viscosity impression

## **Properties**

- Hydrophilic
- High viscosity
- Time management (snap-set effect)
- Bubble gum flavour

## Kite Surf™ Putty Soft Normal Setting(1)

1 x 300ml jar of base, 1 x 300ml jar of catalyst, 2 spoons

281 100

Composition

Polyvinylsiloxane,

silica, excipients

#### Kite Surf™ Putty Soft Fast Setting(1)

1 x 300ml jar of base, 1 x 300ml jar of catalyst, 2 spoons

281 300



#### Addition silicone for precision impressions

#### Indication

Dual mixture impression (1 step), wash technique impression (2 steps) or triple viscosity impression

## **Properties**

- Hydrophilic
- High viscosity
- · Time management (snap-set effect)
- Bubble gum flavour
- Cartridges compatible with the most common mixing machines

#### Kite Surf™ Putty Soft XL Normal Setting(1)

2 x 380ml XL cartridges (base and catalyst); 20 mixing tips and 2 locking rings

## Kite Surf™ Putty Soft XL Fast Setting(1)

2 x 380ml XL cartridges (base and catalyst); 20 mixing tips and 2 locking rings

Kite Surf™ XL mixing tips<sup>(2)</sup> x 50 281 524



#### Composition

Polyvinylsiloxane, silica, excipients

270 004

## kite surf heavy xL

## Addition silicone for precision impressions

#### Indication

For filling impression trays when using the double-mixing technique **Properties** 

- · Heavy bodied consistency, fast setting
- · Cartridges compatible with the most common mixing machines

### Kite Surf<sup>™</sup> Heavy XL<sup>(1)</sup>

2 x 380ml XL cartridges (base and catalyst); 20 mixing tips and 2 locking rings

Kite Surf™ XL mixing tips<sup>(2)</sup> x 50



excipients

## **Composition**Polyvinylsiloxane, silica, catalyst,

270 005

281 524

## kite surf regular

## **Addition silicone for precision impressions**

#### Indication

- Corrective impression in the dual mixture technique (suitable for injection)
- Single-phase impression with individual impression carrier

## **Properties**

- Medium viscosity
- Total setting time: 5min 30s



# Composition Polyvinylsiloxane, silica, catalyst, excipients

Kite Surf™ Regular Normal Setting <sup>(1)</sup> 2 x 50ml cartridges (base and catalyst) and 12 mixing tips	281 380
Kite Surf™ Regular mixing tips <sup>(2)</sup> x 48	281 542
Kite Surf™ oral tips <sup>(2)</sup> x 96	281 538
Kite Surf™ applicator <sup>(2)</sup>	281 532

(1) Class I medical devices - CE - Manufacturer: PRODUITS DENTAIRES PIERRE ROLLAND - ACTEON® Group - France (2) Class I medical devices - CE - Manufacturer: PHASE - Italy - Distributed by: PRODUITS DENTAIRES PIERRE ROLLAND - ACTEON® Group - France

Impression material Prosthetics & Restorative 282 Impression material Prosthetics & Restorative 283

## kite surf basic light

## Addition silicone for high precision impressions

#### Indication

Dual mixture impression (1 step), wash technique impression (2 steps)

## **Properties**

- High hydrophily
- Low viscosity
- Time management (snap-set effect)
- Bubble gum flavour



## Composition

Polyvinylsiloxane, silica, catalyst, excipients

Kite Surf <sup>™</sup> Basic Light Normal Setting <sup>(1)</sup> 2 x 50ml cartridges (base and catalyst) and 12 mixing tips	281 375
Kite Surf <sup>™</sup> Basic Light Fast Setting <sup>(1)</sup> 2 x 50ml cartridges (base and catalyst) and 12 mixing tips	281 370
Kite Surf <sup>™</sup> mixing tips <sup>(2)</sup> x 48	281 537
Kite Surf <sup>™</sup> oral tips <sup>(2)</sup> x 96	281 538
Kite Surf <sup>™</sup> applicator <sup>(2)</sup>	281 532

<sup>(1)</sup> Class I medical devices - CE - Manufacturer: PRODUITS DENTAIRES PIERRE ROLLAND - ACTEON® Group - France
(2) Class I medical devices - CE - Manufacturer: PHASE - Italy - Distributed by: PRODUITS DENTAIRES PIERRE ROLLAND - ACTEON®

## kite surf light

## Addition silicone for high precision impressions

#### Indication

Dual mixture impression (1 step), wash technique impression (2 steps)

## **Properties**

- High hydrophily
- · Low viscosity very fluid consistency
- Time management (snap-set effect)
- Bubble gum flavour

-	
Kite Surf <sup>™</sup> Light Normal Setting <sup>(1)</sup> 2 x 50ml cartridges (base and catalyst) and 12 mixing tips	281 150
Kite Surf <sup>™</sup> Light Fast Setting <sup>(1)</sup> 2 x 50ml cartridges (base and catalyst) and 12 mixing tips	281 350
Kite Surf <sup>™</sup> mixing tips <sup>(2)</sup> x 48	281 537
Kite Surf <sup>™</sup> oral tips <sup>(2)</sup> x 96	281 538
Kite Surf™ applicator <sup>(2)</sup>	281 532

## kite surf occlusion

## Bite registration material

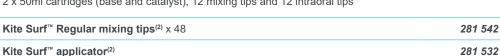
#### Indication

Bite registration material based (addition curing silicone)

#### **Properties**

- Colour: yellow
- Fast setting
- High viscosity
- Easy to use (thixotropic)
- Easy to remove
- High final hardness
- High dimensional stability

## **Kite Surf™ Occlusion**<sup>(1)</sup> 2 x 50ml cartridges (base and catalyst), 12 mixing tips and 12 intraoral tips





## Composition

Polyvinylsiloxane, silica, catalyst, excipients



## Composition

Polyvinylsiloxane, silicone dioxide, excipients

281 175

<sup>(2)</sup> Class I medical devices - CE - Manufacturer: PHASE - Italy - Distributed by: PRODUITS DENTAIRES PIERRE ROLLAND - ACTEON Group - France

Impression material Prosthetics & Restorative 284 Impression material Prosthetics & Restorative 285

chromotyx

## chromalg'x

**Alginate-based impression material** 

#### Indication

Dental impressions

## **Properties**

- · Chromatic alginate: its color changes according to the progression of setting reaction
- · Blue color, Raspberry flavour
- · Setting time: 2min 20s to 2min 40s
- Complies with Standard ISO 1563: Alginate-based dental impression

## Composition

Alginate salts, Mineral charge, Colouring agents and food flavourings

 ROMALG´X™ ox containing 2 x 500g bags, powder and water dosing system	263 617
 ROMALG´X <sup>™</sup> ECO xx, 12 x 500g bags, powder and water dosing system	263 618
 ROMALG´X <sup>™</sup> CLINIC 500g bags, powder and water dosing system	263 619

Class I medical devices - CE - Manufacturer: PRODUITS DENTAIRES PIERRE ROLLAND - ACTEON® Group - France

## orthofast

**Alginate-based impression material** 

#### Indication

**Dental impressions** 

### **Properties**

- Very short setting time, specially for orthodontics: 1 min 40s to 2min
- Orange colour, Apricot flavour
- Complies with Standard ISO 1563: Alginate-based dental impression

#### Composition

Alginate salts, Mineral charge, Colouring agents and food flavourings

ORTHOFAST™ 1 box containing 2 x 500g bags, powder and water dosing system	263 621
ORTHOFAST™ ECO 1 box, 12 x 500g bags, powder and water dosing system	263 622
ORTHOFAST™ CLINIC 24 x 500g bags, powder and water dosing system	263 623





**Alginate-based impression material** 

#### Indication

Dental impressions

## **Properties**


- High resistant alginate
- · Setting time: 2min 10s to 2min 30s
- · Green colour, Mint flavour
- Complies with Standard ISO 1563: Alginate-based dental impression

#### Composition

Alginate salts, Mineral charge, Colouring agents and food flavourings

PRALG'X <sup>™</sup> 1 box containing 2 x 500g bags, powder and water dosing system	263 614
PRALG'X™ ECO 1 box, 12 x 500g bags, powder and water dosing system	263 615
PRALG'X™ CLINIC 24 x 500g bags, powder and water dosing system	263 616

Class I medical devices - CE - Manufacturer: PRODUITS DENTAIRES PIERRE ROLLAND - ACTEON® Group - France



PHARMA & SPECIALTY CONSUMABLES 286 PHARMA & SPECIALTY CONSUMABLES 287

# PROPHYLAXIS & PERIODONTICS

Curodont Repair	288
AIR-N-GO® Classic powders	290
AIR-N-GO® Perio powder	290
Sitsalicine™	29









288

# Reverse the irreversible with Curodont™ Repair

Curodont™ Repair is a unique biomimetic system to arrest and reverse early caries through Guided Enamel Regeneration.

Prophylaxis & Periodontics





#### **EFFICACY**

93% arrest and regression



#### **FAST APPLICATION**

Application completed within 5-10 mins



#### **SATISFACTION**

80% of patients have a good experience\*



#### **PRODUCTIVITY**

Fast application product to perform more treatments



#### INNOVATION

Patented biomimetic P11-4 Monomer-Peptide formulation

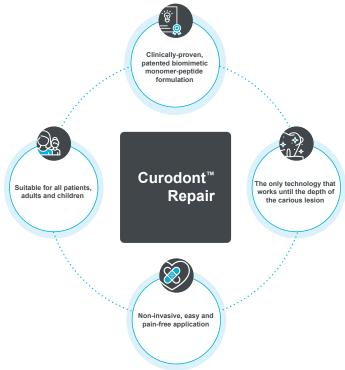


#### **SAFETY**

Non-invasive and pain-free treatment

\*practitioners feedback

# The solution for initial caries



### · Reverses the progression of initial caries

- Regenerates enamel
- Deeply remineralizes
- Only one application per lesion, easy-to-use



**Visible Evidence** 

Curodont™ Repair

1 box of 10 applicators

200 125

Product sold exclusively in France

Class IIa medical device (SQS) - CE 1250 - Manufacturer : Credentis AG - Switzerland. Distributed by: PRODUITS DENTAIRES PIERRE ROLLAND - ACTEON® Group - France Polishing powders Prophylaxis & Periodontics 290

# air-n-go classic



#### Polishing powders - Sodium bicarbonate-based (≈ 76µm)

- Complete range of active supra-gingival powders which meet any patients' preferences
- Scrupulous cleaning giving instant results
- Action of removing coloured stains and bacterial plaque, even in areas that are difficult to access
- · Better patient comfort: gentle and efficient with limited bleeding during treatment
- 5 fresh flavours based on 100% natural aromas or essential oils

#### AIR-N-GO® "CLASSIC" powder(1) - 4 bottles (250g)

Peppermint	F10250
Lemon	F10251
Raspberry	F10252
Cola	F10253
Neutral	F10254
4 Flavors (Peppermint, Lemon, Rapsberry and Cola)	F10255

# air-n-go perio



#### Polishing powders - Natural glycine-based (≈ 25µm)

- Exclusive use for sub-gingival treatments as a complement to the initial therapy
- Low abrasiveness preserving the treated surfaces (teeth and implants) and the most fragile anatomical areas
- Prevents the progression of the sub-gingival biofilm
- · Multiple advantages with unique properties:
  - Plaque removal: during periodontal maintenance on exposed root surfaces without sacrificing substance
  - Reduction of the bacterial load in the periodontal pockets

#### AIR-N-GO® "PERIO" powder(2)

3 bottles (160g)

F10270



<sup>(2)</sup> Powder for subgingival treatment of periodontitis and peri-implantitis - Class IIa medical device - (GMED) - CE 0459 - Manufacturer: SATELEC® - ACTEON® Group - France

#### Polishing paste Prophylaxis & Periodontics

# sitsalicine

#### Polishing teeth after scaling

#### **Properties**

Silica is a mildly abrasive powder which gives the paste its polishing properties, eliminating the micro-roughness that is present after scaling, without damaging the enamel or gums. A flavouring compound gives its pleasant, refreshing taste.

A havouring compound gives its pleasant, refreshing taste.

Sitsalicine™
60g tube

Class IIa medical device (GMED) - CE 0459 - Manufacturer: PRODUITS DENTAIRES PIERRE ROLLAND - ACTEON® Group - France





sitsalicine

sitsalicine

PHARMA & SPECIALTY CONSUMABLES 292 PHARMA & SPECIALTY CONSUMABLES 293

# **ENDODONTICS**

IrriFiex®	294
SALVIZOL™ E.D.T.A.	296
MTA* CAPS	297
HYCAL™	297
Cortisomol <sup>™</sup> SP kit	298
Eugenol Pur	298
Sealite <sup>™</sup> Regular kit	299
Cimavit™	299
Cimavit <sup>™</sup> Photo	300
Desocclusol <sup>™</sup> Orange	300









<sup>\*</sup> Mineral Trioxide Aggregate

# Flexibility and Precision. Easy root canal irrigation.

### **FLEXIBILITY**

Unlike conventional metal needles, IrriFlex® is made of a soft polypropylene body which is dentin friendly and that can easily adapt to complex root canal anatomy, go as close to the apex and irrigate areas once impossible to reach.

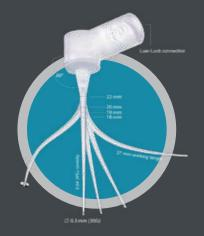
### **EFFICIENCY**

IrriFlex® design encompasses 2-side vents back to back at the tip to deliver balanced lateral irrigation and a tapered shape to match root canal preparation and increase shear stress along the root canal walls.

The result is enhanced cleaning and irrigation for an improved removal of residues such as debris, smear layer and biofilm.

### COMFORT

The unique design of IrriFlex® provides an exceptional glide in the root canal and improves accessibility. Combining a unique 2-side vent pattern with a tapered shape, that makes solution delivery remarkably effortless.



# Flexible needle for advanced root canal irrigation

The IrriFlex® flexible needle ensures safe. effective and complete irrigation of the root canal to improve the removal of residues such as debris, smear layer and biofilm in areas that cannot be reached with conventional metal needles.\*

4 Irriflex, une canule de conception innovante pour l'irrigation canalaire avancée. Dental Tribune France. 2019 March

IrriFlex®

IrriFlex® offers the benefit of being able to be inserted very deeply into the most curved root canals without the risk of extrusion into the periapex. Mounted on a 5 ml Luer-Lock syringe, the orientation of the lateral openings located on the same plane 0.5 mm from its end creates useful shear stress forces to eliminate the smear layer and disorganize bacterial biofilms from the root canal walls.

Prof. Pierre Machtou



IrriFlex® 1 box of 40 flexible needles

21401-001

Irrigation Endodontics 296 Root filling Endodontics 297

## salvizol E.D.T.A

#### **Root canal irrigant**

#### **Properties**

Thanks to its chelating properties, SALVIZOL™ E.D.T.A. dissolves the mineralizing screen, facilitating removal of the smear layer. It contains a quaternary ammonium salt to efficiently wet the dentin wall and produce a foam, thus avoiding apical sedimentation of debris.


When used in combination with sodium hypochlorite (NaClO), SALVIZOL™ E.D.T.A. makes it possible to obtain clean dentin walls and satisfactory opening of the tubules, so that the canal can then be optimally obturated.

#### Composition

Edetic acid: 8g/100g under dihemipotassium salt form, excipients

SALVIZOL™ E.D.T.A. 250ml bottle 266 115

Class IIa medical device (GMED) - CE 0459 - Manufacturer: PRODUITS DENTAIRES PIERRE ROLLAND - ACTEON® Group - France



# **MTA** caps

#### **Endodontic repair cement**

#### **Indications**

- Root end filling (retrograde)
- Repair of root perforations during root canal therapy
- Pulp capping
- Root end filling (orthograde)

#### **Properties**

- Biocompatible
- · Barrier impervious to bacteria and fluids
- Radiopaque
- Easy to use
- Delivered under single-use capsules

#### MTA\* CAPS(1)

1 aluminium bag with 2 pre-proportioned 0.3g-capsules

251 170

#### MTA\* Appli caps(2)

213 675

(1) Class IIa medical device (MEDCERT) - CE 0482

(2) Class I medical device - CE

Manufacturer: First Scientific Dental GmbH - Germany

Distributed by: PRODUITS DENTAIRES PIERRE ROLLAND - ACTEON® Group - France

\* Mineral Trioxide Aggregate

# hycal

#### Ready-to-use calcium hydroxide paste

#### **Indications**

Hycal<sup>™</sup> is a calcium hydroxide paste indicated for application:

- Direct capping when pulp opened or after pulpotomy.
- Indirect capping for treatment of deep caries.
- · Lining of cavities to prevent exposure to acid media when using cements
- Temporary filling of root-canals.

#### **Properties**

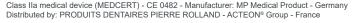
- Product ready to use.
- High pH (>12.5)
- Effective protection of the pulp.
- Formation of tertiary dentin.
- · Radio-opaque.

#### HYCAL™

1 x 2ml syringe and 5 additional bended application cannulas

259 314





Root filling **Endodontics** 298 Root filling **Endodontics** 299

# cortisomol sp

#### Powder for permanent sealing cement for root canals

#### **Properties**

Permanent root canal sealing allows the tooth to remain functional. The presence of prednisolone acetate (steroidal anti-inflammatory) may help to reduce post-operative pain following endodontic treatment..

In addition, Cortisomol™ SP powder is radiopaque and, although without any colouring agent, its colour makes the canal entry easily visible.

The cement produced must be used in combination with pure eugenol and gutta-percha cones.

#### Composition

Prednisolone acetate 1.1%; Diiodothymol; Zinc oxide; Barium sulphate; Magnesium stearate; zinc acetate; Silica, colloidal anhydrous; s.g. 100g.

Cortisomol™ SP kit

Jar containing 23g of powder<sup>(1)</sup>; 1 spoon<sup>(2)</sup>

221 606

cortisomolso

(1) Class III medical device (GMED) - CE 0459

(2) Class I medical device - CE

Manufacturer: PRODUITS DENTAIRES PIERRE ROLLAND - ACTEON® Group - France

# eugenol

#### Liquid for zinc-oxide based cement

#### **Properties**

The eugenol confronted with bivalent metallic ions (Zn2+) forms a chelate: chemopolymerization. To be used with Cortisomol™ SP.

Composition Eugenol 100%

**Eugenol Pur** 234 110 60ml bottle

Class IIa medical device (GMED) - CE 0459 - Manufacturer: PRODUITS DENTAIRES PIERRE ROLLAND - ACTEON® Group - France



# sealite regular

#### Powder and liquid for permanent sealing cement for root canals

#### **Properties**

Cement allows the tooth to remain functional.

- · Cement that spreads completely into canals
- Very thin film thickness
- · Very low disintegration
- · Easy to handle: adequate working time, with a setting time that allows placement of gutta cones regardless of the method used
- Radiopaque
- Homogeneous consistency

In compliance with ISO 6876

Must be used with gutta percha cones.

#### Composition

- Sealite™ Regular powder: Diiodothymol Zinc oxide Radio-opacifier Excipients
- Sealite™ Liquide: Eugenol Excipients

#### Sealite<sup>™</sup> Regular kit

25g of Sealite<sup>™</sup> Regular Powder<sup>(1)</sup>, 10ml of Sealite<sup>™</sup> Liquide<sup>(1)</sup>, 1 spoon<sup>(2)</sup>, 1 dropper<sup>(2)</sup>

266 264

Sealite<sup>™</sup> Liquide<sup>(1)</sup> 10ml (refill)

266 267

- (1) Class IIa medical devices (GMED) CE 0459
- (2) Class I medical devices CE

Manufacturer: PRODUITS DENTAIRES PIERRE ROLLAND - ACTEON® Group - France

## cimavit

#### Zinc oxide-based temporary filling cement

#### **Properties**

- Ready-to-use (no mixing)
- Waterproof
- · Very good adherence to dentine
- · Immediate setting time in mouth
- Easy to remove (probe, excavator, ...)
- Pink colour for a good contrast









Filling & Retreatment Endodontics 300

# cimavit photo



#### **Light-curing filling material for temporary restorations**

#### **Indications**

- Temporary fillings
- Temporary sealing of cavities, especially in inlay / onlay technique

#### **Advantages**

- Easy to place easy to remove in one piece
- No damage to preparation boundaries
- · Time-saving and economical
- · Durable and saliva-proof
- Specifically useful in inlay / onlay technique

Cimavit<sup>™</sup> Photo 2 x 4g syringes 213 380

Class IIa medical device (MEDCERT) - CE 0482 - Manufacturer: MP Medical Product GmbH - Germany Distributed by: PRODUITS DENTAIRES PIERRE ROLLAND - ACTEON® Group - France

# desocclusol orange

# Solvent for eugenate root canal filling cements (zinc oxide/eugenol + gutta-percha)

#### **Properties**

Facilitates mechanically the removing of the fillings from the root-canal:

 High dissolving capacity of zinc-oxide / eugenol based cement and gutta percha

#### Composition

Orange essential oil

Desocclusol<sup>™</sup> Orange 226 022

14ml bottle






Class IIa medical device (GMed) - CE 0459 - Manufacturer: PRODUITS DENTAIRES PIERRE ROLLAND - ACTEON® Group - France

# ANESTHETICS & SURGERY

Primacaïne <sup>™</sup> Adrenaline	304
Xylorolland™ sans vasoconstricteur	307
Friljet™	307
Etik™ Collagene	308
HemostasyI™	309
Sterile dental needles	310
Dental silk sutures	31′







# Efficacy & safety for dental anesthesia

As per literature review over the last 10 years<sup>(1)</sup>, articaine has been researched the most and has the **highest efficacy** of amides used in dental local anesthesia.

(1) Efficacy of dental local anesthetics: A review, Nelly Badr, Johan Aps, J Dent Anesth Pain Med 2018 December; 18(6): 319-332



#### ARTICAINE HYDROCHLORIDE

- Local anesthetic with an amide function
- Interrupts the nerve impulse along the nerve fiber at the injection site

#### **EPINEPHRINE (ADRENALINE) TARTRATE**

- Delays the passage of articaine into the systemic circulation and maintains an active tissue concentration
- Little hemorrhagic operative field
- 2 concentrations of adrenaline are proposed: 1/100 000 or 1/200 000
   Primacaïne™ 1/100 000 is particularly adapted when procedures require a high ischemia



#### **EUROPEAN PHARMACEUTICAL MANUFACTURING**

Consistent production and quality process according to international quality standards:

- Raw materials compliant with European Pharmacopoeia
- Constant quality of the finished product
- Long-proven production process compliant to GMP\* in force

#### **ASEPTIC MANUFACTURING**

- Aseptic filling process
- Undegraded epinephrine (compared to final sterilization process)
- No pH variation for optimal efficiency
- Less potentially degradation products

#### **PRODUCT SAFETY**

Rigorous quality testing all along the manufacturing process.

Electronic optical control of all the cartridges:

- Maximum reliability
- Constant quality: 1 million cartridges inspected per day

<sup>\*</sup>Good Manufacturing Practice

Anesthetics Anesthetics & Surgery 306 Anesthetics Anesthetics & Surgery 307

# primacaine adrenaline 1/200000

Injectable solution for dental use. Articaine chlorhydrate - Epinephrine (adrenaline) tartrate.

#### Indication

Local or loco-regional anaesthesia in odonto-stomatological practice.

#### Its advantages

- Contains 4% Articaine Hydrochloride and 1/200,000 adrenaline
- · Less manufacturing stages: Faster manufacturing procedure making it possible to reduce the potential risks of oxidation of the adrenaline
- Sodium edetate-free
- Low Sulphite\* content: 0.85mg sodium metabisulphite per cartridge, i.e. 0.337mg/ml in equivalent SO<sub>2</sub>

Primacaïne™ Adrenaline 1/200 000

262 220 Box of 50 cartridges

Summary of product characteristics at the end of the catalogue.

This product is a medicinal product. Available only if registered by the National Competent Autorities.

Not available in UE except France

\* vasoconstrictor preservatives with antioxidant properties

# primacaine adrenaline 1/100000

Injectable solution for dental use. Articaine chlorhydrate - Epinephrine (adrenaline) tartrate.

#### Indication

Local or loco-regional anaesthesia in odonto-stomatological practice

This presentation is especially suitable for procedures requiring a high degree of ischaemia

#### Its advantages

- Contains 4% Articaine Hydrochloride and 1/100,000 adrenaline
- Less manufacturing stages: Faster manufacturing procedure making it possible to reduce the potential risks of oxidation of the adrenaline
- Sodium edetate-free
- Low Sulphite\* content: 0.85mg sodium metabisulphite per cartridge, i.e. 0.337mg/ml in equivalent SO<sub>2</sub>

#### Primacaïne™ Adrenaline 1/100 000

Box of 50 cartridges

262 215

Summary of product characteristics at the end of the catalogue.

This product is a medicinal product. Available only if registered by the National Competent Autorities.

Not available in UE except France

\* vasoconstrictor preservatives with antioxidant properties

# xylorolland sans vasoconstricteur



Injectable solution for dental use. Lidocaine chlorhydrate.

#### Indication

- Local or loco-regional anaesthesia in odonto-stomatological practice
- This preparation is particularly used when the use of a vasoconstrictor is not recommended

#### Its advantages

- · Contains 2% Lidocaine Hydrochloride
- Low sodium metabisulphite content: 0.15%

#### Xylorolland™ sans Vasoconstricteur

Box of 50 cartridges

291 462

Summary of product characteristics at the end of the catalogue. This product is a medicinal product. Available only if registered by the National Competent Autorities. Not available in UE except France

# friljet

#### Local cryoanaesthesia - Pulp vitality test (cold sensivity)

#### Indication

- Local cryoanaesthesia for short procedures: abscess incision, extraction of deciduous teeth, roots, pyorrheic teeth, desensitisation of the injection point
- Pulp vitality test: Lowering of the temperature of the dental enamel causes a stimulation of the dental pulp (slight pain) making it possible to check the vitality of the tooth tested.

#### **Properties**

The tetrafluoroethane contained in Friljet™ exerts an anaesthetic action by cooling: its fast evaporation from the surface to which it is applied causes a significant reduction of the temperature of this surface for several dozen of seconds. When the temperature reduction reaches the synaptic transmission threshold, surface anaesthesia occurs.

#### Friliet™

200g (171.5ml) bottle + cannula

239 803

Class IIa medical device (GMED) - CE 0459 - Manufacturer: PRODUITS DENTAIRES PIERRE ROLLAND - ACTEON® Group - France



This product induces a tissue temperature reduction down to - 25°C, and may cause tissue necrosis if the instructions for use

Routinely use FRILJET™ with the cannula.

Hemostasis Anesthetics & Surgery 308 Hemostasis Anesthetics & Surgery 309

# etik collagene



#### **Hemostatic surgical dressing**

#### **Properties**

Collagen is a fibrillar protein naturally present in all connective tissues.

Lyophilized collagen in cylindrical form displays hemostatic activity due to its adhesive power, liquid absorption and gelification properties.

The collagen cylinder moulds itself into the hemorrhagic surface where it adheres strongly upon mechanical compression, thus promoting the formation and maintenance of a platelet clot (coagulation).

The collagen cylinders are resorbable.

#### Composition

Native, non-denatured, lyophilized bovine collagen (mainly type I collagen): 100%. This device contains tissues of animal origin under regulation (EU) no. 722/2012.

Dimensions: diameter ≈ 10mm, height ≈ 16mm

#### Etik™ Collagene

25 unit-packaged sterile cylinders (in blister packs)

281 970

Class III medical device (GMED) - CE 0459 - Manufacturer: PRODUITS DENTAIRES PIERRE ROLLAND - ACTEON® Group - France

# hemostasyl

#### Hemostatic dressing

#### Indication

To be used in all cases of moderate bleeding occurring in routine dental practice (scaling, etc.)

#### **Properties**

- Thixotropic properties
- Good adhesion to the gingival mucosa, without compression
- · Presence of aluminum chloride which reinforces its mechanical hemostatic effect
- Placed directly in the mouth with the single-use angled cannula
- Easily located due to its color
- · Easily removed by gentle water spray without resumption of bleeding
- Painless on a healthy periodontium
- · Contact time: 2 minutes max.

Hemostasyl™ kit 2 x 2g-syringes <sup>(1)</sup> + 40 cannulas <sup>(2)</sup>	246 200
HemostasyI™ syringes 2 x 2g-syringes <sup>(1)</sup>	246 050
Hemostasyl™ cannulas <sup>(2)</sup> x 40	246 100

- (1) Class IIa medical device (GMED) CE 0459
- (2) Class I medical device CE
- Manufacturer: PRODUITS DENTAIRES PIERRE ROLLAND ACTEON® Group France





Surgery Anesthetics & Surgery 310 Surgery Anesthetics & Surgery 311

# aiguilles dentaires stériles

#### Sterile dental needles

#### **Properties**

- European thread hub
- Plastic hub
- Silicone coated
- Triple bevel
- Sterile
- Complies with NF EN ISO 7885 standard "Dentistry Sterile injection needles for single use"

Sterile dental needles 8mm/27G - Box of 100 needles	201 441
Sterile dental needles 12mm/30G - Box of 100 needles	201 440
Sterile dental needles 16mm/30G - Box of 100 needles	201 444
Sterile dental needles 21mm/30G - Box of 100 needles	201 445
Sterile dental needles 21mm/27G - Box of 100 needles	201 446
Sterile dental needles 35mm/25G - Box of 100 needles	201 448

Class IIa medical devices (BSI) - CE 2797 - Manufacturer: SOFIC - France Distributed by: PRODUITS DENTAIRES PIERRE ROLLAND - ACTEON® Group - France

For professional dental use only, not covered by health insurance under the LPPR. Read the instructions for use before use.



### soie dentaire

#### Non-resorbable silk strands

#### Indication

Dental suture in dental surgery and stomatology

#### **Properties**

- Soie dentaire 3/0: Needle: length 18mm, radius of curvature 3/8ème, non-traumatising triangular shape.
   Strand: diameter Dec 2, length 45cm.
- Soie dentaire 4/0: Needle: length 12mm, radius of curvature 3/8°, non-traumatising triangular shape. Strand: diameter Dec 1.5, length 45cm.
- Soie Dentaire is non-resorbable silk strands obtained by braiding varying numbers of silk strands depending on the desired thickness. Soie Dentaire is coated with natural wax after braiding. It is black, not very elastic but very flexible. It is easy to handle and improves surgical comfort considerably as it has almost no shape memory.

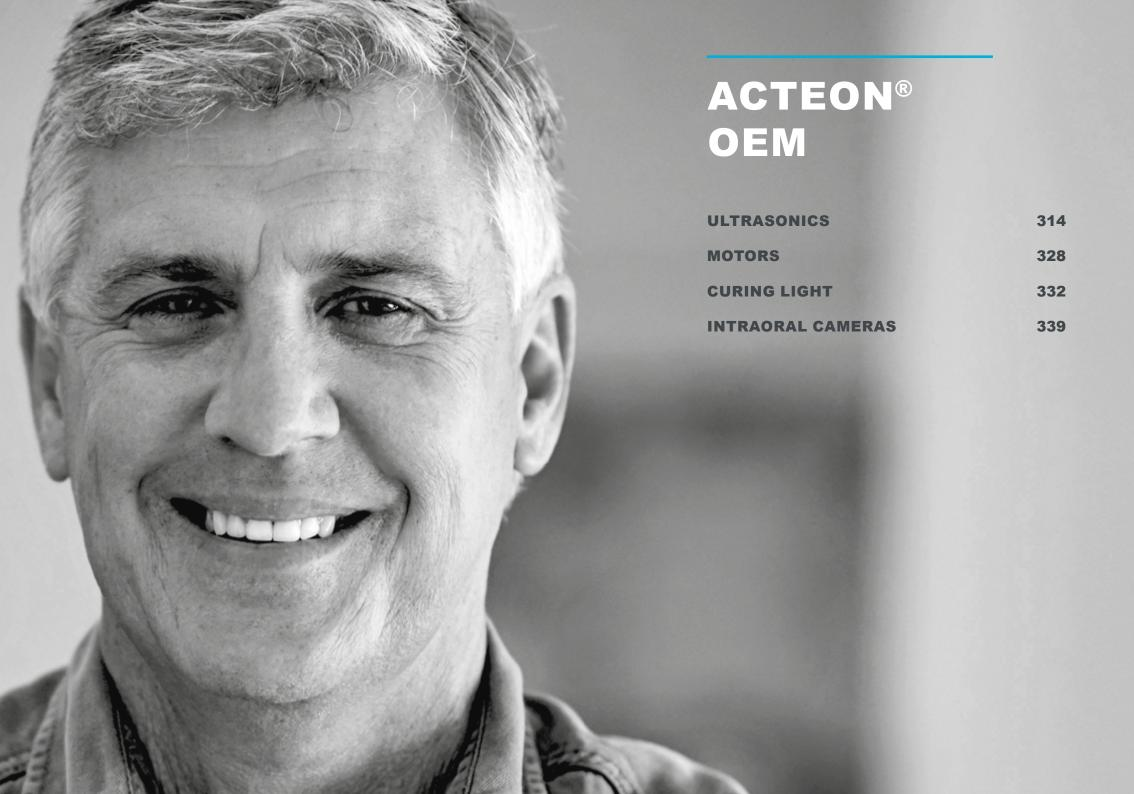
#### Composition

- · Needle: stainless steel
- Strand: silk = proteinic fibre (fibroin) made essentially of repeated amino-acids sequences from the unwinding of silkworm's cocoons

Dental Silk sutures 4/0 DEC 1.5 12-pouch case	280 201
Dental Silk sutures 3/0 DEC 2 12-pouch case	280 101

Class IIb medical devices (MEDCERT) - CE 0482 - Manufacturer: PETERS SURGICAL - France Distributed by: PRODUITS DENTAIRES PIERRE ROLLAND - ACTEON® Group - France





# **ULTRASONICS**

SP NEWTRON®	31
SP NEWTRON® LED	31
SP4055 NEWTRON®	32
Standard cords	32
LED cords	32
Handpieces	32
LED rings	32
Accessories	32













SP Newtron® Ultrasonics 316 SP Newtron® Ultrasonics

# sp newtron



60x50x33mm 28-36kHz 0.1 to 12W

Supply Voltage: 24Vac / 30VA; 34Vdc

Settings: analog or digital



Class IIa medical device (GMED) - CE 0459 - Manufacturer: SATELEC $^\circ$  ACTEON $^\circ$  Group - France



Learn more



SP Newtron® kits

OD N	4			F==000
SP Newtron® 4K 5V with light Cord F00195 Ø4x6 / Length 2070mm	Handpiece F12281	Potentiometer F00524	Tips 1, 2, 10P	F55292
SP Newtron® 4K 5V with ligh Cord F00239 Ø6x8 / Length 2070mm	t grey cord a Handpiece F12281	nd connectors Potentiometer F00524	Tips 1, 2, 10P	F55349
SP Newtron® 4K 5V with dar Cord F00426 Ø7x10 / Length 1500mm	k grey cord Handpiece F12281	Potentiometer F00524	Tips 1, 2, 10P	F55311
<b>SP Newtron<sup>®</sup> 4K 5V with dar</b> Cord F00187 Ø4x6 / Length 2300mm	k grey cord Handpiece F12281	Tips 1, 2, 10P		F55375
SP Newtron® Slim B.LED had Cord F00426 Ø4.5x5.6 / Length 2080mm	ndpiece with Handpiece F12905	light grey cord Potentiometer F00522	Tips 1, 2, 10P	F56260
SP Newtron® Slim B.LED had Cord F01201 Ø4.5x5.6 / Length 2080mm	ndpiece with Handpiece F12905	medium grey co Potentiometer F00522	rd Tips 1, 2, 10P	F56262
SP Newtron® with light grey Cord F00239 Ø6x8 / Length 2070mm	<b>cord</b> Handpiece F12281	Potentiometer F00524	Tips 1, 2, 10P	F55299
SP Newtron® INTL 81" G3 wi Cord F01154 Ø5x7 / Length 1900mm	th medium co Handpiece F12281	ord Tips 1, 2, 10P		F55383
SP Newtron® INTL 61" G3 wi Cord F011543 Ø5x7 / Length 1400mm	th medium co Handpiece F12281	ord Tips 1, 2, 10P		F55385
SP Newtron® INTL 81" G3 wi Cord F01154 Ø5x7 / Length 1900mm	th medium co Handpiece F12281	Potentiometer F00523	Tips 1, 2, 10P	F55453
SP Newtron® with dark grey Cord F00150 Ø4x6 / Length 2300mm	cord Handpiece F12281	Tips 1, 2, 10P		F55372
SP Newtron® INTL 61" with \$ Cord F00184 Ø5x7 / Length 1400mm	Gurf 6 grey co Handpiece F12281	rd Tips 1, 2, 10P		F55285
SP Newtron® INTL 81" with \$ Cord F00188 Ø5x7 / Length 1900mm	Gurf 6 grey co Handpiece F12281	rd Potentiometer F00525	Tips 1, 2, 10P	F55452

317

SP Newtron® LED Ultrasonics 318

# sp newtron led



75x49x33mm 28-36kHz 0.1 to 12W

Supply Voltage: 24Vac / 30VA; 34Vdc

Settings: analog or digital



Class IIa medical device (GMED) - CE 0459 - Manufacturer: SATELEC $^\circ$  ACTEON $^\circ$  Group - France



Learn more



SP Newtron® LED Ultrasonics 319

### **SP Newtron® LED kits**

SP Newtron® LED 4K 5V with Cord F00606 Ø5x7 / Length 2070mm	Handpiece F12609	Potentiometer F00524	Tips 1, 2, 10P	F55506
SP Newtron® LED 4K 5V with Cord F00614 Ø6x8 / Length 2070mm	light grey co Handpiece F12609	ord Potentiometer F00524	Tips 1, 2, 10P	F55543
SP Newtron® LED with media Cord F00633 Ø5x7 / Length 2300mm	um grey cord Handpiece F12609	Potentiometer F00524	Tips 1S, 2, 10P	F55525
SP Newtron® LED with media Cord F00633 Ø7x10 / Length 1900mm	um grey cord Handpiece F12609	Potentiometer F00524	Tips 1, 2, 10P	F55501
SP Newtron® LED INTL 81" h Cord F00633 Ø5x7 / Length 1900mm	<b>andpiece wit</b> Handpiece F12609	h medium grey of Potentiometer F00525	c <b>ord</b> Tips 1, 2, 10P	F55454
SP Newtron® LED with dark g Cord F00618 Ø6x8 / Length 2300mm	grey cord Handpiece F12609	Potentiometer F00524	Tips 1, 2, 10P	F55507
SP Newtron® LED with dark g Cord F00616 Ø5x7 / Length 1400mm	grey cord Handpiece F12609	Potentiometer F00524	Tips 1, 10Z, H3	F55510
SP Newtron® LED with dark of Cord F01182 Ø5x7 / Length 2300mm	grey cord Handpiece F12609	Potentiometer F00524	Tips 1, 2, 10P	F55512

SP4055 Newtron® Ultrasonics 320

# sp4055 newtron





SP 4055 Newtron® Module F55270

Class IIa medical device (GMED) - CE 0459 - Manufacturer: SATELEC® ACTEON® Group - France

SP 4055 Newtron® LED + dri Cord F00618 Ø6x8 / Length 2300mm	ver with dark Handpiece F12609	grey cord Tips 1, H3, 4x K15/2	1	F55377
SP 4055 Newtron® with light Cord F00432 Ø7x10 / Length 1900mm	grey cord Handpiece F12281	Potentiometer F00524	Tips 1, 2, 10P	F55240
SP 4055 Newtron® with med Cord F00137 Ø7x10 / Length 2300mm	ium grey cord Handpiece F12281	Potentiometer F00524	Tips 1, 2, 10P	F55410
SP 4055 Newtron® with dark Cord F01157 Ø6x8 / Length 2300mm	grey cord Handpiece F12281	Tips 1, H3, 4x K15/2	1	F56268





Cords Ultrasonics 322

### Standard cords



Cords Ultrasonics 323

### **LED** cords



Handpieces Ultrasonics 324

# **Handpieces**



Rings Ultrasonics 325

### **LED** rings

0-	<b>LED ring</b> for Newtron® LED handpiece	F12605
9	LED ring - Low voltage for low voltage Newtron® LED handpiece	F12606
0	Newtron® SLIM B.LED blue LED ring for low voltage Newtron® Slim B.LED handpiece	F62201
0	Newtron® SLIM B.LED white LED ring for low voltage Newtron® Slim B.LED handpiece	F12915
9	Newtron® SLIM B.LED white LED ring 11V - for Newtron® Slim B.LED handpiece	F12932
9	Newtron® SLIM B.LED blue LED ring 11V - for Newtron® Slim B.LED handpiece	F12934

Accessories Ultrasonics 326 Accessories Ultrasonics 327

### **Accessories**

	Potentiometer 4.7K	F00522
	Color SP Newtron® potentiometer 4.7K	F00524
	Xinetic potentiometer	F55088
2 r	LUX handpiece SAV OEM Kit to LED handpiece LUX with low voltage LED handpiece, low voltage LED ring, 2 resistances kit, light grey LED handpiece OEM cord Ø5x7 (2.07m) and 3 o'rings seal + o'ring tool	F12686
	Wiring extension SP Newtron®	F55205
<b>&gt;</b>	Wiring extension SP Newtron® led	F55522
	SP Newtron <sup>®</sup> dummy load	F00021


	SteriPump kit without module with 2 autoclavable irrigation lines and 10 perforators	F28653
1113	SteriPump module	F28660
30° 10	SteriPump + module Kit with a Steri Pump, Steri Pump module, 2 autoclavable irrigation lines and 10 perforators	F28652
	Complete SteriPump kit Delivered with a Steri Pump, Steri Pump module, 2 autoclavable irrigation lines and 10 perforators, 5 clips, a 4.7K potentiometer	F28650

# **MOTORS**

Modules	33
Motors	33
Cords	33





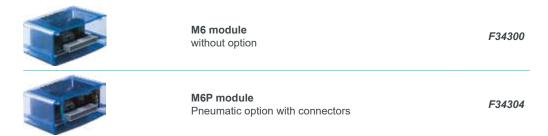








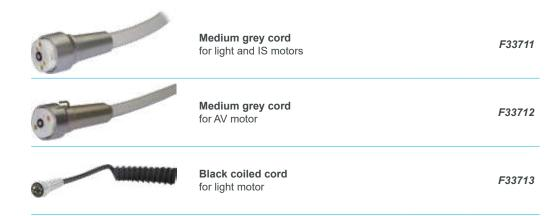
### **Modules**




# **Motors**

AND MERCO	Light motor	F28600
	AV40 motor External spray	F28502

# Cords





# **CURING LIGHT**

MiniLED™ Standard	334
MiniLED <sup>™</sup> Supercharged	335
Module	336
Cords	336
Light guides	337
Light shield & caps	337













# miniled standard







MiniLED™ OEM handpiece

F02710

MiniLED™ OEM with module

with a handpiece, a module, a Ø7.5mm opalescent guide, an oval light shield and with:

> Surf 6 grey cord F02505 Medium grey cord F02719 Dark grey cord F02720 Gray 3 (Medium grey) cord F02538

MiniLED™ OEM with module

with a handpiece, a module, a Ø7.5mm opalescent guide, 2 caps and with:

Light grey cord

F02715

MiniLED™ OEM without module

with a handpiece, a Ø7.5mm opalescent guide, an oval light shield and with:

Medium grey cord F02693 Dark grey cord F02694

MiniLED™ OEM without module

with a handpiece, a module, a Ø7.5mm opalescent guide, an oval light shield

and with:

Light grey cord F02714 MiniLED™ Supercharged OEM handpiece

F05218

MiniLED™ Supercharged OEM with module

with a handpiece, a module, a Ø7.5mm opalescent guide, an oval light shield and with:

Light grey cord	F05205
Medium grey cord	F05206
Dark grey cord	F05207
Surf 6 grey cord	F05208





Module Curing light 336

### **Module**



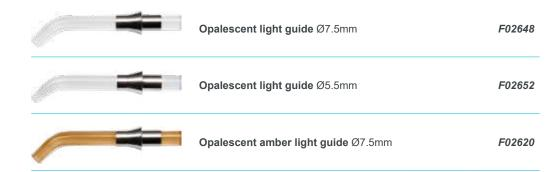
MiniLED™ OEM module F02730

### **Cords**

( )	Dark grey cord	F02721
0	Medium grey cord	F02722
<b>(</b>	Light grey cord	F02723
	Surf 6 grey cord	F02326
	Grey 3 (Medium grey) cord	F02327

#### Accessories Curing light 337

# **Light guides**



# **Light shield & caps**

	<b>Oval light shield</b> for MiniLED™ Supercharged OEM	F05407
0	Oval light shield for MiniLED™ OEM	F02555
	Autoclavable caps Ø7.5mm x5 for MiniLED™ OEM, MiniLED™ Supercharged OEM	F61507
	Autoclavable caps Ø5.5mm x5 for MiniLED™ OEM, MiniLED™ Supercharged OEM	F61505
	Autoclavable caps Ø7.5mm x5 Autoclavable caps Ø5.5mm x5 for MiniLED™ OEM, MiniLED™ Supercharged OEM	F61515

# **INTRAORAL CAMERAS**

Module & linking cables dock U	340
Linking cables dock U	341
Configuration of docks U	343
Linking cables dock MU USB2	344



Dock U Intraoral cameras 340 Dock U Intraoral cameras 341

922064

# Module & linking cables dock U

	Mini Dock U USB2 <sup>(1)</sup> Built-in docking station with USB2 output	MINI DOCK U_USB2
Linking cables for built-in do Length 2.5m	cking stations type U without sheath	922144
Linking cables for built-in do Length 5m	cking stations type U without sheath	922145
Linking cables for built-in do Length 7m	cking stations type U without sheath	922146
Linking cables for built-in do Length 2.5m	cking stations type MU without sheath	922062
Linking cables for built-in do Length 5m	cking stations type MU without sheath	922063
Linking cables for built-in do	cking stations type MU without sheath	922064

# Linking cables dock U

Linking cable light grey instrument holder Length 2.5m	922147
Linking cable light grey instrument holder Length 5m	922148
Linking cable light grey instrument holder Length 7m	922149
Linking cable light grey Cattani Ø21 suction holder Length 5m	922150
Linking cable light grey UK pending cord holder Length 2.5m	922151
Linking cable light grey UK pending cord holder Length 5m	922152
Linking cable light grey UK pending cord holder Length 7m	922153
Linking cable Surf 6 instrument holder Length 2.5m	922154
Linking cable Surf 6 instrument holder Length 5m	922155
Linking cable Surf 6 instrument holder Length 7m	922156
Linking cable Surf 6 Cattani Ø21 suction holder Length 2.5m	922157
Linking cable Surf 6 Cattani Ø21 suction holder Length 5m	922158
Linking cable Surf 6 Cattani Ø21 suction holder Length 7m	922159
Linking cable Surf 6 UK pending cord holder Length 2.5m	922138
Linking cable Surf 6 UK pending cord holder Length 5mWw	922160
Linking cable Surf 6 UK pending cord holder Length 7m	922139

Length 7m

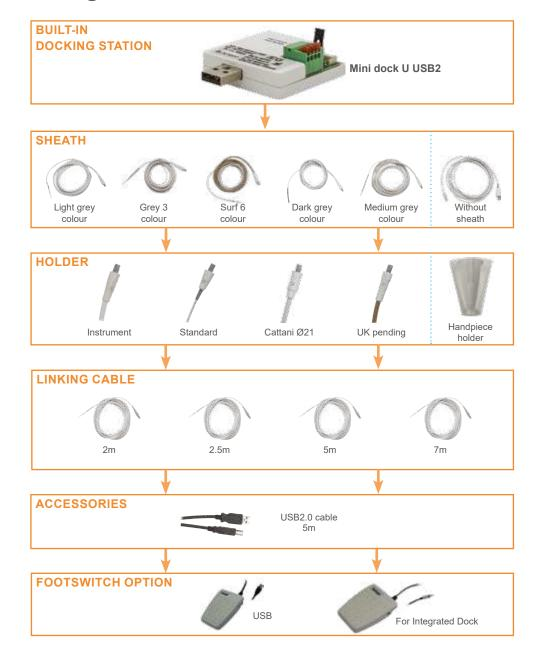
Dock U Intraoral cameras 342

# Linking cables dock U

Linking cable grey 3 UK pending cord holder Length 2m	922140
Linking cable grey 3 UK pending cord holder Length 7m	922141
Linking cable dark grey instrument holder Length 2.5m	922161
Linking cable dark grey instrument holder Length 5m	922162
Linking cable dark grey instrument holder Length 7m	922163
Linking cable dark grey Cattani Ø21 suction holder Length 2.5m	922164
Linking cable dark grey Cattani Ø21 suction holder Length 5m	922165
Linking cable dark grey UK pending cord holder Length 7m	922166
Linking cable medium grey instrument holder Length 2.5m	922167
Linking cable medium grey instrument holder Length 5m	922168
Linking cable medium grey instrument holder Length 7m	922143
Linking cable medium grey Cattani Ø21 suction holder Length 5m	922142

#### Dock U Intraoral cameras 343

# **Configuration of docks U**



Dock MU USB2Intraoral cameras344Dock MU USB2Intraoral cameras345

# **Linking cables dock MU USB2**

Linking cable light grey instrument holder Length 2.5m	922065
Linking cable light grey instrument holder Length 5m	922066
Linking cable light grey instrument holder Length 7m	922067
Linking cable light grey Cattani Ø21 suction holder Length 5m	922075
Linking cable light grey UK pending cord holder Length 2.5m	922086
Linking cable light grey UK pending cord holder Length 5m	922087
Linking cable light grey UK pending cord holder Length 7m	922088
Linking cable Surf 6 instrument holder Length 2.5m	922098
Linking cable Surf 6 instrument holder Length 5m	922099
Linking cable Surf 6 instrument holder Length 7m	922100
Linking cable Surf 6 Cattani Ø21 suction holder Length 2.5m	922101
Linking cable Surf 6 Cattani Ø21 suction holder Length 5m	922102
Linking cable Surf 6 Cattani Ø21 suction holder Length 7m	922103
Linking cable Surf 6 UK pending cord holder Length 2.5m	922104
Linking cable Surf 6 UK pending cord holder Length 5mWw	922105
Linking cable Surf 6 UK pending cord holder Length 7m	922106

Linking cable grey 3 UK pending cord holder Length 2m	922126
Linking cable grey 3 UK pending cord holder Length 7m	922127
Linking cable dark grey instrument holder Length 2.5m	922068
Linking cable dark grey instrument holder Length 5m	922069
Linking cable dark grey instrument holder Length 7m	922070
Linking cable dark grey Cattani Ø21 suction holder Length 2.5m	922080
Linking cable dark grey Cattani Ø21 suction holder Length 5m	922081
Linking cable dark grey UK pending cord holder Length 7m	922094
Linking cable medium grey instrument holder Length 2.5m	922071
Linking cable medium grey instrument holder Length 5m	922072
Linking cable medium grey instrument holder Length 7m	922073
Linking cable medium grey Cattani Ø21 suction holder Length 5m	922084



#### **ACTEON EQUIPMENT & ACTEON PHARMA - FRANCE**

17, av. Gustave Eiffel ■ ZI du Phare ■ 33700 MERIGNAC ■ FRANCE
Tel.: +33 (0) 556 340 607 ■ Fax: +33 (0) 556 349 292 ■ info@acteongroup.com

#### **ACTEON IMAGING - FRANCE**

ZAC Athélia IV 

Avenue des Genévriers 

13705 LA CIOTAT cedex 

FRANCE

Tel.: +33 (0) 442 980 101 

Fax: +33 (0) 442 717 690 

info.sop@acteongroup.com

#### **ACTEON AUSTRALIA / NEW ZEALAND**

Suite 1 ■ 13B Narabang Way ■ Belrose, NSW 2085 ■ AUSTRALIA Tel.: +612 9669 2292 ■ acteon.anz.admin@acteongroup.com

#### **ACTEON BRAZIL - MICRO IMAGEM**

Alameda Venus 233 • D.I American Park • INDAIATUBA, SAO PAULO • CEP 13347-659 • BRAZIL Tel.: +19 3936 8090 • paulo.brienza@acteongroup.com

#### **ACTEON CHINA**

Office 1615  $\blacksquare$  NanYin Building, No 2  $\blacksquare$  North East Third Ring Road  $\blacksquare$  Chaoyang District BEIJING 100027  $\blacksquare$  CHINA

Tel.: +86 10 646 57011 info.cn@acteongroup.com

#### **ACTEON GERMANY**

Klaus-Bungert-Str. 5 ■ 40468 DÜSSELDORF ■ GERMANY
Tel.: +49 211 169800-0 ■ Fax: +49 211 169800-48 ■ info.de@acteongroup.com

#### **ACTEON IBERICA**

Avda Principal n° 11H Poligono Industrial Can Clapers 08181 SENTMENAT (BARCELONE) SPAIN
Tel.: +34 93 715 45 20 Fax: +34 93 715 32 29 info.es@acteongroup.com

#### **ACTEON INDIA**

B-94, GIDC Electronic Estate Sector 25 GANDHINAGAR 382023 GUJARAT - INDIA Tel.: +91 1147018291 Fax: +91 079-23287473 info@in.acteongroup.com

#### **ACTEON ITALIA**

Via Roma 45 ■ 21057 OLGIATE OLONA (VARESE) ■ ITALY
Tel.: +39 0331 376 760 ■ Fax: +39 0331 376 763 ■ info.it@acteongroup.com

## ACTEON LATIN AMERICA

Puebla MEXICO

Tel.: +34 93 715 45 20 Fax: +34 93 715 32 29 acteon.latam@acteongroup.com

#### **ACTEON MIDDLE EAST**

247 Wasfi Al Tal Str. 401 AMMAN JORDANIA

Tel.: +962 6 553 4401 Fax: +962 6 553 7833 info.me@acteongroup.com

#### ACTEON NORTH AMERICA

124 Gaither Drive Suite 140 MOUNT LAUREL NJ 08054 UNITED STATES Tel.: +1 856 222 9988 Fax: +1 856 222 4726 info.us@acteongroup.com

#### **ACTEON RUSSIA**

Gilyarovskogo Str. • 6b1, off 212 • 129090 MOSCOW • RUSSIA
Tel.: +7 926 233 1695 • Fax: +7 495 150 1323 • info.ru@acteongroup.com

#### **ACTEON TAIWAN**

Walsin Xinyi Building • 11F, 1 Songzhi Road • TAIPEI 11047 • TAIWAN Tel.: +886 2 8729 2111 • info.tw@acteongroup.com

#### **ACTEON THAILAND**

23/65 Sorachai Building ■ 18<sup>th</sup> Floor ■ Sukumvit 63 Road ■ Klongton Nua ■ Wattana, BANGKOK 10110 ■ THAILAND

Tel.: +66 2 714 3295 Fax: +66 2 714 3296 info.th@acteongroup.com

#### **ACTEON TURKEY**

Barbaros Mah. Dereboyu Cad ■ Akzambak Sokak Uphill Towers ■ B Blok K14 D84 Atasehir ISTANBUL 34746 ■ TURKEY

Tel.: +90 532 481 20 57 talha.gonca@acteongroup.com

#### **ACTEON UK**

Acteon House Phoenix park Eaton Socon ST NEOTS PE19 8EP ENGLAND Tel.: +44 1480 477 307 Fax: +44 1480 477 381 info.uk@acteongroup.com

A		D		1		N	
ABF - Anti-mist solution for mirrors	179	Dental Silk Sutures	311	I-Surge <sup>™</sup> - Accessories	82	Needle-holders - Implantology instruments	238
Air Max	133	Desocclusol™ Orange	300	I-Surge <sup>™</sup> + - Accessories	82	Needle-holders - Surgery instruments	230
Air Max - Accessories	134	•		Implant Center 2	80	NEWTRON® Booster	102
AIR-N-GO® - Accessories	131	_		Implant Remover kit	242	NEWTRON® P5	101
AIR-N-GO® easy	128	E		Implant Protect tips	105	NEWTRON® P5XS	100
AIR-N-GO® easy - Adapters	130	Elevators - Extraction instruments	213	Impression trays	194	NEWTRON® Range I - Accessories	122
AIR-N-GO® easy - Nozzles	129	Elevators - Implantology instruments	240	Intralift <sup>™</sup> tips	86	NEWTRON® Range II - Accessories	120
AIRHOLY®	253	Elevator - Dr Roos	199	IrriFlex® '	294	NEWTRON® Range III - Accessories	118
AIS	30	Elevators - Kopp	214	Irrisafe tips	107	NEWTRON® Range IV - Accessories	116
Alginate mixer	246	Elevators luxators	212	•		3	
Amalgam & composite instruments	189	Elevators - Removal blades	212				
Apical Surgery tips	108	EndoCenter - Accessories	152	K		0	
		Endodontic supports	251	Kite Surf™ Basic Light	282	Orthodontic instruments	247
_		EndoDual - Accessories	152	Kite Surf™ Heavy XL	281	ORTHOFAST™	284
В		Endosuccess™ Apical Surgery tips	109	Kite Surf™ Light	283	Osteotomes - Angulated concave	235
Bliss® Diagnostic instruments	164	Endosuccess™ Canal Access Prep tips	110	Kite Surf™ Occlusion	283	Osteotomes - Angulated convex	234
Bliss® Dual Ends instruments	163	Endosuccess™ Retreatment tips	109	Kite Surf™ Putty Soft	280	Jordan Januara Januara	_0.
Bliss® Endodontic instruments	166	Endosurgery Essential kit	204	Kite Surf™ Putty Soft XL	280	_	
Bliss® Gracey curettes	162	Endosurgery Instruments	205	Kite Surf <sup>™</sup> Regular	281	P	
Bliss® kits	160	Endosurgery Surgery kit	204	Titlo Guit Trogulai	201	Perfect Margin® Rounded tips	110
Bliss® Mirror handle	167	Endosurgery tips	108			Perio Maintenance tips	106
Bliss® Periodontic instruments	164	Etik™ Collagene	308	M		Perio Precision tips	106
Bliss® Restoration instruments	165	Eugenol Pur	298	Mallet	239	Periodontic tips	105
Bliss® Sickles instruments	162	Examination sets - Diagnostic instruments	182	MiniLED™ - Accessories	143	Periofine tips	104
Bliss® Universal curettes	163	EXPASYL™	274	MiniLED™ Active	139	PerioSoft tips	106
Bone curette	239	EXPASYL™ Exact	274	MiniLED™ - OEM accessories	143	Piezocision™ tips	90
Bone Surgery tips	84	Extraction tips	87	MiniLED™ - OEM cords	336	PIEZOTOME® - Accessories	82
Bono cargory apo	04	Extraotion tipo	01	MiniLED™ - OEM module	336	PIEZOTOME® Cube	78
_				MiniLED™ Ortho 2	141	Pilars instrument	239
C		F		MiniLED Standard	142	Pliers - Orthodontic instruments	247
C50	60	Forceps - Adult	216	MiniLED™ Standard - OEM	334	Powders - AIR-N-GO® Classic	135
Cameras - Accessories	68	Forceps - Child	221	MiniLED™ Supercharged	140	Powders - AIR-N-GO® Perio	135
Cameras - Docking stations	66	Forceps - Surgery instruments	229	MiniLED™ Supercharged - OEM	335	PR BOND™	277
Cameras - OEM module	340	Forceps - Syndesmotome	220	Micromirrors CSS	178	PR ETCH™	278
Cameras - OEM linking cables	340	Friljet™	307	Micromirrors SS	175	PR SCELL™ Glass lonomer	277
CAV-Hycal <sup>™</sup>	276	Tilljet	307	Mirrors - Handles	179	PRALG'X™	285
Cement spatulas	191			Mirrors - Mouth mirrors CSS	178	Primacaïne <sup>™</sup> Adrenaline 1/100 000	306
CHROMALG'X™	284	G		Mirrors - Mouth mirrors CSS	170	Primacaïne Adrenaline 1/100 000  Primacaïne™ Adrenaline 1/200 000	306
Cimavit™	299	GingiProtect®	190	Mirrors - Photographic & contrastors	172	Probes - Diagnosis instruments	184
Cimavit <sup>™</sup> Photo	300	Gingival retraction & burnisher instruments	191	Mirrors - Top range	174	Probes (graduated) - Periodontic instruments	
Cocoon Hygienist LED - Accessories	149	Gingival retraction & burnisher instruments	191	Motors - OEM cords	331	ProphyMax™	132
Conventionnal tips	104			Motors - OEM	330	ProphyMax <sup>™</sup> - Accessories	134
Coolsin™ Plus	276	Н		Motors - OEM Modules	330	Prosthesis instruments	195
Cortisomol™ SP	276	Handpieces - OEM	324	MTA* CAPS™	297	Prostnesis instruments Prosthesis tips	111
Crest Splitting tips	298 89	Handpieces - OEM HT-Implant - Accessories	92	IVITA CAPS	297	Protorch 4	253
1 0 1	88	·	309			PSPIX <sup>®2</sup>	253 44
Crown Extention tips		Hemostasyl™					
Curettes - Extraction instruments Curodont™ Repair	222 288	HYCAL™	297			PSPIX <sup>®2</sup> - Accessories	45

T	
Tip kits	112
Trans'Care - Accessories	149
Trays	251
Tweezers - Diagnostic instruments	183
Tweezers - Implantology instruments	241
Tweezers - Surgery instruments	228
3 ,	
U	
Ultrasonic cleaners	252
U-SENSE	56
U-SENSE HD	56
Ultrasonic files	107
Ultrasonic OEM - Accessories	327
Ultrasonic OEM - Cords	322
Ultrasonic OEM - Handpieces	324
Ultrasonic OEM - Rings	325
V	
Vela 170 - Accessories	450
Vela 170 - Accessories	152
VA/	
W	
Wrenches	115
X	
X-MIND® DC	38
X-MIND® DC - Accessories & Spare parts	40
X-MIND® Prime 2 - Spare parts	22
X-MIND® Prime 2 Pan 2D	18
X-MIND® Prime 2 Pan 2D CEPH	19
X-MIND® Prime 2 Pan 3D	20
X-MIND® Prime 2 Pan 3D CEPH	21
X-MIND® Trium - Accessories & Spare parts	28
X-MIND® Trium TLD Pan 3D	26
X-MIND® Trium TLD Pan 3D CEPH	27
X-MIND® Unity	34
X-MIND® Unity - Accessories & Spare parts	36
Xylorolland <sup>™</sup> sans vasoconstricteur	307



Legal informationACTEON® info354Legal informationACTEON® info355

#### **PRIMACAÏNE™**

#### adrénaline 1/100 000

### 1- DENOMINATION OF THE MEDICINAL PRODUCT

PRIMACAINE ADRENALINE 1/100 000, injectable solution for dental use.

### 2- QUALITATIVE AND QUANTITATIVE COMPOSITION

Articaïne 60.277 mg in the form of articaine hydrochloride Adrenaline 0.017 mg in the form of adrenaline tartrate for one cartridge of 1.7 ml. Excipient with a known effect: sodium metabisulphite

For the complete list of excipients, see section 6.1.

### 3- PHARMACEUTICAL FORM Injectable solution for dental use.

#### 4- CLINICAL DATA

#### 4.1 Therapeutic indications

Local or loco-regional anaesthesia in odonto-stomatological practice. This presentation is particularly adapted when procedures require a high ischemia.

**4.2 Dose and mode of administration** Reserved for adult and child over 4 as this type of anaesthesia is unsuitable before this age.

#### Dose Adult

The quantity to be injected will be adapted according to the importance of the intervention.

Usually, half to one cartridge for a common procedure.

Do not exceed the dose of 7mg of articaine hydrochloride per kilogram of bodyweight.

#### Elderly subject

Administer half of the dose indicated for adults.

#### Pediatric population

#### Child (over 4)

The quantity to be injected depends on the child's age, weight and the type of procedure performed.

The maximal dose to expect is 5mg of articaine hydrochloride (0.125ml of anaesthetic solution) per kilogram of bodyweight.

The mean dose in mg of articaine hydrochloride that can be administered in a child can be calculated as follow: Child's weight (in kilograms) x 1.33

#### Mode of administration

LOCAL OR REGIONAL INTRA-ORAL SUBMUCOSAL INJECTION.

Verify the absence of vascular effraction

by repeated aspiration tests, particularly during regional anaesthesia (nerve blocks).

The injection rate must not exceed 1ml of solution per minute.

#### 4.3 Contraindications

This medicinal product is contraindicated in the case of hypersensitivity to local anaesthetics or to any of the constituents, and in the following situations:

- Severe disorders of atrioventricular conduction without a pacemaker.
- Epilepsy not controlled by treatment.
- Porphyria.

This medicine is usually unadvised in association with sibutramine (see section 4.5).

### 4.4 Special warnings and precautions for use

#### **Special warnings**

THIS PRODUCT CONTAINS 1/100 000 ADRENALINE.

Take the risk of local necrosis into account in hypertensive or diabetic subjects.

Anaesthesiophagy risks: all kind of bites (lips, cheeks, mucous, tongue); advise patients to avoid the use of chewing gum or eating food as long as the insensibility persists.

Avoid injection into infected and inflamed areas (decreased efficacy of the local anaesthetic).

Sportsmen will be advised that this medicinal product contains an active substance that can cause a positive reaction on anti-doping control tests.

#### Pediatric population

The use of this product is not recommended in children under the age of 4 years, as this type of anaesthesia is unsuitable before this age.

#### Precautions for use

The use of this product requires imperatively:

- to conduct a clinical interview to determine the clinical context, concomitant treatments and the patient's history,
- to perform a test injection of 5 to 10% of the dose in case of allergic risk,
- to perform the injection slowly and strictly outside of the vessels, verifying by repeated aspirations,
- to maintain verbal contact with the patient.

Increased surveillance is required in subjects treated with anticoagulants (surveillance of the INR).

Due to the presence of adrenaline,

precautions and increased surveillance in case of:
• all rythm abnormalities, except

- all rythm abnormalities, except bradycardia;
- coronary insufficiency;
- severe arterial hypertension.

The dose of articaine may need to be decreased in case of severe hepatic insufficiency, due to the mainly hepatic metabolism of amide local anaesthetics. The dosage must also be decreased in case of hypoxia, hyperkalaemia or metabolic acidosis.

The simultaneous administration of this anaesthetic with some products (see section 4.5) requires a close monitoring of the patient's clinical and biological

### 4.5 Interactions with other drugs or other interactions

#### Association not recommended

Due to the presence of adrenaline:

+ Sibutramine: Paroxystic hypertension with possibility of rhythm abnormalities (inhibition of the adrenaline or noradrenaline's entrance in the sympathetic

### Associations with precautions for

Due to the presence of adrenaline:

#### + Halogenated volatile anaesthetics:

Serious ventricular rhythm abnormalities (increase of the cardiac reactivity). Limit the dose, for example: less than 0.1mg of adrenaline in 10 minutes or 0.3mg in one hour in adult.

#### + Imipraminic anti-depressors:

Paroxystic hypertension with possibility of rhythm abnormalities (inhibition of the adrenaline or nor-adrenaline's entrance in the sympathetic fibre). Limit the dose, for example: less than 0.1mg of adrenaline in 10 minutes or 0.3mg in one hour in adult.

#### + Serotoninergic-noradrenergic anti-depressors (described for minalcipran and venlafaxine):

minalcipran and veniaraxine):
Paroxystic hypertension with possibility of rhythm abnormalities (inhibition of the adrenaline or nor-adrenaline's entrance in the sympathetic fibre). Limit the dose, for example: less than 0.1mg of adrenaline in 10 minutes or 0.3mg in one hour in adult.

#### + Non selective MAOI (iproniazide):

Increase of the adrenaline and noradrenaline's pressive action, more often moderated. Use only under strict medicinal control.

+ "A" Selective MAOI (moclobemide, toloxatone) by extrapolation from the

**non selective MAOI**: Risk of increase of the pressive action. Use only under strict medicinal control.

#### Associations to take into account

+ Guanethidine: High increase of the blood pressure (hyper reactivity due to the reduction of the sympathetic tonus and/or to the inhibition of the adrenaline or nor-adrenaline's entrance in the sympathetic fibre).

# 4.6 Fertility, pregnancy and breastfeeding

### <u>Pregnancy</u> The studies carried out on animals do

not show any teratogenic effect. Due to the absence of teratogenic effect on animals, a malformative effect on mankind is not expected. Indeed, until today, the substances responsible of malformations on mankind have been teratogenics on animals during studies

carried out on two species. In clinical practice, there are actually not enough relevant facts to estimate an eventual malformative or foetotoxic effect of the articaine when administered during pregnancy.

Consequently, the use of articaine can be prescribed for odonto-stomatology indications during pregnancy, only if necessary.

#### Breastfeeding

Like other local anaesthetics, articaine diffuses into breast milk in very small quantities; however, breastfeeding can be continued following the anaesthetic procedure.

## 4.7 Effects on ability to drive and use machines

PRIMACAINE ADRENALINE

1/100 000 has a moderate influence on the ability to drive and use machines.

#### 4.8 Side effects

Like with all the anaesthetics used in odonto-stomatology, lipothymies can happen.

This product contains sodium metabisulphite, which can involve or worsen anaphylactic reactions and bronchospasms.

In the case of overdose or in certain predisposed patients, the following clinical signs may be observed:

 on the central nervous system: nervousness, agitation, yawning, tremor, apprehension, nystagmus, logorrhoea, headache, nausea, ringing in the ears. In the presence of these warning signs, the patient must be asked to hyperventilate, and attentive surveillance is required to prevent possible deterioration with seizures followed by CNS depression.

- on the respiratory system: tachypnoea then bradypnoea, possibly leading to apnoea.
- on the cardiovascular system: tachycardia, bradycardia, cardiovascular depression with arterial hypotension, possibly leading to collapse, arrhythmias (premature ventricular complexes, ventricular fibrillation), disorders of conduction (atrioventricular block).

These cardiac manifestations can lead to cardiac arrest.

#### Reporting of suspected side effects

The reporting of suspected side effects after approval of the medicinal product is important. It allows continuous monitoring of the benefit/risk ratio of the medicinal product.

Health professionals declare any suspected side effects through the national reporting system.

#### 4.9 Overdose

Toxic reactions, reflecting overdose of local anaesthetic, can occur in two situations: either immediately, due to relative overdose resulting from accidental intravenous injection, or more delayed, corresponding to true overdose due to the use of an excessive quantity of anaesthetic.

#### Action in case of overdose

As soon as warning signs are observed, ask the patient to hyperventilate, place the patient in the supine position, when necessary. In the case of clonic seizures, oxygenation injection of a benzodiazepine.

Treatment may require intubation with assisted ventilation.

### 5- PHARMACOLOGICAL PROPERTIES

**5.1 Pharmacodynamic properties** Pharmacotherapeutic class: **LOCAL ANAESTHETICS**.

#### ATC Code: N01BB58

#### Mechanism of action

Articaine hydrochloride is an amide local anaesthetic, which blocks propagation of the nerve impulse along the nerve fibre at the site of injection.

The addition of adrenaline (diluted at 1/100 000) to the solution of articaine delays the passage of the articaine into the systemic circulation and maintains an active tissue concentration, allowing to obtain a little hemorrhagic operative field.

Anaesthesia is obtained within 2 to 3

minutes. The duration of anaesthesia allowing the surgical procedure is about 60 minutes. It is 2 to 3 times shorter for pulpar anaesthesia.

#### 5.2 Pharmacokinetic properties <u>Distribution</u>

When injected into the oral mucosa, articaine reaches its peak blood concentration about 30 minutes after injection.

#### **Elimination**

The mean elimination half-life of articaine hydrochloride is about 110 minutes.

Articaine hydrochloride is mainly metabolised in the liver; 5 to 10% of the dose are eliminated under unchanged form in the urine.

#### 5.3 Preclinical safety data

Studies carried out on animals have demonstrated the good tolerance of articaine.

Like other amide local anaesthetics, high doses of the active substance can induce toxic reactions on the central nervous system and/or on the cardiovascular system (see section 4.8).

#### 6- PHARMACEUTICAL DATA

#### 6.1 List of excipients

accidental intravenous injection, or more Sodium chloride, sodium metabisulphite, delayed, corresponding to true overdose due to the use of an excessive quantity water for injections.

#### 6.2 Incompatibilities

In the absence of compatibility studies, this medicinal product should not be mixed with other medicinal products.

#### 6.3 Shelf life

Before opening: 2 years.

After opening: the product must be used immediately.

# 6.4 Special storage precautions Store at a temperature not exceeding

+ 25°C.

Store cartridges in the external

# packaging, away from light. **6.5 Nature and content of external**

packing 1.7ml in cartridge

(type I colourless glass) with a stopper (bromobutyl) and capsule (aluminium) with joint (bromobutyl). Box of 50.

#### 6.6 Special precautions for disposal and handling

Like for all cartridges, the diaphragm will be disinfected just before use. It will be carefully plugged:

- · either with ethyl alcohol at 70%,
- or with pure isopropyl alcohol at 90% for pharmaceutical use.

The cartridges must never be plunged in

ACTEON® info Legal information ACTEON® info 356 Legal information 357

any solution.

Do not mix the injectable solution with other products in the same syringe. Any opened cartridge of anaesthetic solution must not be re-used.

#### 7- HOLDER OF THE MARKETING **AUTHORIZATION**

PRODUITS DENTAIRES PIERRE **ROLLAND** 

ZI du Phare - 17 avenue Gustave Eiffel -33700 MERIGNAC

#### 8- FRENCH REGISTRATION ID NUMBER

CIP 34009 564 696 5 9: 1.7ml in cartridge (glass) with a stopper (bromobutyl); box of 50.

9- DATE OF FIRST AUTHORIZATION/OF RENEWAL

#### OF THE AUTHORIZATION IN FRANCE

Date of first authorization: 24th December 2002 Date of last renewal: 24th December 2012

#### 10- DATE OF TEXT UP-DATING IN FRANCE

24th January 2019

#### **CONDITIONS OF PRESCRIPTION** AND DELIVERY IN FRANCE

List I.

Medicinal product reserved for professional use according to article R.5121-80 of the French public health code.

#### PRIMACAÏNE™

#### adrénaline 1/200 000

#### 1- DENOMINATION OF THE MEDICINAL PRODUCT

PRIMACAINE ADRENALINE 1/200 000, injectable solution for dental

#### 2- QUALITATIVE AND QUANTITATIVE COMPOSITION

Articaïne 60.277 mg in the form of articaine hydrochloride Adrenaline 0.0085 mg in the form of adrenaline tartrate for one cartridge of 1.7 ml. Excipient with a known effect: sodium

metabisulphite For the complete list of excipients, see section 6.1.

#### 3- PHARMACEUTICAL FORM Injectable solution for dental use.

#### 4- CLINICAL DATA

#### 4.1 Therapeutic indications

Local or loco-regional anaesthesia in odonto-stomatological practice.

#### 4.2 Dose and mode of administration Reserved for adult and child over 4 as

this type of anaesthesia is unsuitable before this age.

#### Dose Adult

The quantity to be injected will be adapted according to the importance of the intervention.

Usually, half to one cartridge for a common procedure.

Do not exceed the dose of 7mg of articaine hydrochloride per kilogram of bodyweight.

#### Elderly subject

Administer half of the dose indicated for adults

#### Pediatric population Child (over 4)

The quantity to be injected depends on the child's age, weight and the type of procedure performed.

The maximal dose to expect is 5mg of articaine hydrochloride (0.125ml of anaesthetic solution) per kilogram of bodyweight.

The mean dose in mg of articaine hydrochloride that can be administered in a child can be calculated as follow: Child's weight (in kilograms) x 1.33

#### Mode of administration

LOCAL OR REGIONAL INTRA-ORAL SUBMUCOSAL INJECTION.

Verify the absence of vascular effraction by repeated aspiration tests, particularly during regional anaesthesia (nerve blocks).

The injection rate must not exceed 1ml of solution per minute.

#### 4.3 Contraindications

This medicinal product is contraindicated in the case of hypersensitivity to local anaesthetics or to any of the constituents, and in the following situations:

- · Severe disorders of atrioventricular conduction without a pacemaker.
- Epilepsy not controlled by treatment
- · Porphyria.

This medicine is usually unadvised in association with sibutramine (see section 4.5).

#### 4.4 Special warnings and precautions for use

#### **Special warnings**

THIS PRODUCT CONTAINS 1/200 000 ADRENALINE.

Take the risk of local necrosis into account in hypertensive or diabetic subjects.

Anaesthesiophagy risks: all kind of bites (lips, cheeks, mucous, tongue); advise patients to avoid the use of chewing gum or eating food as long as the insensibility persists.

Avoid injection into infected and inflamed areas (decreased efficacy of the local anaesthetic).

Sportsmen will be advised that this medicinal product contains an active substance that can cause a positive reaction on anti-doping control tests.

#### Pediatric population

The use of this product is not recommended in children under the age of 4 years, as this type of anaesthesia is unsuitable before this age.

#### Precautions for use

The use of this product requires imperatively:

- · to conduct a clinical interview to determine the clinical context. concomitant treatments and the patient's history,
- to perform a test injection of 5 to 10% of the dose in case of allergic risk.
- · to perform the injection slowly and strictly outside of the vessels, verifying by repeated aspirations,
- · to maintain verbal contact with the patient

Increased surveillance is required in subjects treated with anticoagulants (surveillance of the INR). Due to the presence of adrenaline, precautions and increased surveillance in case of:

· all rythm abnormalities, except

#### bradvcardia:

- · coronary insufficiency;
- · severe arterial hypertension.

The dose of articaine may need to be decreased in case of severe hepatic insufficiency, due to the mainly hepatic metabolism of amide local anaesthetics. The dosage must also be decreased in case of hypoxia, hyperkalaemia or metabolic acidosis

The simultaneous administration of this anaesthetic with some products (see section 4.5) requires a close monitoring of the patient's clinical and biological

#### 4.5 Interactions with other drugs or other interactions

#### Associations not recommended Due to the presence of adrenaline:

+ Sibutramine: Paroxystic hypertension with possibility of rhythm abnormalities (inhibition of the adrenaline or noradrenaline's entrance in the sympathetic

#### Association with precautions for use Due to the presence of adrenaline:

+ Halogenated volatile anaesthetics: Serious ventricular rhythm abnormalities (increase of the cardiac reactivity). Limit

the dose, for example; less than 0.1mg of adrenaline in 10 minutes or 0.3mg in one hour in adult.

#### + Imipraminic anti-depressors:

Paroxystic hypertension with possibility of rhythm abnormalities (inhibition of the adrenaline or nor-adrenaline's entrance in the sympathetic fibre).

Limit the dose, for example: less than 0.1mg of adrenaline in 10 minutes or 0.3mg in one hour in adult.

#### + Serotoninergic-noradrenergic anti-depressors (described for minalcipran and venlafaxine):

Paroxystic hypertension with possibility of rhythm abnormalities (inhibition of the adrenaline or nor-adrenaline's entrance in the sympathetic fibre). Limit the dose, for example: less than 0.1mg of adrenaline in 10 minutes or 0.3mg in one hour in adult.

- + Non selective MAOI (iproniazide): Increase of the adrenaline and noradrenaline's pressive action, more often moderated. Use only under strict medicinal control.
- + "A" Selective MAOI (moclobemide, toloxatone) by extrapolation from the non selective MAOI: Risk of increase of the pressive action. Use only under strict medicinal control.

#### Associations to take into account

+ Guanethidine: High increase of the blood pressure (hyper reactivity due to the reduction of the sympathetic tonus and/or to the inhibition of the adrenaline or nor-adrenaline's entrance in the sympathetic fibre).

#### 4.6 Fertility, pregnancy and breastfeeding Pregnancy

The studies carried out on animals do not show any teratogenic effect.

Due to the absence of teratogenic effect on animals, a malformative effect on mankind is not expected. Indeed, until today, the substances responsible of malformations on mankind have been teratogenics on animals during studies carried out on two species.

In clinical practice, there are actually not enough relevant facts to estimate an eventual malformative or foetotoxic effect of the articaine when administered during pregnancy.

Consequently, the use of articaine can be prescribed for odonto-stomatology indications during pregnancy, only if necessary.

#### **Breastfeeding**

Like other local anaesthetics, articaine diffuses into breast milk in very small quantities: however, breastfeeding can be continued following the anaesthetic procedure.

#### 4.7 Effects on ability to drive and use machines

PRIMACAINE ADRENALINE 1/200 000 has a moderate influence on the ability to drive and use machines. 4.8 Side effects

Like with all the anaesthetics used in odonto-stomatology, lipothymies can

This product contains sodium metabisulphite, which can involve or worsen anaphylactic reactions and bronchospasms.

In the case of overdose or in certain predisposed patients, the following clinical signs may be observed:

- on the central nervous system: nervousness, agitation, yawning, tremor, apprehension, nystagmus, logorrhoea, headache, nausea, ringing in the ears. In the presence of these warning signs, the patient must be asked to hyperventilate, and attentive surveillance is required to prevent possible deterioration with seizures followed by CNS depression.
- on the respiratory system: tachypnoea, then bradypnoea, possibly leading to

#### apnoea.

· on the cardiovascular system: tachycardia, bradycardia, cardiovascular depression with arterial hypotension, possibly leading to collapse, arrhythmias (premature ventricular complexes, ventricular fibrillation), disorders of conduction (atrioventricular block).

These cardiac manifestations can lead to cardiac arrest.

#### Reporting of suspected side effects

The reporting of suspected side effects after approval of the medicinal product is important. It allows continuous monitoring of the benefit/risk ratio of the medicinal product.

Health professionals declare any suspected side effects through the national reporting system.

#### 4.9 Overdose

Toxic reactions, reflecting overdose of local anaesthetic, can occur in two situations: either immediately, due to relative overdose resulting from accidental intravenous injection, or more delayed, corresponding to true overdose due to the use of an excessive quantity of anaesthetic.

#### Action in case of overdose

As soon as warning signs are observed, ask the patient to hyperventilate, place the patient in the supine position, when necessary. In the case of clonic seizures, oxygenation injection of a benzodiazepine.

Treatment may require intubation with assisted ventilation.

#### 5- PHARMACOLOGICAL **PROPERTIES**

5.1 Pharmacodynamic properties Pharmacotherapeutic class: LOCAL ANAESTHETICS.

#### ATC Code: N01BB58 **Mechanism of action**

Articaine hydrochloride is an amide local anaesthetic, which blocks propagation of the nerve impulse along the nerve fibre at the site of injection.

The addition of adrenaline (diluted at 1/200 000) to the solution of articaine delays the passage of the articaine into the systemic circulation and maintains an active tissue concentration, allowing to obtain a little hemorrhagic operative

ACTEON® info Legal information ACTEON® info 358 Legal information 359

Anaesthesia is obtained within 2 to 3 minutes. The duration of anaesthesia 60 minutes.

It is 2 to 3 times shorter for pulpar anaesthesia.

#### 5.2 Pharmacokinetic properties Distribution

When injected into the oral mucosa, articaine reaches its peak blood concentration about 30 minutes after injection.

#### Elimination

The mean elimination half-life of articaine hydrochloride is about 110 minutes.

Articaine hydrochloride is mainly metabolised in the liver; 5 to 10% of the dose are eliminated under unchanged form in the urine.

#### 5.3 Preclinical safety data

Studies carried out on animals have demonstrated the good tolerance of articaine. Like other amide local anaesthetics, high doses of the active substance can induce toxic reactions on the central nervous system and/or on the cardiovascular system (see section

#### 6- PHARMACEUTICAL DATA 6.1 List of excipients

Sodium chloride, sodium metabisulphite, Date of last renewal: hydrochloride acid, sodium hydroxide, water for injections.

#### 6.2 Incompatibilities

In the absence of compatibility studies, this medicinal product should not be mixed with other medicinal products.

#### 6.3 Shelf life

Before opening: 2 years. After opening: the product must be used immediately.

#### 6.4 Special storage precautions

Store at a temperature not exceeding + 25°C.

Store cartridges in the external packaging, away from light.

#### 6.5 Nature and content of external packing

1.7ml in cartridge (type I colourless glass) with a stopper (bromobutyl) and capsule (aluminium) with joint (bromobutyl). Box of 50.

#### 6.6 Special precautions for disposal and handling

allowing the surgical procedure is about Like for all cartridges, the diaphragm will be disinfected just before use. It will be carefully plugged:

- either with ethyl alcohol at 70%,
- or with pure isopropyl alcohol at 90% for pharmaceutical use.

The cartridges must never be plunged in any solution.

Do not mix the injectable solution with other products in the same syringe. Any opened cartridge of anaesthetic solution must not be re-used.

#### 7- HOLDER OF THE MARKETING **AUTHORIZATION**

PRODUITS DENTAIRES PIERRE ROLLAND

ZI du Phare - 17 avenue Gustave Eiffel 33700 MERIGNAC

#### 8- FRENCH REGISTRATION ID NUMBER

CIP 34009 564 697 1 0: 1.7ml in cartridge (glass) with a stopper (bromobutyl): box of 50.

#### 9- DATE OF FIRST AUTHORIZATION/OF RENEWAL OF THE AUTHORIZATION IN **FRANCE**

Date of first authorization: 24th December 2002

24th December 2012

#### 10- DATE OF TEXT UP-DATING IN **FRANCE**

12th February 2019

#### **CONDITIONS OF PRESCRIPTION** AND DELIVERY IN FRANCE

Medicinal product reserved for professional use according to article R.5121-80 of the French public health

#### XYLOROLLAND™

sans vasocontricteur 1- DENOMINATION OF THE MEDICINAL PRODUCT

XYLOROLLAND SANS VASOCONSTRICTEUR, injectable solution for dental use.

#### 2- QUALITATIVE AND QUANTITATIVE COMPOSITION

Lidocaine hydrochloride 36,00000mg

for one cartridge containing 1.8ml. The sodium metabisulphite content. expressed as sulphur anhydride, is 1.8mg per ampoule.

Excipient with a known effect: sodium metabisulphite

For the complete list of excipients, see section 6.1.

#### 3- PHARMACEUTICAL FORM

Injectable solution for dental use.

#### 4- CLINICAL DATA 4.1 Therapeutic indications

Local or loco-regional anaesthesia in odonto-stomatological practice. This preparation is particularly

used when the administration of a vasoconstrictor is inadvisable

#### 4.2 Dose and mode of administration

Reserved for adult and child over 4 as this type of anaesthesia is unsuitable before this age.

#### <u>Dose</u> Adult

The quantity to be injected will be adapted according to the importance of the intervention

Do not exceed the dose of 300mg of lidocaine hydrochloride per session.

#### Elderly subject

Administer half of the dose indicated for adults.

#### Pediatric population Child (over 4)

The quantity to be injected depends on the child's age, weight and the type of procedure performed.

The maximum dose to predict is 20 to 30mg of lidocaine hydrochloride per session.

Do not exceed 2.2mg of lidocaine hydrochloride per kilogram of body weiaht.

#### Mode of administration

LOCAL OR REGIONAL INTRA-ORAL SUBMUCOSAL INJECTION.

Verify the absence of vascular effraction by repeated aspiration tests, particularly during regional anaesthesia (nerve blocks).

The injection rate must not exceed 1ml

of solution per minute.

#### 4.3 Contraindications

This medicinal product is contraindicated in the case of hypersensitivity to local anaesthetics or to any of the constituents, and in the following situations:

- · Severe disorders of atrioventricular conduction without a pacemaker.
- Epilepsy not controlled by treatment
- · Intermittent acute porphyria.

#### 4.4 Special warnings and precautions for use

#### Special warnings

Anaesthesiophagy risks: all kind of bites (lips, cheeks, mucous, tongue); advise patients to avoid the use of chewing gum or eating food as long as the insensibility persists.

Avoid injection into infected and inflamed areas (decreased efficacy of the local anaesthetic).

Sportsmen will be advised that this medicinal product contains an active substance that can cause a positive reaction on anti-doping control tests.

#### Pediatric population

The use of this product is not recommended in children under the age of 4 years, as this type of anaesthesia is unsuitable before this age.

#### Precautions for use

The use of this product requires imperatively:

- · to conduct a clinical interview to determine the clinical context. concomitant treatments and the patient's history;
- to perform a test injection of 5 to 10% of the dose in case of allergic risk,
- · to perform the injection slowly and strictly outside of the vessels, verifying by repeated aspirations,
- · to maintain verbal contact with the patient.

Increased surveillance is required in subjects treated with anticoagulants (surveillance of the INR).

Doses of lidocaine may need to be decreased in the case of severe hepatic insufficiency, due to the mainly hepatic metabolism of amide local anaesthetics. The dosage must also be decreased in the case of hypoxia, hyperkalaemia or metabolic acidosis.

#### 4.5 Interactions with other drugs or other interactions

Not applicable.

#### 4.6 Fertility, pregnancy and breastfeeding Pregnancy

No reliable animal teratogenesis data are available. In clinical practice, analysis of a large

number of pregnancies exposed to lidocaine did not reveal any particular foetotoxic or malformative effect for lidocaine. However, only epidemiological studies can confirm the absence of risk. Consequently, the use of lidocaine can be prescribed for odonto-stomatology indications during pregnancy, only if necessary.

#### Breastfeeding

Like other local anaesthetics, lidocaine diffuses into breast milk in very small quantities; however, breastfeeding can be continued following the anaesthetic procedure.

#### 4.7 Effects on ability to drive and use machines

XYLOROLLAND SANS

VASOCONSTRICTEUR has a moderate influence on the ability to drive and use machines

#### 4.8 Side effects

Due to the presence of sodium metabisulphite, risk of allergic reactions, as well as anaphylactic reactions and bronchospasms.

Like with all the anaesthetics used in odonto-stomatology, lipothymies can happen.

In the case of overdose or in certain predisposed patients, the following clinical signs may be observed:

- on the central nervous system: nervousness, agitation, yawning, tremor, apprehension, nystagmus, logorrhoea, headache, nausea, ringing in the ears. In the presence of these warning signs, the patient must be asked to hyperventilate, and attentive surveillance is required to prevent possible deterioration with seizures followed by CNS depression.
- · on the respiratory system: tachypnoea, then bradypnoea, possibly leading to apnoea.
- on the cardiovascular system: tachycardia, bradycardia, cardiovascular depression with arterial hypotension, possibly leading to collapse, arrhythmias (premature ventricular complexes, ventricular fibrillation), disorders of conduction (atrioventricular block).

These cardiac manifestations can lead to cardiac arrest.

#### Reporting of suspected side effects

The reporting of suspected side effects after approval of the medicinal product

is important. It allows continuous monitoring of the benefit/risk ratio of the medicinal product. Health professionals declare any suspected side effects through the national reporting system.

#### 4.9 Overdose

Toxic reactions, reflecting overdose of local anaesthetic, can occur in two situations: either immediately, due to relative overdose resulting from accidental intravenous injection, or more delayed, corresponding to true overdose due to the use of an excessive quantity of anaesthetic.

#### Action in case of overdose

As soon as warning signs are observed, ask the patient to hyperventilate, place the patient in the supine position, when necessary. In the case of clonic seizures, oxygenation injection of a benzodiazepine.

Treatment may require intubation with assisted ventilation.

#### 5- PHARMACOLOGICAL **PROPERTIES**

5.1 Pharmacodynamic properties Pharmacotherapeutic class: LOCAL ANAESTHETICS.

ATC Code: N01BB02

#### Mechanism of action

Lidocaine hydrochloride is an aminoamide local anaesthetic, which blocks propagation of the nerve impulse along the nerve fibre at the site of injection. Anaesthesia is obtained within 2 to 3 minutes. The duration of anaesthesia allowing the surgical procedure is about 90 to 120 minutes and 5 to 10 minutes on the pulp.

#### 5.2 Pharmacokinetic properties Distribution

When injected into the oral mucosa, lidocaine reaches a peak blood concentration about 10 to 15 minutes after injection.

#### Elimination

The mean elimination half-life of lidocaine hydrochloride is about 90 minutes. Lidocaine hydrochloride is mainly metabolised in the liver; 5 to 10% of the dose are eliminated under unchanged form in the urine.

#### 5.3 Preclinical safety data

Studies carried out on animals have demonstrated the good tolerance of lidocaine. Like other amide local anaesthetics, high doses of the active substance can induce toxic reactions on the central nervous system and/or on the cardiovascular system (see section 4.8).

Legal information ACTEON® info 360

#### 6- PHARMACEUTICAL DATA

#### 6.1 List of excipients

Sodium chloride, sodium metabisulphite, sodium hydroxide, water for injections.

Inertizing gas: nitrogen

#### 6.2 Incompatibilities

In the absence of compatibility studies, this medicinal product should not be mixed with other medicinal products.

#### 6.3 Shelf life

Before opening: 3 years.

After opening: the product must be used immediately.

#### 6.4 Special storage precautions

Store at a temperature

below +25°C and away from light.

### 6.5 Nature and content of external packing

1.8ml in cartridge (type I colourless glass) with a stopper (bromobutyl) and capsule (aluminium) with joint (bromobutyl). Box of 50.

## 6.6 Special precautions for disposal and handling

Like for all cartridges, the diaphragm will be disinfected just before use. It will be carefully plugged:

- either with ethyl alcohol at 70%,
- or with pure isopropyl alcohol at 90% for pharmaceutical use.

The cartridges must never be plunged in any solution.

Do not mix the injectable solution with other products in the same syringe. Any opened cartridge of anaesthetic solution must not be re-used.

### 7- HOLDER OF THE MARKETING AUTHORIZATION

PRODUITS DENTAIRES PIERRE ROLLAND

ZI du Phare - 17 avenue Gustave Eiffel - 33700 MERIGNAC

### 8- FRENCH REGISTRATION ID NUMBER

CIP 34009 500 219 1 4: 1.8ml in cartridge (glass) with a stopper (bromobutyl); box of 50.

#### 9- DATE OF FIRST AUTHORIZATION/OF RENEWAL OF AUTHORIZATION IN FRANCE

Date of first authorization:

18<sup>th</sup> September 1997 Date of last renewal:

18<sup>th</sup> September 2007

### 10- DATE OF TEXT UP-DATING IN FRANCE

19th February 2019

### CONDITIONS OF PRESCRIPTION AND DELIVERY IN FRANCE

List II

Medicinal product reserved for professional use according to article R.5121-80 of the French public health code.





17 avenue Gustave Eiffel ZI du Phare 33700 MERIGNAC France

Tel: +33 (0) 556 340 607 Fax: +33 (0) 556 349 292 info@acteongroup.com

Follow-us



Non contractual document -

Copyright © 2024 ACTEON®. All rights reserved. No information or part of this document may be reproduced or disclosed in any format without the prior authorisation of ACTEON®.

For professional dental use only.

Read the instructions in the notice carefully before use. All information that is essential to ensure correct use of these devices is included in the user manual or the summary of the product characteristics available on www.acteongroup.com.

Updated on: February 2024